Original Paper

Acoustic Features for Identifying Suicide Risk in Crisis Hotline Callers: Machine Learning Approach

Zhengyuan Su^{1,2,3}, MEd; Huadong Jiang⁴, MSc; Ying Yang^{1,2}, PhD; Xiangqing Hou^{1,2,3}, PhD; Yanli Su⁴, MSc; Li Yang^{1,2}, PhD

¹Laboratory of Suicidal Behavior Research, Tianjin University, Tianjin, China

²Institute of Applied Psychology, Tianjin University, Tianjin, China

³School of Education, Tianjin University, Tianjin, China

⁴Xi'an Mental Health Centre, Xi'an, China

Corresponding Author:

Li Yang, PhD Laboratory of Suicidal Behavior Research Tianjin University 135 Yaguan Road, Jinnan District Tianjin, 300354 China Phone: 86 13752183496 Email: <u>yangli@tju.edu.cn</u>

Abstract

Background: Crisis hotlines serve as a crucial avenue for the early identification of suicide risk, which is of paramount importance for suicide prevention and intervention. However, assessing the risk of callers in the crisis hotline context is constrained by factors such as lack of nonverbal communication cues, anonymity, time limits, and single-occasion intervention. Therefore, it is necessary to develop approaches, including acoustic features, for identifying the suicide risk among hotline callers early and quickly. Given the complicated features of sound, adopting artificial intelligence models to analyze callers' acoustic features is promising.

Objective: In this study, we investigated the feasibility of using acoustic features to predict suicide risk in crisis hotline callers. We also adopted a machine learning approach to analyze the complex acoustic features of hotline callers, with the aim of developing suicide risk prediction models.

Methods: We collected 525 suicide-related calls from the records of a psychological assistance hotline in a province in northwest China. Callers were categorized as low or high risk based on suicidal ideation, suicidal plans, and history of suicide attempts, with risk assessments verified by a team of 18 clinical psychology raters. A total of 164 clearly categorized risk recordings were analyzed, including 102 low-risk and 62 high-risk calls. We extracted 273 audio segments, each exceeding 2 seconds in duration, which were labeled by raters as containing suicide-related expressions for subsequent model training and evaluation. Basic acoustic features (eg, Mel Frequency Cepstral Coefficients, formant frequencies, jitter, shimmer) and high-level statistical function (HSF) features (using OpenSMILE [Open-Source Speech and Music Interpretation by Large-Space Extraction] with the ComParE 2016 configuration) were extracted. Four supervised machine learning algorithms (logistic regression, support vector machine, random forest, and extreme gradient boosting) were trained and evaluated using grouped 5-fold cross-validation and a test set, with performance metrics, including accuracy, F_1 -score, recall, and false negative rate.

Results: The development of machine learning models utilizing HSF acoustic features has been demonstrated to enhance recognition performance compared to models based solely on basic acoustic features. The random forest classifier, developed with HSFs, achieved the best performance in detecting the suicide risk among the models evaluated (accuracy=0.75, F_1 -score=0.70, recall=0.76, false negative rate=0.24).

Conclusions: The results of our study demonstrate the potential of developing artificial intelligence–based early warning systems using acoustic features for identifying the suicide risk among crisis hotline callers. Our work also has implications for employing acoustic features to identify suicide risk in salient voice contexts.

(J Med Internet Res 2025;27:e67772) doi: 10.2196/67772



KEYWORDS

suicide; crisis hotline; acoustic feature; machine learning; acoustics; suicide risk; artificial intelligence; feasibility; prediction models; hotline callers; voice

Introduction

Background

Suicide is a global public health issue. According to the World Health Organization in 2019, approximately 703,000 people died by suicide each year worldwide [1]. Therefore, massive studies have been conducted to identify suicidal risks, which is crucial for preventing and reducing suicide [2-4]. However, most previous works relied on the language content, including clinical interview and assessment using self-report scales, when identifying suicidal risks [5-7]. In this study, we aimed to investigate how to use acoustic features to identify suicide risk in the context of crisis hotlines. In fact, speech has been used for suicide diagnosis since decades [8]. For example, studies utilizing linguistic analysis have shown that when a person is suicidal, their speeches become hollow and toneless [9]. However, such a manual speech analysis approach cannot be applied in large-scale research and clinical environments [10]. Now these acoustic changes can be well captured using acoustic speech features [11]. Moreover, with the development of artificial intelligence technologies such as machine learning, it is possible to analyze highly complex patterns in acoustic features [12]. Using artificial intelligence to automatically analyze features can help us move from a clinical practice model that relies solely on clinician judgment to an evidence-based medicine model based on data measurements [13].

Some studies have used acoustic features as indicators to automatically identify suicidal ideation and to determine suicide risks in populations such as veterans, active duty soldiers, and university students. The audio materials in these studies are mostly derived from laboratory interviews or spontaneous recordings such as audio diaries [14-23]. In the context of collecting such audio materials, acoustic information is less important due to the assistance of nonverbal information and suicide screening scales. However, voice messages become particularly important in special contexts such as in crisis hotline calls [24].

As a suicide prevention method, crisis hotlines play a crucial role in early detection and response to suicide risk [25]. The World Health Organization estimates that there are more than 1000 crisis hotlines worldwide. Crisis lines provide a confidential and stigma-free alternative for individuals who are suicidal and may not seek help from traditional health services, family, or friends, or who have not disclosed their suicidal thoughts to professionals, thereby reaching those who are otherwise unreached for their mental health struggles [26]. However, accurately assessing suicide risk in a crisis hotline is a difficult task. Due to their anonymous, time-limited, and typically single-occasion nature, crisis hotline counselors cannot predict or control the type of calls they receive and are expected to respond as quickly as possible to the risks of callers [26]. Furthermore, individuals identified as high-risk callers in crisis lines are significantly more likely to engage in subsequent

https://www.jmir.org/2025/1/e67772

XSL•FO

suicidal behavior than those identified as low risk. Recognizing the suicide risk of callers is the first critical step to manage the risk for crisis hotline counselors. When the crisis hotline counselor realizes that the caller is at high risk, more urgent intervention strategies are employed to help the caller manage the risk [27]. Simply identifying the presence of suicidal ideation in callers is not sufficient-a more thorough assessment by crisis hotline counselors is required [28]. Unlike risk assessments in the form of face-to-face interviews, crisis hotline counselors are unable to observe nonverbal communication cues [29]. Therefore, crisis hotline counselors rely solely on vocal communication, and they have to be highly attuned to every sound, silence, inflection, and quality of speech, including tone, pitch, and speed [30]. This will undoubtedly add to the burden of the counselors. It would be helpful if acoustic information could be used to assist the counselor in risk assessment and then management. Therefore, approaches or techniques that can identify suicide risk automatically based on the acoustic characteristics of the caller is promising.

Although there have been studies [9,14-16,19,20,22,24] exploring the effectiveness of acoustic features in suicide risk identification, they are understudied in crisis hotlines. Recorded calls to crisis hotlines are characterized by low sampling rates (8 kHz) and poor recording environments. These limitations pose substantial challenges for the acoustic analysis of the data [31,32]. The study by Iyer et al [33] is one of the few studies that have tested the feasibility of acoustic features for suicide risk identification in hotline callers. Their findings suggested that acoustic features have the potential to be considered as biomarkers of suicide risk in callers [33]. However, because they used the uncommon method of independent analysis of speech frames and did not validate the model on an independent test set, the results of their study require further validation.

Objective

This is a retrospective machine learning study. The purpose of this study was to first train a machine learning model by using speech material from a crisis hotline and to test the performance of the model on an independent test set. In doing so, we aim to test which machine learning model is more suitable to be applied for the risk identification of hotline callers. Second, considering the characteristics of the sampling rate and the recording environment of the hotline speech material, this study further investigates whether advanced acoustic features (high-level statistical functions [HSFs]), which have better recognition performance than basic acoustic features, contribute to the recognition performance of the machine learning model [34-36].

Methods

Study Materials and Clinical Assessment

A total of 525 calls were selected from the records of a psychological assistance hotline in a province in northwest China between January 2022 and March 2023. These calls were

identified as involving suicide-related conversations between the counselor and the caller. The callers included both adolescents and adults (aged 12 years and older). The counselor assessed the caller's suicide risk according to the "suicidal thoughts and plans" entry in the risk assessment criteria for Chinese crisis hotlines [28]. Specifically, callers exhibiting suicidal ideation without a suicide plan were categorized as low risk; callers presenting with suicidal ideation accompanied by a suicide plan, and who were in the process of executing or preparing to engage in suicidal behavior within the subsequent 72-hour period, or had a recent history of a suicide attempt within the preceding 2 weeks were designated as high risk.

To verify the accuracy of the initial classifications by the hotline counselor, we recruited another sample of raters to rate the callers' suicide risk in each recording. A total of 18 risk raters with a background in clinical psychology and experience working with crisis hotlines were recruited. They were asked to rate the recordings included in the study, according to the "suicidal thoughts and plans" entry in the risk assessment criteria for Chinese crisis hotlines. Each rater rated 10 randomly selected suicide risk recordings to assess interrater agreement before engaging in assessment. The interrater reliability (κ) of the clinical assessment conducted by a team of 18 raters was 0.771 for a random selection of 10 recordings. This value represents that there is a high degree of rater agreement among the raters [37].

The assessment of each recorded suicide risk call was conducted by 2 independent raters. Callers whose statements were deemed indicative of suicide risk by both raters and who exhibited a similar level of suicide risk, as indicated by their respective assessment ratings, were included in this study. Risk assessors were asked to make notes on the point in time of the dialogue where suicide-related themes (including suicidal ideation, suicide planning, history of suicide attempts, and ongoing suicidal behaviors) occurred in the recording.

Data Exclusion

Risk recordings were excluded if they did not adhere to the established assessment process. This included instances where the caller's suicide plan, preparation, or other relevant factors were not adequately assessed after the disclosure of suicidal ideation. Additionally, recordings where the caller's expression was unclear or insufficient for risk assessment were excluded. The final screening resulted in 164 recordings where the caller's expression was sufficiently clear to indicate their level of risk. Of these, 102 calls were assessed as low risk and 62 as high risk. The authors extracted segments of suicide-related expressions at specific time points where raters identified the occurrence of suicide-related conversations. All audio clips of suicide-related expressions with a duration of 2 seconds or more were manually intercepted [38,39]. We obtained a total of 273 clips (132 clips for high risk and 141 clips for low risk). The high risk and low risk segments were used in subsequent model training and evaluation [33].

Preprocessing of Call Recordings

All call recordings were originally saved in MP3 (MPEG-1 audio layer 3) format with a sampling rate of 8 kHz, a bit depth

```
https://www.jmir.org/2025/1/e67772
```

of 32 bits, and in dual channel. The suicide-related clips labelled by the risk assessors were checked and relistened to by the first author, and complete sentences of suicide-related expressions were intercepted as audio-recorded material. We also removed the crisis hotline counselor's voice channel and only kept the caller's voice. After removing the nonspeech fragments from the first and end points of the clip by using voice activity detection, we converted the audio files to WAV (waveform audio file) format.

Feature Extraction

Basic Acoustic Feature Extraction

Spectrum features, quality features, and rhythm features were extracted for each segmented utterance and averaged over the entire time interval [24,40]. The spectral characteristics of the audio signal were captured through a 39-dimensional Mel Frequency Cepstral Coefficients (MFCCs) representation [41,42]. The quality attributes of the signal are represented by the center frequency and bandwidth of the first 3 formants, in addition to jitter and shimmer measurements [20,43]. Rhythmic aspects of the speech are quantified through metrics such as the duration of effective speech segments, fundamental frequency (pitch), short-time energy, and sound pressure level [16].

Advanced Feature Extraction

Open-Source Speech and Music Interpretation by Large-Space Extraction

OpenSMILE (Open-Source Speech and Music Interpretation by Large-Space Extraction), an open-source tool and a robust platform for the extraction of acoustic features, can take the original waveform signal of a sound signal in a time series as input and output the names and values of the corresponding acoustic features [44]. We employed the ComParE 2016 configuration profile to extract the 6373-dimensional features of this feature set. The ComParE 2016 feature set incorporates more combinations of low-level descriptors and functionals than the basic acoustic feature set [45]. This large feature set provides a quantification of voice characteristics that is more comprehensive than ever before, and it has demonstrated effectiveness in the fields of emotion and personality trait recognition [39,46].

Mutual Information

To avoid overfitting the training model and to compare it with models constructed from basic acoustic features, this study uses the mutual information method to reduce the number of feature dimensions of the advanced feature set to be consistent with the basic acoustic feature set. The mutual information method computes the degree of mutual information, which indicates the dependency between features and discrete binary labels. The higher the mutual information degree, the stronger the dependency between the feature and the label, and therefore, the more useful it is for model recognition [47]. Mutual information has been employed for dimensionality reduction within high-dimensional feature spaces relevant to suicide acoustic studies [36]. Extraction was performed using Python (version 3.6), and the following packages were used to extract the acoustic features: *librosa* (version 0.7.2), *NumPy* (version

XSL•FO

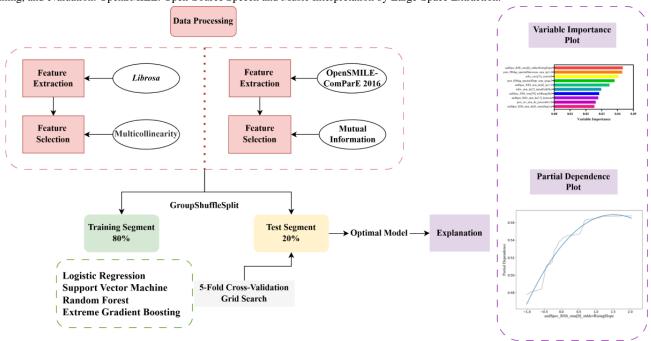
1.19.5), and *pandas* (version 1.1.5). Normalization or filtering was not performed during the preprocessing stage.

Machine Learning Methods

In mental health research, traditional machine learning methods are frequently favored due to their interpretability and suitability for smaller datasets [48]. For the problem of risk identification in the field of suicide, supervised machine learning methods are usually the most applicable [12]. In consideration of the scale of the dataset employed in this study and the research questions posed, we utilized supervised machine learning as the modality of data analysis. We employed 4 supervised machine learning algorithms: logistic regression, support vector machine, random forest, and extreme gradient boosting [36].

The entire machine learning analysis process is shown in Figure 1. The data were divided into training and test sets using the GroupShuffleSplit method, with an 80:20 ratio. This prevents the information leakage of the same incoming call by dividing multiple segments of the same call into training and test sets at the same time. In the training set, we employed a grouped 5-fold cross-validation approach with a grid search strategy to optimize the model parameters [49]. The optimal combination of parameters was selected based on the training set, and its performance was subsequently evaluated using the test set.

Figure 1. Flowchart of the machine learning analysis process for suicide risk assessment in crisis hotline callers, including data preprocessing, model training, and evaluation. OpenSMILE: Open-Source Speech and Music Interpretation by Large-Space Extraction.



We used accuracy to evaluate the overall recognition performance of the model and F_1 -score, recall, and false negative rate (FNR) to evaluate the model's detection performance for high-risk callers. Higher values for accuracy, F_1 -score, and recall metrics imply a superior performance of the model in accurately identifying instances of suicide risk. Reduced values of FNR indicate a diminished likelihood of misclassifying high-risk individuals as low risk within the caller population. True positive (TP) is the number of samples that were correctly classified as belonging to the high-risk class. False positive (FP) refers to the number of samples that were incorrectly classified as high risk. False negative (FN) is the number of high-risk samples that were misclassified as low risk. True negative (TN) is the number of samples that were correctly classified as low risk [50]. The evaluation metrics are defined as follows:

 $\begin{aligned} &\text{Accuracy} = (\text{TP} + \text{TN}) / (\text{TP} + \text{FP} + \text{TN} + \text{FN}) \\ &F_1\text{-score} = 2\text{TP} / (2\text{TP} + \text{FP} + \text{FN}) \\ &\text{Recall} = \text{TP} / (\text{TP} + \text{FN}) \\ &\text{FNR} = \text{FN} / (\text{TP} + \text{FN}) \end{aligned}$

Ethics Approval

This study has been approved by the institutional review board of Tianjin University (2024-453). The researchers confirm that all stages of this study were conducted in accordance with the ethical standards set forth by the Helsinki Declaration, as revised in 1989. Prior to being connected with a hotline operator, callers were informed via an automated message that their calls would be recorded and that any data obtained from these calls would be treated in accordance with the tenets of confidentiality and analyzed in an anonymized manner. All data have been anonymized, and any private information related to the caller has been removed.

Results

Descriptive Statistics for Suicide-Related Expressions

The gender and age of the callers of the 273 suicide-related statements are shown in Table 1. We first conducted chi-square tests to examine whether the gender and age range ratios differed in high and low suicide risk conditions.

Table 1. Demographic characteristics (sex and age) of the callers with suicide-related expression segments included in this study (N=273).

Characteristic	High risk of suicide, n (%)	Low risk of suicide, n (%) 141 (51.6)	
Number of segments	132 (48.4)		
Sex			
Male	62 (47)	48 (34)	
Female	70 (53)	93 (66)	
Age (years)			
12-18	57 (43.2)	36 (25.5)	
19-34	58 (43.9)	74 (52.5)	
35+	6 (4.5)	20 (14.2)	
Unspecified	11 (8.3)	11 (7.8)	

A significant association was observed between gender and risk category (χ^2_1 =6.1; P=.01). The low-risk group showed higher female representation, while the high-risk group had a balanced gender ratio. With regard to age, the age distribution differed significantly between risk groups (χ^2_3 =18.2; P<.001). The proportion of callers aged 12-18 years within the high suicide risk caller segment was higher than that within the low suicide risk segment (χ^2_1 =9.5; *P*=.002). Additionally, the proportion of callers older than 35 years within the high suicide risk caller segment was lower than that within the low suicide risk segment $(\chi^2_1=7.4; P=.007)$. There were no significant differences in other age ranges. An independent sample 2-tailed t test was conducted to compare the duration of suicide-related utterances in high-risk and low-risk calls. There was no significant difference in the duration for high-risk (mean 6.470, SD 5.365) and low-risk (mean 6.262, SD 4.378) conditions (t_{271} =-0.351; *P*=.73).

Suicide Risk Recognition With Basic Acoustic Features

Feature Selection

We extracted spectrum features, quality features, and rhythm features totaling 53 dimensions and performed multicollinearity diagnosis on these features. Fifty-dimensional basic acoustic features were included in this study after excluding 3 dimensions with a variance inflation factor greater than 10 (sound pressure level, MFCC1, and MFCC2). Multimedia Appendix 1 and Multimedia Appendix 2 present the feature information that survives multicollinearity diagnostics.

Machine Learning Models for Basic Acoustic Features

The results of the recognition models trained with basic acoustic features are presented in Figure 2 and Table 2. Support vector machine demonstrated the most optimal performance in the model that was trained using the basic acoustic feature set, with an accuracy of 0.49. The model achieved an F_1 -score of 0.47, recall of 0.62, and FNR of 0.38. The model demonstrated a 49% accuracy rate in identifying high/low risk, which is not significantly superior to the accuracy expected by chance. Therefore, machine learning models incorporating advanced acoustic features are required, which will be described in the next section.

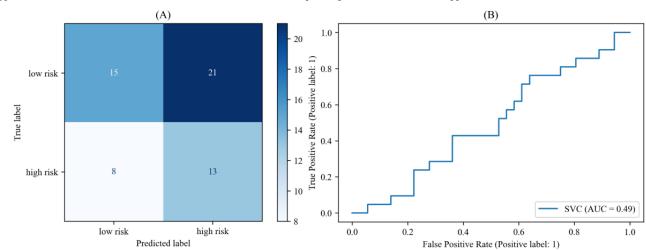


Figure 2. (A) Confusion matrix and (B) receiver operating characteristic curves for a basic acoustic feature caller risk classification model based on support vector machines. AUC: area under the curve; ROC: receiver operating characteristic; SVC: support vector classification.



Table 2. Performance comparison of the 4 machine learning models using basic acoustic features for suicide risk classification in crisis hotline callers.

Machine learning model (testing sets)	Accuracy	F_1 -score	Recall	False negative rate
Logistic regression	0.44	0.36	0.43	0.57
Random forest	0.44	0.37	0.48	0.52
Support vector machine	0.49	0.47	0.62	0.38
Extreme gradient boosting	0.38	0.31	0.38	0.62

Suicide Risk Recognition With Advanced Acoustic Features

Machine Learning Models for Advanced Acoustic Features

The results of the recognition models trained with advanced

acoustic features are presented in Figure 3 and Table 3. Random forest demonstrated the most optimal performance in the model

that was trained using the advanced acoustic feature set, with

an accuracy of 0.75. The model achieved an F_1 -score of 0.70,

recall of 0.76, and FNR of 0.24. The model trained with

advanced acoustic features showed higher recognition

performance than that trained with basic acoustic features.

Feature Selection

In this study, 50 advanced acoustic features with the highest mutual information were selected in alignment with the number of basic acoustic features from a set of 6373-dimensional features. A multicollinearity test was performed on the 50-dimensional features after dimensionality reduction, and it was found that none of them had multicollinearity. The details of the 50 advanced acoustic features are presented in Multimedia Appendix 3.

Appendix 3. Figure 3. (A) Confusion matrix and (B) receiver operating characteristic curves for random forest–based high-level statistical function acoustic features

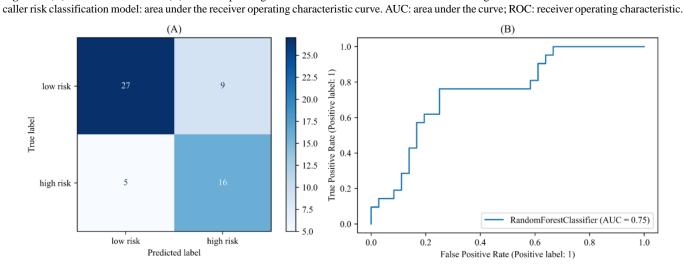


Table 3. Performance evaluation of the 4 machine learning models utilizing advanced acoustic features for suicide risk prediction in crisis hotline callers.

Machine learning model (testing sets)	Accuracy	F ₁ -score	Recall	False negative rate
Logistic regression	0.61	0.24	0.48	0.52
Random forest	0.75	0.70	0.76	0.24
Support vector machine	0.58	0.18	0.43	0.57
Extreme gradient boosting	0.63	0.55	0.62	0.38

Considering that random forest achieved the best suicide risk identification performance by using the downgraded HSF feature, we chose to explore the relationship between the acoustic features and the degree of suicide risk in it by using variable importance plot versus partial dependence plot (PDP). The importance of the features in the classification model is illustrated in Multimedia Appendix 4. The top 3 most important features of the classification model were audSpec_Rfilt_sma $[0]_stddevRisingSlope (SRRS),$

mfcc_sma [13]_centroid (MFSC). SRRS is the standard deviation of the rising slope of the first element in the simple moving average (SMA) of the audio spectrum after being filtered. PMSS is the spectral skewness, calculated using SMA of the magnitude of the Fast Fourier Transform of the Pulse Code Modulation signal, with IQR spanning from the first to the third quartiles. MFSC is the centroid of the 13th coefficient in the MFCC feature set, smoothed with SMA. The PDPs of

pcm_fftMag_spectralSkewness_sma_iqr1-3

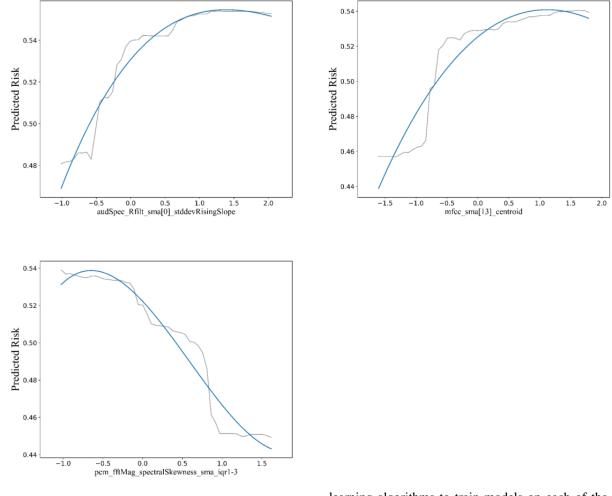
RenderX

(PMSS),

and

the most important variables in the classification model illustrate the relationship between the probability of being classified as high-suicide risk (y-axis) and the acoustic features (x-axis). Figure 4 illustrates the nonlinear relationship between the 3 most significant acoustic features in the random forest model and the probability of being classified as high risk, along with the corresponding feature. The PDPs for the 2 variables SRRS and MFSC exhibit a similar trend, whereby the probability of being categorized as high risk increases in tandem with the value of the variable. The highest probability of being categorized as high risk is observed when the value of the variable reaches a value between 1 and 1.5, followed by a slight decline. In contrast, the PMSS feature exhibits a divergent trend, with the probability of being classified as a high-risk caller demonstrating a slight increase and reaching a maximum as the variable value increases within the interval between -1 and -0.5. The probability of being categorized as a high-risk caller tends to decrease in intervals where the value of the variable is greater than -0.5 and less than 1.5.

Figure 4. Partial dependence plots of the top 3 most important variables in the random forest model for suicide risk assessment using high-level statistical function features.



Discussion

Main Findings

This study tests the feasibility of using acoustic features to identify the suicide risk of crisis hotline callers. In doing so, we collected suicide-related calls to a crisis hotline and analyzed the acoustic features of high-risk versus low-risk suicidal calls. We extracted different sets of acoustic features by using 2 methods. First, the Python-based *librosa* library was used as in existing studies [24] and the basic acoustic features were extracted and averaged over the whole time interval. The second method that we used was OpenSMILE, an audio feature extraction tool, to extract 6373-dimensional HSFs for hotline speech segments and to perform dimensionality reduction by using the mutual information method. We used 4 machine

```
https://www.jmir.org/2025/1/e67772
```

RenderX

learning algorithms to train models on each of the 2 feature subsets and to compare performance between algorithmic models. In the subset of basic acoustic features, the 4 machine learning models performed poorly, with the best performing support vector machine achieving only 49% recognition accuracy. In the HSF feature subset, all 4 machine learning algorithms had better accuracy. The classification performance of the random forest model was much better than all the other 3 algorithms, reaching 75% accuracy, that is, random forest model using a subset of HSF features is likely to be a feasible approach to identify the suicide risk of hotline callers. We found that voice characteristics, especially the HSF features, have the potential to serve as an objective indicator for identifying callers' suicide risk in a crisis helpline. We also agree with Draper et al [51] that constructing such a classification model for acoustic information is not designed to replace the counselor's

judgement, but it may assist the counselor in assessing short-term warning signs for suicide.

Strengths

We obtained and analyzed authentic caller audio clips from a crisis hotline, which offers a high degree of ecological validity. Given the dearth of research on speech material in the context of crisis hotlines [33], this study makes a valuable contribution to the automated quantitative analysis of voices in this context. The majority of previous studies utilized automatic speech analysis of acoustic features for the detection of suicidal ideation [15,22,52-55]. However, in the context of crisis hotline services, the mere identification of the presence or absence of suicidal ideation expressions in callers is often insufficient. This study identifies and classifies low-risk and high-risk callers to the crisis hotline, going beyond relying solely on language in recognizing suicide risk.

Additionally, rigorous exclusion criteria were employed to exclude all callers with ambiguous suicide risk levels. Two trained raters independently reassessed each caller's recordings to obtain more accurate clinical assessment labels. As the clinical assessment was based on suicide-related expressions, only speech segments of suicide-related expressions were included in this study. High quality data, with redundancy and irrelevant speech segments removed and accurately annotated, help improve the classifier's recognition performance [56]. This allowed for a more detailed examination of how well machine learning models constructed solely on acoustic features match with accurate clinical assessments.

In this study, we employed an approach that can directly extract acoustic features from speech segments, differing from Iyer et al's [33] frame-based analysis of speech. The method we used is conducive to the prevention of the loss of feature information that might otherwise result from the exclusion of silent frames. Additionally, building on the foundational research by Iyer et al [33], we conducted validation on a test set that is independent of the training set, corroborating that acoustic features can indeed serve as markers for identifying the risk of suicide in hotline callers.

The machine learning model we trained using the basic set of acoustic features extracted from previous research in laboratory interview scenarios did not show good performance on the test set. This may be due to the quality of the recording material. The sampling rate for call recordings is 8 kHz, whereas the sampling rate of microphone equipment for interview recordings is usually several times higher [24]. Therefore, we analyzed the advanced acoustic features of hotline callers. In alignment with the findings of previous studies and the hypotheses proposed, the more comprehensive advanced statistical function features demonstrated superior performance in the risk classification of crisis hotline callers. This may assist in circumventing the constraints imposed by the low sampling rate of hotline audio recordings [34,35,39]. Furthermore, the random forest model trained on the subset of HSF features demonstrated the highest recognition performance. This is also consistent with that reported in previous studies, where tree-based models have been found to perform better than other machine learning models in suicide voice-related databases [15].

```
https://www.jmir.org/2025/1/e67772
```

We also conducted further model interpretation, highlighting the top 10 features that significantly influenced the model's classification accuracy. PDPs were then used to present the relationship between the 3 most important dimensions and model categorization. The 3 most important variables in the random forest model trained with advanced acoustic features were SRRS, MFSC, and PMSS. Among them, SRRS and MFSC are 2 typical features of the RASTA (Reliable And Smooth Template Algorithm) style-filtered auditory spectra and MFCC, respectively, which are the most relevant acoustic features of the valence dimension [57], evaluating the pleasure level of the emotion [58]. In our study, this meant that although both low-risk and high-risk callers made suicide-related statements, there were some differences in their emotions. PMSS was associated with increased vocal effort, hyperfunction of the neck muscles, and potential laryngeal compression [59,60]. Such an increase in vocal effort also means that low-risk and high-risk callers have different stress levels [61].

Given the aforementioned strengths, our work has implications for developing a theory or framework to identify the suicide risk of crisis line callers. On the one hand, the advanced features highly related with suicide risk shed light on the developing framework to identify suicidal callers in crisis hotlines. As predicted, callers with suicidal risk could be recognized quickly according to their voice features. On the other hand, we found that the approach of the random forest model based on HSF features is the optimal. Follow-up work can use such models to analyze the HSF features to replicate and extend our work. What's important, approaches may also be developed to automatically identify suicidal callers according to their voice, which will be helpful and valuable for timely prevention and intervention through crisis hotlines. Such an automatic procedure can also help compensate for the manual limitations of crisis hotlines.

Limitations and Future Directions

Our work also has limitations. First, we did not control for characteristics that could potentially diminish the classification performance of the machine learning model [62,63]. Our study includes all low-risk and high-risk callers because the sample sizes for subgroups based on demographic features such as age and gender were insufficient for independent analysis. As the acoustic features vary across different age and gender groups, our findings may be limited by not controlling for such demographic variables, which is awaiting further explorations in future work. Second, we only utilized machine learning as the data analysis method, being constrained by the limited sample size of the study. Studies have applied deep learning methods to identify depressed patients, achieving high accuracy in model performance [64]. Future research can utilize deep learning to explore more complex relationships between acoustic features and suicide risk within larger datasets. Third, the content of the recordings was not considered in this study. The narrative content of crisis hotline communications is critical, as it is the primary reference for assessing the caller's risk assessment. It has been demonstrated that the fusion of acoustic and textual features through multimodal techniques enhances the accuracy of recognition [15]. It is expected that, in the future, means of combining chat text with acoustic information will help to

develop more refined models of risk assessment for hotline callers [65]. Fourth, in light of the relatively low base rate of suicide, the overall positive predictive value for the identification of high-risk callers is low [28]. This implies that crisis hotline counselors must remain vigilant to the potential for misclassification, that is, high-risk callers may be inaccurately assessed as low risk, while low-risk callers might be mistakenly evaluated as high risk. Consequently, the acoustic-based risk assessment should not be used in isolation but rather as a complementary tool to other risk assessment methods employed by counselors.

Conclusion

This study suggests that voice characteristics are promising objective indicators for detecting suicide risk among crisis helpline callers. We demonstrated that HSF features can be employed to identify suicide risk in crisis helpline callers, especially based on the random forest model (a typical machine learning model). Although further external validation and methodological optimization are needed to validate and extend the findings of this study, our work holds promise for real-time assessment of high-risk callers by using acoustic features.

Acknowledgments

The authors would like to extend their sincere gratitude to the counselor team at Xi'an Mental Health Center and the team at the Shaanxi Provincial Psychological Assistance Hotline for their support in this research. Additionally, the authors would like to thank Jihe Yang, Jiani Wu, Ruixue Nie, Mingchen Wan, Qing Wang, and Yan Dou for their hard work in data organization. Lastly, a heartfelt thanks goes out to all the participants who took part in this study.

Data Availability

Data cannot be publicly provided because of privacy concerns. Oral informed consent obtained from the study participants does not permit public sharing of the data. The principal investigator of this project (ZS) and the corresponding author (LY) have full access to the data and are responsible for its integrity. Further inquiries, including the study protocol, should be directed to these authors.

Conflicts of Interest

None declared.

Multimedia Appendix 1

Fifty basic acoustic feature dimensions included in this study. [DOCX File , 18 KB-Multimedia Appendix 1]

Multimedia Appendix 2

Ten-dimensional acoustic features with the highest variance inflation factor identified from the 50-dimensional basic acoustic feature set for suicide risk assessment. MFCC: Mel Frequency Cepstral Coefficient; VIF: variance inflation factor. [PNG File , 42 KB-Multimedia Appendix 2]

Multimedia Appendix 3

Fifty high-level statistical function features included in this study. [DOCX File , 22 KB-Multimedia Appendix 3]

Multimedia Appendix 4

Top 10 most important acoustic feature dimensions in random forest models for suicide risk prediction by using high-level statistical function features.

[PNG File , 206 KB-Multimedia Appendix 4]

References

- 1. Suicide in the world: global health estimates. World Health Organization. 2019. URL: <u>https://apps.who.int/iris/handle/</u> 10665/326948 [accessed 2023-12-01]
- Fernandes A, Dutta R, Velupillai S, Sanyal J, Stewart R, Chandran D. Identifying suicide ideation and suicidal attempts in a psychiatric clinical research database using natural language processing. Sci Rep. May 09, 2018;8(1):7426. [FREE Full text] [doi: 10.1038/s41598-018-25773-2] [Medline: 29743531]
- 3. Passos I, Mwangi B, Cao B, Hamilton J, Wu M, Zhang X, et al. Identifying a clinical signature of suicidality among patients with mood disorders: A pilot study using a machine learning approach. J Affect Disord. Mar 15, 2016;193:109-116. [FREE Full text] [doi: 10.1016/j.jad.2015.12.066] [Medline: 26773901]

- 4. Xu Y, Wang C, Shi M. Identifying Chinese adolescents with a high suicide attempt risk. Psychiatry Res. Nov 2018;269:474-480. [doi: 10.1016/j.psychres.2018.08.085] [Medline: 30195741]
- 5. Biddle L, Cooper J, Owen-Smith A, Klineberg E, Bennewith O, Hawton K, et al. Qualitative interviewing with vulnerable populations: individuals' experiences of participating in suicide and self-harm based research. J Affect Disord. Mar 05, 2013;145(3):356-362. [doi: 10.1016/j.jad.2012.08.024] [Medline: 23021191]
- 6. Lv M, Li A, Liu T, Zhu T. Creating a Chinese suicide dictionary for identifying suicide risk on social media. PeerJ. 2015;3:e1455. [FREE Full text] [doi: 10.7717/peerj.1455] [Medline: 26713232]
- Posner K, Brown G, Stanley B, Brent D, Yershova K, Oquendo M, et al. The Columbia-Suicide Severity Rating Scale: initial validity and internal consistency findings from three multisite studies with adolescents and adults. Am J Psychiatry. Dec 2011;168(12):1266-1277. [FREE Full text] [doi: 10.1176/appi.ajp.2011.10111704] [Medline: 22193671]
- 8. Hall J, Harrigan J, Rosenthal R. Nonverbal behavior in clinician—patient interaction. Applied and Preventive Psychology. Dec 1995;4(1):21-37. [FREE Full text] [doi: 10.1016/s0962-1849(05)80049-6]
- 9. Silverman SE, Silverman MK. Methods and apparatus for evaluating near-term suicidal risk using vocal parameters. US Patent US7062443. 2006. URL: <u>https://patents.google.com/patent/US7062443B2/en</u> [accessed 2006-06-13]
- Corcoran C, Mittal V, Bearden C, E Gur R, Hitczenko K, Bilgrami Z, et al. Language as a biomarker for psychosis: A natural language processing approach. Schizophr Res. Dec 2020;226:158-166. [FREE Full text] [doi: 10.1016/j.schres.2020.04.032] [Medline: 32499162]
- 11. Homan S, Gabi M, Klee N, Bachmann S, Moser A, Duri' M, et al. Linguistic features of suicidal thoughts and behaviors: A systematic review. Clinical Psychology Review. Jul 2022;95:102161. [FREE Full text] [doi: 10.1016/j.cpr.2022.102161]
- 12. Linthicum K, Schafer K, Ribeiro J. Machine learning in suicide science: Applications and ethics. Behav Sci Law. May 2019;37(3):214-222. [doi: 10.1002/bsl.2392] [Medline: 30609102]
- 13. Insel T. Digital phenotyping: technology for a new science of behavior. JAMA. Oct 03, 2017;318(13):1215-1216. [doi: 10.1001/jama.2017.11295] [Medline: 28973224]
- 14. Akkaralaertsest T, Yingthawornsuk T. Comparative analysis of vocal characteristics in speakers with depression and high-risk suicide. IJCTE. Dec 2015;7(6):448-452. [FREE Full text] [doi: 10.7763/ijcte.2015.v7.1001]
- Belouali A, Gupta S, Sourirajan V, Yu J, Allen N, Alaoui A, et al. Acoustic and language analysis of speech for suicidal ideation among US veterans. BioData Min. Feb 02, 2021;14(1):11. [FREE Full text] [doi: 10.1186/s13040-021-00245-y] [Medline: 33531048]
- Bryan C, Baucom B, Crenshaw A, Imel Z, Atkins D, Clemans T, et al. Associations of patient-rated emotional bond and vocally encoded emotional arousal among clinicians and acutely suicidal military personnel. J Consult Clin Psychol. Apr 2018;86(4):372-383. [doi: <u>10.1037/ccp0000295</u>] [Medline: <u>29648857</u>]
- Gideon J, Schatten H, Mcinnis M, Provost E. Emotion recognition from natural phone conversations in individuals with and without recent suicidal ideation. 2019. Presented at: Conf Int Speech Commun Assoc; September 15; Graz, Austria. [doi: <u>10.21437/interspeech.2019-1830</u>]
- Hashim N, Wilkes M, Salomon R, Meggs J, France D. Evaluation of voice acoustics as predictors of clinical depression scores. J Voice. Mar 2017;31(2):256.e1-256.e6. [doi: <u>10.1016/j.jvoice.2016.06.006</u>] [Medline: <u>27473933</u>]
- Keskinpala HK, Yingthawornsuk T, Wilkes M, Shiavi RG, Salomon RM. Screening for high risk suicidal states using mel-cepstral coefficients and energy in frequency bands. 2007. Presented at: 15th European Signal Processing Conference; September 3-7:2229-2233; Poznan, Poland. URL: <u>https://www.scopus.com/inward/record.uri?eid=2-s2.</u> 0-84863746063&partnerID=40&md5=4a161da5de62e10bd9358cddc3e45bc6
- 20. Ozdas A, Shiavi RG, Wilkes DM, Silverman MK, Silverman SE. Analysis of vocal tract characteristics for near-term suicidal risk assessment. Methods Inf Med. 2004;43(1):36-38. [Medline: <u>15026833</u>]
- 21. Pestian J, Sorter M, Connolly B, Bretonnel Cohen K, McCullumsmith C, Gee J, et al. A machine learning approach to identifying the thought markers of suicidal subjects: a prospective multicenter trial. Suicide Life Threat Behav. Feb 2017;47(1):112-121. [doi: 10.1111/sltb.12312] [Medline: 27813129]
- 22. Figueroa Saavedra C, Otzen Hernández T, Alarcón Godoy C, Ríos Pérez A, Frugone Salinas D, Lagos Hernández R. Association between suicidal ideation and acoustic parameters of university students' voice and speech: a pilot study. Logoped Phoniatr Vocol. Jul 2021;46(2):55-62. [doi: 10.1080/14015439.2020.1733075] [Medline: 32138570]
- 23. Zhang L, Duvvuri R, Chandra K, Nguyen T, Ghomi R. Automated voice biomarkers for depression symptoms using an online cross-sectional data collection initiative. Depress Anxiety. Jul 2020;37(7):657-669. [doi: 10.1002/da.23020] [Medline: 32383335]
- Min S, Shin D, Rhee S, Park C, Yang J, Song Y, et al. Acoustic analysis of speech for screening for suicide risk: Machine learning classifiers for between- and within-person evaluation of suicidality. J Med Internet Res. Mar 23, 2023;25:e45456. [FREE Full text] [doi: 10.2196/45456] [Medline: 36951913]
- Brülhart M, Klotzbücher V, Lalive R, Reich S. Mental health concerns during the COVID-19 pandemic as revealed by helpline calls. Nature. Dec 2021;600(7887):121-126. [FREE Full text] [doi: 10.1038/s41586-021-04099-6] [Medline: 34789873]
- 26. World Health Organization. Preventing suicide: a resource for establishing a crisis line. URL: <u>https://www.who.int/</u> publications/i/item/WHO_MSD_MER_18.4 [accessed 2018-09-02]

- 27. Gould M, Lake A, Munfakh J, Galfalvy H, Kleinman M, Williams C, et al. Helping callers to the national suicide prevention lifeline who are at imminent risk of suicide: evaluation of caller risk profiles and interventions implemented. Suicide Life Threat Behav. Apr 2016;46(2):172-190. [doi: 10.1111/sltb.12182] [Medline: 26242234]
- Tong Y, Yin Y, Conner K, Zhao L, Wang Y, Wang X, et al. Predictive value of suicidal risk assessment using data from China's largest suicide prevention hotline. J Affect Disord. May 15, 2023;329:141-148. [doi: <u>10.1016/j.jad.2023.02.095</u>] [Medline: <u>36842651</u>]
- 29. Hines M. Using the telephone in family therapy. J Marital Fam Ther. 1994;20:175. [FREE Full text] [doi: 10.1111/j.1752-0606.1994.tb01025.x]
- 30. Coman G, Burrows G, Evans B. Telephone counselling in Australia: Applications and considerations for use. Br J Guid Couns?258. 2001;29:A. [FREE Full text] [doi: 10.1080/03069880124904]
- 31. Gupta A, Shillingford B, Assael Y, Walters T. Speech bandwidth extension with Wavenet. 2019. Presented at: 2019 IEEE Workshop on Applications of Signal Processing to Audio and Acoustics (WASPAA); October 20-23:205-208; New Paltz, NY, USA. [doi: 10.1109/waspaa.2019.8937169]
- 32. Tan K, Tang S, Ong P, Sy H. The effects of noise on speech intelligibility in telephone communication. Canadian Acoustics. 1984. URL: <u>https://citeseerx.ist.psu.edu/</u>

document?repid=rep1&type=pdf&doi=8179e5b5e44359cb77edf046128b90e3b12ce323 [accessed 1984-07-01]

- Iyer R, Nedeljkovic M, Meyer D. Using voice biomarkers to classify suicide risk in adult telehealth callers: Retrospective observational study. JMIR Ment Health. Aug 15, 2022;9(8):e39807. [FREE Full text] [doi: 10.2196/39807] [Medline: 35969444]
- 34. Atmaja BT, Akagi M. On the differences between song and speech emotion recognition: Effect of feature sets, feature types, and classifiers. 2020. Presented at: 2020 IEEE Region 10 Conference (TENCON); November 16-19:968-972; Osaka, Japan. [doi: 10.1109/tencon50793.2020.9293852]
- Chunjun Zheng, Ning Jia, Wei Sun. The extraction method of emotional feature based on children's spoken speech. 2019. Presented at: 2019 11th International Conference on Intelligent Human-Machine Systems and Cybernetics (IHMSC); August 24-25:165-168; Hangzhou, China. [doi: 10.1109/ihmsc.2019.00046]
- 36. Pillai A, Nepal SK, Wang W, Nemesure M, Heinz M, Price G, et al. Investigating generalizability of speech-based suicidal ideation detection using mobile phones. Proc. ACM Interact. Mob. Wearable Ubiquitous Technol. Jan 12, 2024;7(4):1-38. [FREE Full text] [doi: 10.1145/3631452]
- 37. Fleiss J. Measuring nominal scale agreement among many raters. Psychological Bulletin. 1971;76(5):378-382. [FREE Full text] [doi: 10.1037/h0031619]
- Atal BS. Effectiveness of linear prediction characteristics of the speech wave for automatic speaker identification and verification. J Acoust Soc Am. Jun 1974;55(6):1304-1322. [doi: <u>10.1121/1.1914702</u>] [Medline: <u>4846727</u>]
- Luo Q, Di Y, Zhu T. Predictive modeling of neuroticism in depressed and non-depressed cohorts using voice features. J Affect Disord. May 01, 2024;352:395-402. [doi: <u>10.1016/j.jad.2024.02.021</u>] [Medline: <u>38342318</u>]
- Shin D, Cho W, Park C, Rhee S, Kim M, Lee H, et al. Detection of of minor and major depression through voice as a biomarker using machine learning. J Clin Med. Jul 08, 2021;10(14):3046. [FREE Full text] [doi: 10.3390/jcm10143046] [Medline: 34300212]
- 41. Cummins N, Scherer S, Krajewski J, Schnieder S, Epps J, Quatieri T. A review of depression and suicide risk assessment using speech analysis. Speech Communication. Jul 2015;71:10-49. [FREE Full text] [doi: 10.1016/j.specom.2015.03.004]
- 42. Yingthawornsuk T, Keskinpala K, Wilkes D, Shiavi R, Salomon R. Direct acoustic feature using iterative EM algorithm and spectral energy for classifying suicidal speech. 2007. Presented at: Interspeech 2007, 8th Annual Conference of the International Speech Communication Association; August 27-31:1-4; Antwerp, Belgium. [doi: 10.21437/interspeech.2007-144]
- 43. France D, Shiavi R, Silverman S, Silverman M, Wilkes M. Acoustical properties of speech as indicators of depression and suicidal risk. IEEE Trans Biomed Eng. Jul 2000;47(7):829-837. [doi: 10.1109/10.846676] [Medline: 10916253]
- 44. Eyben F, Wöllmer M, Schuller B. Opensmile: the munich versatilefast open-source audio feature extractor. 2010. Presented at: Proceedings of the 9th ACM International Conference on Multimedia, MM 2010; October 25-29:1459-1462; Firenze, Italy. [doi: 10.1145/1873951.1874246]
- 45. Schuller B, Steidl S, Batliner A, Hirschberg J, Burgoon J, Baird A, et al. The INTERSPEECH 2016 Computational Paralinguistics Challenge: Deception, Sincerity & Native Language. 2016. Presented at: Interspeech 2016; September 8-12; San Francisco, USA. [doi: 10.21437/interspeech.2016-129]
- Deb S, Dandapat S, Krajewski J. Analysis and classification of cold speech using variational mode decomposition. IEEE Trans. Affective Comput. Apr 1, 2020;11(2):296-307. [FREE Full text] [doi: 10.1109/taffc.2017.2761750]
- 47. Kraskov A, Stögbauer H, Grassberger P. Erratum: Estimating mutual information [Phys. Rev. E 69, 066138 (2004)]. Phys Rev E. Jan 20, 2011;83(1):E. [FREE Full text] [doi: 10.1103/physreve.83.019903]
- 48. Dwyer DB, Falkai P, Koutsouleris N. Machine learning approaches for clinical psychology and psychiatry. Annu Rev Clin Psychol. May 07, 2018;14:91-118. [doi: <u>10.1146/annurev-clinpsy-032816-045037</u>] [Medline: <u>29401044</u>]
- 49. Saeb S, Lonini L, Jayaraman A, Mohr DC, Kording KP. The need to approximate the use-case in clinical machine learning. Gigascience. May 01, 2017;6(5):1-9. [FREE Full text] [doi: 10.1093/gigascience/gix019] [Medline: 28327985]

- 50. Sokolova M, Japkowicz N, Szpakowicz S. Beyond accuracy, F-score and ROC: a family of discriminant measures for performance evaluation. 2006. Presented at: Australasian Joint Conference on Artificial Intelligence; December 4-8; Hobart, Australia. [doi: 10.1007/11941439_114]
- 51. Draper J, Murphy G, Vega E, Covington DW, McKeon R. Helping callers to the National Suicide Prevention Lifeline who are at imminent risk of suicide: the importance of active engagement, active rescue, and collaboration between crisis and emergency services. Suicide Life Threat Behav. Jun 2015;45(3):261-270. [FREE Full text] [doi: 10.1111/sltb.12128] [Medline: 25270689]
- 52. Nasir M, Baucom B, Bryan C, Narayanan S, Georgiou P. Complexity in speech and its relation to emotional bond in therapist-patient interactions during suicide risk assessment interviews. 2017. Presented at: Interspeech 2017; August 20-24; Stockholm, Sweeden. [doi: 10.21437/interspeech.2017-1641]
- Scherer S, Pestian J. Investigating the speech characteristics of suicidal adolescents. 2013. Presented at: 2013 IEEE International Conference on Acoustics, Speech and Signal Processing; May 26-31:709-713; Vancouver, BC, Canada. [doi: 10.1109/icassp.2013.6637740]
- 54. Wahidah N, Wilkes M, Salomon R. Investigating the course of recovery in high risk suicide using power spectral density. Asian Journal of Applied Sciences. 2015. URL: <u>https://www.researchgate.net/publication/</u> <u>283325745_Investigating_the_Course_of_Recovery_in_High_Risk_Suicide_using_Power_Spectral_Density</u> [accessed 2025-03-24]
- 55. Wahidah N, Wilkes M, Salomon R. Timing patterns of speech as potential indicators of near-term suicidal risk. International Journal of Multidisciplinary and Current Research. 2015. URL: <u>http://ijmcr.com/</u> <u>timing-patterns-of-speech-as-potential-indicators-of-near-term-suicidal-risk/</u> [accessed 2025-03-24]
- Figueroa RL, Zeng-Treitler Q, Kandula S, Ngo LH. Predicting sample size required for classification performance. BMC Med Inform Decis Mak. Feb 15, 2012;12:8. [FREE Full text] [doi: 10.1186/1472-6947-12-8] [Medline: 22336388]
- 57. Wöllmer M, Eyben F, Reiter S, Schuller B, Cox C, Douglas-Cowie E, et al. Abandoning emotion classes towards continuous emotion recognition with modelling of long-range dependencies. 2008. Presented at: Interspeech 2008; September 22-26:597-600; Brisbane, Australia. [doi: 10.21437/interspeech.2008-192]
- 58. Mehrabian A. Framework for a comprehensive description and measurement of emotional states. Genet Soc Gen Psychol Monogr. Aug 1995;121(3):339-361. [Medline: 7557355]
- Lowell SY, Colton RH, Kelley RT, Hahn YC. Spectral- and cepstral-based measures during continuous speech: capacity to distinguish dysphonia and consistency within a speaker. J Voice. Sep 2011;25(5):e223-e232. [doi: 10.1016/j.jvoice.2010.06.007] [Medline: 20971612]
- 60. Memon S. Acoustic correlates of the voice qualifiers: a survey. ArXiv. Preprint posted online on October 29, 2020. [doi: 10.48550/arXiv.2010.15869]
- 61. Dietrich M, Verdolini Abbott K. Vocal function in introverts and extraverts during a psychological stress reactivity protocol. J Speech Lang Hear Res. Jun 2012;55(3):973-987. [doi: <u>10.1044/1092-4388(2011/10-0344)</u>] [Medline: <u>22232397</u>]
- 62. Lee S, Suh S, Kim T, Kim K, Lee K, Lee J, et al. Screening major depressive disorder using vocal acoustic features in the elderly by sex. J Affect Disord. Aug 01, 2021;291:15-23. [doi: <u>10.1016/j.jad.2021.04.098</u>] [Medline: <u>34022551</u>]
- 63. Tasnim M, Novikova J. Cost-effective models for detecting depression from speech. 2022. Presented at: 21st IEEE International Conference on Machine Learning and Applications (ICMLA); December 12-14; Nassau, Bahamas. [doi: 10.1109/icmla55696.2022.00259]
- 64. Kim A, Jang E, Lee S, Choi K, Park J, Shin H-C. Automatic depression detection using smartphone-based text-dependent speech signals: deep convolutional neural network approach. J Med Internet Res. Jan 25, 2023;25:e34474. [FREE Full text] [doi: 10.2196/34474] [Medline: 36696160]
- 65. Grimland M, Benatov J, Yeshayahu H, Izmaylov D, Segal A, Gal K, et al. Predicting suicide risk in real-time crisis hotline chats integrating machine learning with psychological factors: Exploring the black box. Suicide Life Threat Behav. Jun 2024;54(3):416-424. [doi: 10.1111/sltb.13056] [Medline: 38345174]

Abbreviations

FN: false negative
FNR: false negative rate
FP: false positive
HSF: high-level statistical function
MFCC: Mel Frequency Cepstral Coefficient
MFSC: mfcc_sma [13]_centroid
MP3: MPEG-1 audio layer 3
OpenSMILE: Open-Source Speech and Music Interpretation by Large-Space Extraction
PDP: partial dependence plot
PMSS: pcm_fftMag_spectralSkewness_sma_iqr1-3
RASTA: Reliable And Smooth Template Algorithm

SMA: simple moving averageSRRS: audSpec_Rfilt_sma [0]_stddevRisingSlopeTN: true negativeTP: true positiveWAV: waveform audio file

Edited by A Coristine; submitted 21.10.24; peer-reviewed by R Iyer, V Carli; comments to author 02.12.24; revised version received 14.12.24; accepted 25.02.25; published 14.04.25

<u>Please cite as:</u> Su Z, Jiang H, Yang Y, Hou X, Su Y, Yang L Acoustic Features for Identifying Suicide Risk in Crisis Hotline Callers: Machine Learning Approach J Med Internet Res 2025;27:e67772 URL: <u>https://www.jmir.org/2025/1/e67772</u> doi: <u>10.2196/67772</u> PMID:

©Zhengyuan Su, Huadong Jiang, Ying Yang, Xiangqing Hou, Yanli Su, Li Yang. Originally published in the Journal of Medical Internet Research (https://www.jmir.org), 14.04.2025. This is an open-access article distributed under the terms of the Creative Commons Attribution License (https://creativecommons.org/licenses/by/4.0/), which permits unrestricted use, distribution, and reproduction in any medium, provided the original work, first published in the Journal of Medical Internet Research (ISSN 1438-8871), is properly cited. The complete bibliographic information, a link to the original publication on https://www.jmir.org/, as well as this copyright and license information must be included.