Review

Effects of eHealth Interventions on 24-Hour Movement Behaviors Among Preschoolers: Systematic Review and Meta-Analysis

Shan Jiang¹, MSc; Johan Y Y Ng¹, PhD; Kar Hau Chong², PhD; Bo Peng¹, MSc; Amy S Ha¹, PhD

¹Department of Sports Science and Physical Education, The Chinese University of Hong Kong, Hong Kong, China (Hong Kong) ²School of Health and Society and Early Start, Faculty of the Arts, Social Sciences and Humanities, University of Wollongong, Wollongong, Australia

Corresponding Author:

Amy S Ha, PhD Department of Sports Science and Physical Education The Chinese University of Hong Kong G05 Kwok Sports Building, Shatin, N.T. Hong Kong China (Hong Kong) Phone: 852 3943 6083 Email: sauchingha@cuhk.edu.hk

Abstract

Background: The high prevalence of unhealthy movement behaviors among young children remains a global public health issue. eHealth is considered a cost-effective approach that holds great promise for enhancing health and related behaviors. However, previous research on eHealth interventions aimed at promoting behavior change has primarily focused on adolescents and adults, leaving a limited body of evidence specifically pertaining to preschoolers.

Objective: This review aims to examine the effectiveness of eHealth interventions in promoting 24-hour movement behaviors, specifically focusing on improving physical activity (PA) and sleep duration and reducing sedentary behavior among preschoolers. In addition, we assessed the moderating effects of various study characteristics on intervention effectiveness.

Methods: We searched 6 electronic databases (PubMed, Ovid, SPORTDiscus, Scopus, Web of Science, and Cochrane Central Register of Controlled Trials) for experimental studies with a randomization procedure that examined the effectiveness of eHealth interventions on 24-hour movement behaviors among preschoolers aged 2 to 6 years in February 2023. The study outcomes included PA, sleep duration, and sedentary time. A meta-analysis was conducted to assess the pooled effect using a random-effects model, and subgroup analyses were conducted to explore the potential effects of moderating factors such as intervention duration, intervention type, and risk of bias (ROB). The included studies underwent a rigorous ROB assessment using the Cochrane ROB tool. Moreover, the certainty of evidence was evaluated using the GRADE (Grading of Recommendations Assessment, Development, and Evaluation) assessment.

Results: Of the 7191 identified records, 19 (0.26%) were included in the systematic review. The meta-analysis comprised a sample of 2971 preschoolers, which was derived from 13 included studies. Compared with the control group, eHealth interventions significantly increased moderate to vigorous PA (Hedges g=0.16, 95% CI 0.03-0.30; P=.02) and total PA (Hedges g=0.37, 95% CI 0.02-0.72; P=.04). In addition, eHealth interventions significantly reduced sedentary time (Hedges g=-0.15, 95% CI -0.27 to -0.02; P=.02) and increased sleep duration (Hedges g=0.47, 95% CI 0.18-0.75; P=.002) immediately after the intervention. However, no significant moderate to vigorous intensity PA and sedentary time outcomes and "low" for sleep outcomes.

Conclusions: eHealth interventions may be a promising strategy to increase PA, improve sleep, and reduce sedentary time among preschoolers. To effectively promote healthy behaviors in early childhood, it is imperative for future studies to prioritize the development of rigorous comparative trials with larger sample sizes. In addition, researchers should thoroughly examine the effects of potential moderators. There is also a pressing need to comprehensively explore the long-term effects resulting from these interventions.

Trial Registration: PROSPERO CRD42022365003; http://tinyurl.com/3nnfdwh3

(J Med Internet Res 2024;26:e52905) doi: 10.2196/52905



KEYWORDS

preschooler; movement behaviors; eHealth; physical activity; sedentary behavior; sleep; mobile phone; review; systematic review

Introduction

Background

Physical activity (PA), sedentary behavior (SB), and sleep are integrated as "24-hour movement behaviors" owing to the collective effect on daily movement patterns. The 24-hour movement paradigm acknowledges the possibility of categorizing these behaviors according to their intensity levels across a full day. This encompasses a diverse range of activities, including sleep; SB (eg, screen time, reclining, or lying down); and light, moderate, or vigorous PA [1]. Globally, the "24-hour movement behaviors" paradigm has already been recognized and adopted into movement guidelines [2]. In 2020, the World Health Organization (WHO) released guidelines on PA and SB that incorporate all 3 movement behaviors [3]. The health benefits of engaging in PA, getting the recommended sleep, and reducing sedentary time are well documented. Recent reviews have shown a positive association between PA; sleep; and a wide range of child outcomes related to mental health, cognition, and cardiometabolism [4-6]. In addition, it is worth mentioning that different domains of SB can have varying health effects. For instance, non-screen-based sedentary activities such as reading or studying have been associated with favorable cognitive development in children [7]. Conversely, screen-based sedentary time, also referred to as "screen time," has been found to have adverse effects on health-related outcomes [8]. Moreover, prior research has indicated that imbalances in 24-hour movement behaviors-specifically, elevated sedentary screen time coupled with diminished levels of PA and sleep—could potentially increase the risk of depression [9] and result in poor health-related quality of life [10]. Therefore, any change in one of the movement behaviors may lead to a compensatory increase or decrease in one or both behaviors.

However, insufficient healthy levels of 24-hour movement behaviors in early childhood have remained one of the most critical global public health challenges [11,12]. According to the WHO guidelines [3], preschool children are recommended to engage in adequate daily PA, consisting of 180 minutes, with 60 minutes dedicated to moderate to vigorous PA (MVPA). In addition, they should ensure sufficient sleep, ranging from 10 to 13 hours, while limiting sedentary recreational screen time to no more than 60 minutes per day. Unfortunately, a significant proportion of preschoolers do not meet the PA guidelines (<50% across studies) [13]. Furthermore, previous studies have consistently demonstrated that preschoolers exceed the screen time recommendations set by the WHO. A comprehensive meta-analysis of 44 studies revealed that only 35.6% of children aged between 2 and 5 years met the guideline of limiting daily screen time to 1 hour. Moreover, when examining the integration of 24-hour movement behaviors [8], another meta-analysis discovered that only 13% of children worldwide adhere to all 3 behavior guidelines [14].

Preschoolers play a crucial role in laying the foundation for long-term physical health and overall well-being [15,16].

XSL•FO

Improving PA levels, minimizing SB, and prioritizing quality sleep in young children have multiple benefits, including positively influencing their physical fitness [17,18], promoting the development of motor and cognitive skills [19,20], and preventing childhood obesity [21] and associated health issues [14,22,23]. Several studies have shown that these healthy behavior patterns can shape lifelong habits that extend from childhood through adolescence and into adulthood [5,24].

Although these statistics are concerning, attempts to address the issue through various interventions have yielded inconsistent findings [25-28]. For instance, a meta-analysis of PA intervention studies involving preschoolers revealed only small to moderate effects in enhancing PA, suggesting room for improvement in achieving the desired outcomes [29]. In a meta-analysis conducted by Fangupo et al [30], no intervention effect was observed on daytime sleep duration for young children. Interestingly, earlier research has also elucidated overflow effects stemming from interventions focusing on a specific behavior, impacting other behaviors that were not the primary target. A systematic review highlighted that interventions aimed at enhancing PA in children aged <5 years led to a reduction in screen time by approximately 32 minutes [31]. It is crucial to understand that as time is finite, the durations dedicated to PA, sedentary time, and sleep are interconnected within 24 hours. Thus, we need effective interventions for preschool children that holistically address all components of 24-hour movement behaviors.

eHealth broadly refers to a diverse array of information and communication technologies used to facilitate the delivery of health care [32,33]. The rapid evolution of digitalization in recent decades has led to the widespread adoption of eHealth in interventions [28,34]. Recent reviews [35-38] suggest that with the global proliferation of eHealth interventions, health promotion via these platforms is evolving to become more accessible and user-friendly, garnering acceptance among adolescents and adults. Previous reviews have underscored the effectiveness of these digital platforms in enhancing various movement behavior outcomes across diverse age groups, including children aged 6 to 12 years [39], adolescents [40], adults [41], and older adults [42]. Specifically, a meta-analysis indicated that eHealth interventions have successfully promoted PA among individuals with noncommunicable diseases [43]. Another review showed that computer, mobile, and wearable technologies have the potential to mitigate sedentary time effectively [41]. Previous studies have targeted different participant groups to investigate the impact of eHealth on sleep outcomes. Deng et al [44] conducted a meta-analysis demonstrating that eHealth interventions for adults with insomnia are effective in improving sleep and can be considered a promising treatment. Nevertheless, a review focusing on healthy adolescents found that there has not been any school-based eHealth interventions focusing on sleep outcomes [45].

https://www.jmir.org/2024/1/e52905

Indeed, child-centered strategies such as gamification are used in some digital apps and have been shown to encourage children's PA [46-48]. A considerable body of work has addressed the pivotal role of parental influence and role modeling in cultivating healthy lifestyle habits in children [49,50]. Physical literacy, a multidimensional concept encompassing various aspects of PA such as the affective, physical, cognitive, and behavioral dimensions, plays a vital role in enhancing PA engagement [51]. Ha et al [52] conducted a web-based parent-focused intervention, revealing that enhancing parents' physical literacy can effectively support children's participation in PA. By understanding and promoting physical literacy, parents can provide valuable support to their children, fostering a lifelong commitment to healthy and active lifestyles. Although eHealth interventions offer promise, there are conflicting findings regarding their impact, especially when they are parent supported and targeted at young children. A previous meta-analysis examining eHealth interventions targeted at parents found no significant impact on children's BMI. In addition, no studies have included children aged <5 years [50]. Similarly, a recent systematic review observed that eHealth interventions aimed at parents showed no significant effectiveness in enhancing PA levels in young children [53]. However, the prevalence of digital device use in young children has become widespread. For instance, studies conducted in England (the United Kingdom), Estonia, and the United States have reported that, on average, 83% of children aged 5 years use a digital device at least once a week [54]. Research also revealed that in the United States, approximately three-fourths of children had their own mobile device by the age of 4 years, and nearly all children (96.6%) used mobile devices [55]. Consequently, there is an urgent need to harness the potential of digital platforms and explore whether they can effectively deliver interventions to preschoolers [56].

Objectives

In previous research, there has been a lack of studies examining the effectiveness of eHealth behavior change interventions among preschoolers. Although a systematic review found a significant effect of digital health interventions on the PA of preschoolers [53], this review did not include sedentary time and sleep in its inclusion criteria, and there is a lack of conclusive statements owing to the insufficient number of studies, and no quantitative methods were available for synthesizing the evidence on the effectiveness of eHealth interventions. To our knowledge, no systematic review or meta-analysis has distinctly investigated the effects of eHealth interventions on 24-hour movement behaviors in preschoolers or the factors that may influence their implementation. Therefore, the aims of this study were (1) to assess the effectiveness of eHealth interventions on 24-hour movement behaviors (improving PA and sleep duration and decreasing sedentary time) and (2) to examine the moderating effects of study characteristics (eg, intervention duration, intervention type, and outcome measurement tools) on intervention effectiveness.

Methods

This review was registered with PROSPERO (CRD42022365003) and conducted in accordance with the PRISMA (Preferred Reporting Items for Systematic Reviews and Meta-Analyses) guidelines [57].

Eligibility Criteria

This review included trials with a randomization procedure that examined the outcomes of interventions using information and communication technology. These interventions targeted at least 1 movement behavior in preschool children aged 2 to 6 years. Studies were excluded if (1) the control groups received intervention using eHealth technology and (2) published in a non-English language. Full details are provided in Multimedia Appendix 1 [58].

Search and Selection

The following databases were systematically searched from inception to February 08, 2023: PubMed, Ovid, SPORTDiscus, Scopus, Web of Science, and Cochrane Central Register of Controlled Trials. We used the search terms "eHealth," activity," "Physical "Sedentary behavior," "Sleep," "preschooler," and their Medical Subject Headings terms. The complete search strategy is described in Multimedia Appendix 2 [59-61]. A manual search of the reference lists of the included publications was performed to identify additional eligible studies for potential inclusion. Two independent reviewers (SJ and BP) screened the titles and abstracts and subsequent full-text articles for eligibility. Discrepancies that emerged during the selection process were effectively resolved through a discussion involving 3 authors (SJ, BP, and JYYN).

Data Extraction

A comprehensive data extraction form was developed (SJ) and refined (SJ and BP) based on the Cochrane Handbook for Systematic Reviews of Interventions [62]. Extracted information included bibliographic details (authors, title, journal, and year); study details (country, design, retention rate); participants' characteristics (number of children and demographics); intervention type (parent supported, teacher led, or child centered), intervention's theoretical basis, duration, delivery tool, and intensity; comparison (sample size, activity type); with outcomes (behavioral variables baseline and postintervention means with SDs), and measurement tools. Regarding the categorization of intervention types, we have established a clear classification. Specifically, in child-centered interventions, children are the direct beneficiaries, participating autonomously with less guidance from guardians. This can be accomplished using an exergaming system or designed mobile health games. In parent-supported interventions, parents are involved in educational programs and instructions that improve parents' knowledge of preschoolers' healthy movement behaviors. A teacher-led intervention involves supervising preschoolers' PA during school time or participating in structured PA sessions aimed at improving healthy indicators. For data that were either incomplete or absent within the main text, we sought to reach out to the respective authors through email correspondence.

https://www.jmir.org/2024/1/e52905

Risk of Bias

The included studies were assessed for risk of bias (ROB) using the revised Cochrane ROB2 tool [63]. The following domains of bias were assessed for each study: selection (random sequence generation and allocation concealment), performance and detection (masking of participants, personnel, and assessors), deviations from intended interventions, missing outcome data, measurement of the outcome, appropriateness of analysis (selection of the reported outcome), and bias arising from period and carryover effects (for crossover studies) [63]. The studies were ranked as low risk, some concerns, or high risk for each domain. The ROB was evaluated independently by 2 authors (SJ and BP). Any discrepancies were resolved through discussions with the author (JYYN).

Outcomes and Data Synthesis

Our outcome targeted any of the following movement behaviors: PA (MVPA and total PA), sedentary time (screen time and sitting time), or sleep duration. Meta-analysis was conducted in R (version 4.2.1; R Group for Statistical Computing) using the meta, metafor, and metareg packages [64]. A random-effects model (Hartung-Knapp method) was used to calculate pooled estimates (Hedges g, a type of standardized mean difference) to account for variations in participants and measurement methods of movement behavior outcomes [65]. Multimedia Appendix 3 [63-65] describes the processing of missing data. Hedges g and their corresponding variances were calculated using the pre- and postintervention mean scores and SDs. However, if some studies had changes in baseline and postintervention data or if there were significant differences in their baseline data [59-61], we used the within-group difference in means and their SDs for intervention and control groups to calculate the effect size. Values of 0.2, 0.5, and 0.8 represent small, moderate, and large effect sizes, respectively. A positive effect size indicated a beneficial effect on the intervention group compared with the control group. The between-group heterogeneity of the synthesized effect sizes was examined using the Cochran Q test and I^2 statistics. I^2 values of 25%, 50%, and 75% indicated low, moderate, and high levels of heterogeneity, respectively. Subgroup analyses were conducted based on the following factors: (1) intervention duration (0-3 months vs >3 months) and (2) type of intervention (child centered, parent focused, or teacher led). (3) Types of outcome measurement tools (objective vs self-reported) and (4) ROB (low risk, some concerns, or high risks).

Furthermore, we performed meta-regression analyses to examine the impact of potential moderators on the overall effect size. Potential moderators included 5 variables, as specified in the subgroup analyses, and 2 continuous variables (sample size and intervention length). These variables were selected based on existing evidence that highlights their significant moderating effects on eHealth interventions targeting movement behaviors [53,66,67]. Sensitivity analyses were performed using the leave-one-out method. Publication bias was visualized using funnel plot symmetry and quantified using the Eggertest score, for which P<.05 indicates a significant publication bias [68].

Quality Assessment of the Overall Evidence

GRADE (Grading of Recommendations, Assessment, Development, and Evaluation) 2 criteria were used to assess the certainty of evidence for the effect of eHealth interventions on the targeted outcomes [69,70]. The GRADE assessment was completed using GRADEpro, and the quality of evidence was classified as high (\geq 4 points overall), moderate (3 points), low (2 points), or very low (\leq 1 point) [70].

Results

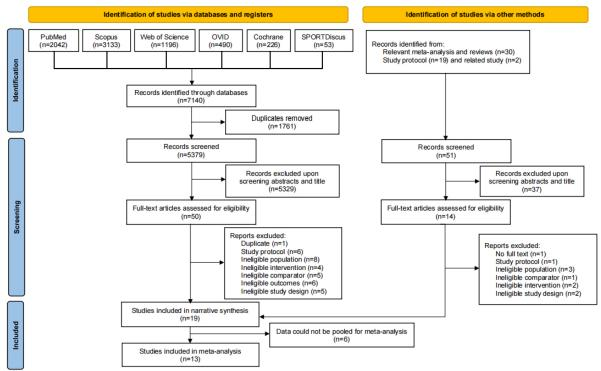
Study Selection

The database search yielded 7140 records, with an additional 51 records identified from the reference lists of relevant systematic reviews. There were 64 articles screened for full text, and 45 articles were excluded. The reasons for exclusion are listed in Multimedia Appendix 4. A total of 19 studies reporting the effectiveness of interventions on movement behaviors were included in the systematic review [17,59-61,71-85], and 13 studies were included in the meta-analysis [59-61,76-85]. The PRISMA flowchart of the study selection process is shown in Figure 1 and PRISMA checklists are in Multimedia Appendices 5 and 6.



Jiang et al

Figure 1. Flowchart of study selection.



Study Characteristics

The study characteristics are described in Table 1. In the 19 studies, 2971 preschoolers from 6 regions were included. A total of 18 studies were conducted in high-income countries, and only 1 study was conducted in an upper middle–income country, according to the World Bank classification (Multimedia Appendix 7) [86]. Most included studies were conducted during and after 2017. For the study design, 16 studies were 2-arm

randomized controlled trials (RCTs), with 11 using a parallel group design [17,59-61,71-74,76,77,84], 2 being cluster RCTs [82,83], 2 pilot RCTs [79,81], and 1 crossover study [85]. The remaining 3 studies consisted of 2-arm experimental studies with a randomization procedure [75,78,80]. The sample size ranged from 34 preschoolers to 617 preschoolers. The study details are presented in Multimedia Appendices 8 and 9 [59-61,76-85].



Table 1. Characteristics of the included studies.

Study; coun- try			Intervention components	Intervention duration, fre- quency	Control group	Targeted 24- h movement behavior out- comes
Andersen et al [82]; Nor- way	Two-arm cluster-ran- domized controlled trial; 3-4 y; 116 (I: 67 and C: 49); 89.66%	Teacher led; Facebook group	 Premeetings (1 h) and follow-up meetings (1 h) in each ECEC^c institution, Start-up seminar (6 h) and 2 follow-up courses (3+3 h) with all the staff members, Ongoing planning and collective reflections practice in the ECEC institutions (weekly regular), Facebook group (4 mo) An equipment package. 	4 mo	Maintain usual routines	PA ^d and SB ^e
Delisle Nys- tröm et al [60]; Swe- den	Two-arm parallel ran- domized controlled trial; mean 4.5 y (SD 2 mo); 315 (I: 156 and C: 159); 83.49%	 arm Parent sup- allel ran- ported; mHealth^f trolled app gram an y (SD 2 y; 315 (I: and C:); A smartphone app is availated to parents for 6 mo, which contains 12 healthy behave change-related themes, with new theme being released ery 2 wk (6 mo for parents volved into mHealth intervition with researchers' supplication). 		6+6-mo fol- low-up with- out support	The control group received a basic pamphlet on dietary and PA behav- iors.	PA and SB
Nyström et al [61]; Swe- den	Two-arm parallel ran- domized controlled trial; mean 4.5 y (SD 2 mo); 315 (I: 156 and C: 159); 89.2%	Parent sup- ported; mHealth app	 A smartphone app is available to parents for 6 mo, which contains 12 healthy behavior change–related themes, with a new theme being released every 2 wk (6 mo for parents involved into mHealth intervention with researchers' support and instruction). There is no support, and parents are free to use the apps for the next 6 mo with follow-up. 	6 mo	The control group received a basic pamphlet on dietary and PA behav- iors.	PA and SB
Haines et al [76]; United States	Two-arm randomized controlled trial; 2-5 y; 121 (I: 62 and C: 59); 94.21%	Parent sup- ported; tele- phone call and texting	 Motivational coaching by a health educator during 4 home visits and 4 health coaching telephone calls Mailed educational materials and incentives. Weekly texting on adoption of household routines 	6 mo (monthly coaching calls and text messages twice week- ly)	The control group received 4 monthly mailed packages that includ- ed educational materials.	SB and sleep



Jiang et al

try	Study de- sign; partici- pants' age; sample size (I ^a and C ^b); retention rate	Intervention type; deliv- ery	Intervention components	Intervention duration, fre- quency	Control group	Targeted 24- h movement behavior out- comes
Ling et al [80]; United States	Two-group experimental study with randomiza- tion proce- dure; 3-5 y; 73 (I: 41 and C: 32); 94.52%	roup nental ported; Face- with book group niza- oce- 4-5 y;The caregiver Facebook-based program aimed to (a) offer health information, engage in family fun activities, and pro- vide behavioral change strate- gies and tips. (b) it encouraged interactive positive communi- cation among caregivers, foster		10 wk	Maintain usual routines	PA and SB
Downing et al [79]; Aus- tralia	[9]; Aus- lot random- ported; text		 A one-on-one discussion with each participant individually, either in person or over the phone, to set their goals for the program. Two goals were set around reducing their child's SB, one is a screen time goal and another is an overall SB goal. Three personalized, interactive text messages (ie, the main mode of intervention delivery) per week were sent to parents for 6 wk (19 texts in total). The standard text messages includ- ed 2 behavioral messages with practical ideas and suggestions for limiting and displacing their child's screen and sitting 	6 wk	Waitlist control	SB
			time, active play ideas, and monitoring and encouraging achievement of individual goals.			

RenderX

J Med Internet Res 2024 | vol. 26 | e52905 | p. 7 (page number not for citation purposes)

Jiang et al

Study; coun- try	Study de- sign; partici- pants' age; sample size (I ^a and C ^b); retention rate	Intervention type; deliv- ery	pe; deliv-		Control group	Targeted 24- h movement behavior out- comes
Yoong et al [81]; Aus- tralia	Two-arm pi- lot random- ized con- trolled trial; 3-6 y; 76 (I: 38 and C: 38); 48.68%	Parent sup- ported; Web- based video, telephone call, and text messages	 Web-based video: education prerecorded videos were sent to parents. The content targeted brief information about sleep benefits and targeted behaviors to implement sleep practices. Telephone call: approximately 2-4 wk after the video link was emailed, a trained psychologist provides parents support to implement the messages in the video. Text messages: 2 text messages were sent approximately 1 wk after the phone call. Text messages were tailored to parent's engagement with the intervention and were aimed at encouraging parents to access the video and persist with implementing any new routines that had been put in place. 			
Hoffman et al [83]; Unit- ed States	Two-arm cluster-ran- domized controlled trial; 3-5 y; 58 (I: 27 and C: 31); 98.28%	Teacher led; study web- site	• Teachers were trained by re- ceiving an email about a WE PLAY website link, and the training was self-paced over a 4-wk period. Training activities were designed to be completed in five steps: (1) complete the web-based training, (2) view the video library, (3) read the game sheets and select games, (4) lead a structured and un- structured active play session and complete the teacher self- assessments, and (5) complete the supervisor support compo- nent (ie, observations, perfor- mance feedback, and teacher recognition)	4 wk	No other instructions related to PA	ΡΑ
Marsh et al [84]; New Zealand	Two-arm randomized controlled trial; 2-4 y; 54 (I: 27 and C: 27); 98.15%	Parent sup- ported; study website	 Parent-child dyads participated in a half-day, face-to-face workshop at the University of Auckland. The workshop is designed to introduce the pro- gram framework and provide a blueprint for parents to devel- op healthy lifestyle behaviors among children. After the workshop, all partici- pants were given access to a study website, which provided all the workshop content, for a period of 6 wk. 	6 wk	Waitlist control	SB and sleep
Marsh et al [84]; New Zealand		Parent sup- ported; study website		12 wk	Waitlist control	SB and sleep



Jiang et al

Study; coun- try	Study de- sign; partici- pants' age; sample size (I ^a and C ^b); retention rate	Intervention type; deliv- ery	type; deliv-		Control group	Targeted 24- h movement behavior out- comes
	Two-arm randomized controlled trial; 2-4 y; 54 (I: 27 and C: 27); 98.15%		 Parent-child dyads participated in a half-day, face-to-face workshop at the University of Auckland. The workshop is designed to introduce the pro- gram framework and provide a blueprint for parents to devel- op healthy lifestyle behaviors among children. After the workshop, all partici- pants were given access to a study website, which provided all the workshop content, for a period of 6 wk. 			
Barkin et al [77]; United States	Two-arm randomized controlled trial; 3-5 y; 610 (I: 304 and C: 306); 75.74%	Parent sup- ported; tele- phone call	 A 12-wk intensive phase with weekly 90-min skills-building sessions via either in-person groups or telephone calls, A 9-mo maintenance phase with monthly coaching telephone calls. A 24-mo sustainability phase providing frequent cues to action (eg, texts, personalized letters, and monthly calls) to use parks and recreation programing for healthy family behaviors 	12 mo (12- wk with 90 min per wk skills-build- ing session via phone call and 9- mo weekly telephone call)	School-readiness program	PA and SB
Barkin et al [77]; United States	Two-arm randomized controlled trial; 3-5 y; 610 (I: 304 and C: 306); 75.74%	Parent sup- ported; tele- phone call	 A 12-wk intensive phase with weekly 90-min skills-building sessions via either in-person groups or telephone calls, A 9-mo maintenance phase with monthly coaching telephone calls. A 24-mo sustainability phase providing frequent cues to action (eg, texts, personalized letters, and monthly calls) to use parks and recreation programing for healthy family behaviors 	24 mo	School-readiness program	PA and SB
Barkin et al [77]; United States	Two-arm randomized controlled trial; 3-5 y; 610 (I: 304 and C: 306); 75.74%	Parent sup- ported; tele- phone call	 A 12-wk intensive phase with weekly 90-min skills-building sessions via either in-person groups or telephone calls, A 9-mo maintenance phase with monthly coaching telephone calls. A 24-mo sustainability phase providing frequent cues to action (eg, texts, personalized letters, and monthly calls) to use parks and recreation programing for healthy family behaviors 	36 mo	School-readiness program	PA and SB
				1 wk	Maintain usual routines	PA and SB



Jiang et al

Study; coun- try	Study de- sign; partici- pants' age; sample size (I ^a and C ^b); retention rate	Intervention type; deliv- ery	Intervention components	Intervention duration, fre- quency	Control group	Targeted 24- h movement behavior out- comes
Byun et al [78]; United States	Two parallel group experi- mental study with random- ization proce- dure; 2-5 y; 115 (I: 57 and C: 58); 80.87%	Teacher led; wearable de- vice monitor	• One-week real-time PA moni- toring system provided teach- ers with instant feedback on children's PA levels. On the basis of the feedback, teachers were asked to self-regulate their classroom strategies to provide more PA opportunities as needed. Teachers were giv- en the autonomy to design the intervention strategies with expectations for encouraging children to be more physically active.	· · · · · · · · · · · · · · · · · · ·		
Zeng et al [85]; United States	Two-arm randomized with 2-peri- od crossover trial; 3-5 y; 34 (I: 18 and C: 16); 94.12%	Child cen- tered; ex- ergaming	 Families in the exergaming group received a LeapTV educational video game console (LeapFrog Enterprises, Inc), with several age-appropriate exergames, including Sports!, Dance & Learn, Kart Racing Supercharged, Pet Play World, Dora and Friends, Ultimate Spider-Man, Bubble Guppies, Sofia the First, Paw Patrol, and Jake and the Never Land Pirates. Children used the active gaming system and engaged in exergaming 30 min per d for 5 d per wk. 	12 wk, 30 min per ses- sion, 5 times per week	Maintain usual routines	PA and SB
Alexandrou et al [59]; Sweden	Two-arm parallel group indi- vidually ran- domized control trial; 2.5-3 y; 552 (I: 277 and C: 275); 91.12%	Parent sup- ported; mHealth app	 Participants in the intervention group were given immediate access to the MINISTOP^g 2.0 app (a mobile app). The intervention builds on the MINISTOP 1.0 digital platform and content over 6 mo. Parents used this app, receiving an extensive health-related information and feedback, to increase parental knowledge, skills, and self-efficacy to support and enable behavior change for improved diet and PA behaviors in children. 	б mo	Maintain usual routines	PA and SB
Garrison and Christakis [71] ^g ; Unit- ed States	Two-arm randomized controlled trial; 3-5 y; 617 (I: 303 and C: 314); 91.6%	Parent sup- ported; a telephone call and DVD		6 mo	A nutrition intervention, including monthly mailings, that encouraged families to decrease consumption of sugary drinks and increase fruit and vegetable intake.	Sleep



Jiang et al

Study; coun- try	Study de- sign; partici- pants' age; sample size (I ^a and C ^b); retention rate	tici- type; deliv- ge; ery ize ^b);		Intervention duration, fre- quency	Control group	Targeted 24 h movemen behavior out comes	
			 Intervention sessions began with the initial home visit and was then followed by mailings and follow-up telephone calls with the case manager for 12 mo. The first 6 mailings also includ- ed DVDs with 5- to 10-min clips of suggested educational and prosocial shows. Case managers used their training to motivate parents to replace vi- olent and age-inappropriate media content with content that was age appropriate and educa- tional or prosocial in nature. 				
Sun et al [72] ^g ; Unit- ed States	Two-arm randomized controlled trial; 3-5 y; 32 (I: 16 and C: 16); 90.6%	Parent sup- ported; tablet computer, videos, and telephone calls	• The intervention consisted of 8 weekly 30-min, interactive, Cantonese, educational mod- ules accessed on the web via tablet computers. The topics were as follows: (1) introduc- tion to the 5-4-3-2-1-0 pro- gram;(2) energy bal- ance—maintain a healthy weight; (3) what to feed my family—energy IN; (4) grocery shopping; (5) find fun in PA—energy OUT; (6) less sit, more fit—decrease screen time; (7) smart parenting; and (8) maintain a healthy weight for life. A total of 6 of the 8 lessons were in the format of a 10- to 15-min animated short video in Cantonese, and 2 lessons were in a talk show format hosted by a bicultural registered dietitian or health educator with Cantonese- speaking mothers of young children.	8 wk 30 min per week	Received weekly mailings of printed health information to preschool- aged children over the 8 wk	PA	
Fu et al [73] ^g ; Unit- ed States	Two-arm randomized controlled trial; mean 4.9 (SD 0.7); 65 (I: 36 and C: 29); 98.5%	Child cen- tered; ex- ergaming	 Exergaming was incorporated into the regular school routine. During the 12-wk exergaming intervention, children had one 30-min exergaming session per day for 5 d per wk, supervised by 1 trained research assistant and teachers. During the 30-min exergaming session, several active videogames were offered. 	12 wk, 30 min per ses- sion for 5 times per week	Children in the control group had five 30-min active free-play sessions per week for 12 consecutive weeks, supervised by schoolteachers.	РА	
Gao et al [17] ^g ; Unit- ed States		Child cen- tered; ex- ergaming		12 wk, 30 min per ses- sion for 5 times per week	Maintain regular PA patterns with- out any exergaming gameplay	PA	





Jiang et al

Study; coun- try	Study de- sign; partici- pants' age; sample size (I ^a and C ^b); retention rate	Intervention type; deliv- ery	type; deliv-		Control group	Targeted 24- h movement behavior out- comes
	Two-arm randomized controlled trial; 4-6 y; 34 (I: 18 and C: 16); 94.12%		 Parents were instructed to have their children perform a homebased educational exergaming using LeapTV gaming console for at least 30 min per session for 5 times per week beyond usual PA (duration: 12 wk) A phone call to parents 2 d after the LeapTV installation; and researchers also visited each family once or twice within the first 2 wk to encourage using LeapTV. 		·	
Trost et al [74] ^g ; Aus- tralia	Two-arm randomized controlled trial; 3-6 y; 34 (I: 17 and C: 17); 94.12%	Child cen- tered; mHealth app	 Moovosity is a mobile app designed to promote the development of FMS^h and increase PA in young children. The game is started by touching the "LETS GO!" button, initiating a 10-min timer for the child and parent to actively play the game without the use of the app. 	8 wk	Waitlist control	РА
Yarimkaya et al [75] ^g ; Turkey	Two-group experimental study with randomiza- tion proce- dure; mean age 5.7; 42 (I: 21 and C: 21); 100%	Parent sup- ported; WhatsApp	 The parents were included in this private WhatsApp group. A 20- to 30-min PA session was held for 7 d per wk for 6 wk. Each PA session consisted of (1) a warm-up period of approximately 10 min, (2) a PA period of approximately 10 min, and (3) a cooling down period of approximately 10 min. Parents were sent 3 YouTube videos (approximately 10 min each) illustrating the 3 components of a 30-min session. 	6 wk, 20- to 30-min PA session for 7 d per wk	Maintain usual routines	ΡΑ

^aI: intervention.

^bC: control.

^cECEC: early childhood education and care.

^dPA: physical activity.

^eSB: sedentary behavior.

^fmHealth: mobile health.

^gMINISTOP: mobile-based intervention intended to stop obesity in preschoolers.

^hFMS: fundamental movement skills.

Intervention Details

The included studies used various delivery channels of eHealth technologies for the intervention. Seven studies used smartphone apps [59-61,74] and social media (Facebook and WhatsApp) [75,80,82]; 3 studies used an exergaming program [17,73,85]; 3 studies used the internet, with interventions including informational websites [83,84] and tablet computers [72]; and

```
https://www.jmir.org/2024/1/e52905
```

several studies used technology to dispatch reminders to exercise and send motivational messages encouraging persistence. Specifically, studies sent text messages and made telephone calls [71,76-79,81].

The intervention duration ranged from 1 week [78] to 36 months [77]. Seven studies had interventions that lasted >3 months [59,61,71,76,77,80,82]. Only 3 studies included follow-up

XSL•FO RenderX

assessment after intervention, with durations of 6 weeks [84], 3 months [72], and 6 months [60]. Regarding intervention types, this study consisted of 12 studies supported by parents [59-61,71,72,75-77,79-81,84], 3 studies led by teachers [78,82,83], and 4 studies involving eHealth interventions directed at children [17,73,74,85].

The comparison groups included a waitlist control group (n=4) [74,79,81,84], education as usual (n=7) [17,59,75,78,80,82,85], and an additional non-eHealth intervention (n=8) [59-61,71-73,76,77]. A total of 14 studies targeted PA [17,59-61,72-75,77,78,80,81,83,85], 12 studies targeted SB [59-61,71,76-80,82,84,85], and 4 studies targeted sleep duration [71,76,81,84]. Notably, no studies examined all 3 movement behaviors.

Meta-Analyses

Overview

Meta-analyses demonstrated that eHealth interventions produced significant improvements in MVPA (Hedges g=0.16, 95% CI 0.03-0.30; P=.02; 7/13, 54%) and total PA (Hedges g=0.37, 95% CI 0.02-0.72; P=.04; 2/13, 15%), as shown in Figure 2A [77,78,80-83,85]. For SB outcomes, another meta-analysis

showed a significant decrease (Hedges g=-0.15, 95% CI -0.27 to -0.02; P=.02; 8/13, 62%), as shown in Figure 2B [76-80,82,84,85]. Finally, meta-analysis also showed that there were significant improvements in sleep duration (Hedges g=0.47, 95% CI 0.18-0.75; P<.01; 3/13, 23%), as shown in Figure 2C [76,81,84].

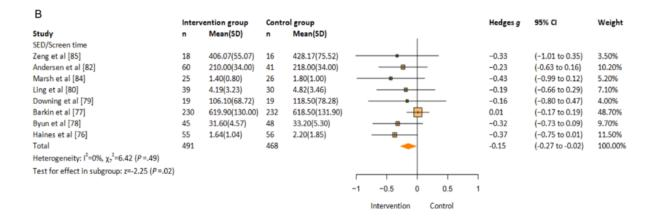
Owing to the heterogeneity among the included studies, the mobile-based intervention intended to stop obesity in preschoolers (MINISTOP) project's 3 studies solely reported the difference in pre-to-post comparison [60,61,76]. Consequently, their inclusion in the pooled analysis with other studies was deemed inappropriate. We analyzed a series of MINISTOP studies separately and presented the findings using a forest plot. The pooled analysis indicated that no significant change in MVPA (Hedges g=-0.03, 95% CI -0.15 to 0.09; P=.66; 3/6, 50%; Multimedia Appendix 10 [59-61,76-85]) was observed between the intervention and control groups. An intervention effect was found in reducing SB (Hedges g=0.02, 95% CI -0.13 to 0.16; P=.83; 3/6, 50%; Multimedia Appendix 10) immediately after the intervention, as indicated in Multimedia Appendix 10. Nonetheless, this effect was not statistically significant. All the results showed negligible heterogeneity $(I^2=0)$.

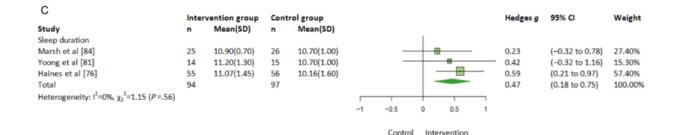


Jiang et al

Figure 2. Forest plots: eHealth intervention versus control group (A) effect on moderate to vigorous physical activity (MVPA), (B) effect on sedentary time (SED), and (C) effect on sleep [76-85].

A	Interv	vention group	Cont	rol group					1	Hedges g	Hedges g 95% CI
Study	n	Mean(SD)	n	Mean(SD)							
MVPA											
Andersen et al [82]	60	74.00(24.00)	41	66.00(23.00)						0.34	
Ling et al [80]	39	67.67(34.13)	30	55.29(31.78)			+	-		0.37	
Yoong et al [81]	19	105.20(26.60)	18	94.30(26.60)		-				0.40	0.40 (-0.25 to 1.05)
Hoffman et al [83]	27	9.45(3.50)	30	8.08(3.21)			+		_ (- 0.40	- 0.40 (-0.12 to 0.93)
Barkin et al [77]	230	85.20(32.20)	232	83.50(31.90)			- -			0.05	0.05 (-0.13 to 0.24)
Byun et al [78]	45	8.60(2.36)	48	8.30(2.35)		_				0.13	0.13 (-0.28 to 0.53)
Zeng et al [85]	18	94.95(24.07)	16	90.90(21.35)				_		0.17	0.17 (-0.50 to 0.85)
Fotal	438		415				•			0.16	0.16 (0.03 to 0.30)
Heterogeneity: I ² =31%, χ ₇ ² =10.11 (P=.65)							-				
Test for effect in subgroup: z=1.51 (P =.02)											
Total PA											
foong et al [81]	19	201.4(50.40)	18	191.20(42.90)				_	(0.21	0.21 (-0.43 to 0.86)
Byun et al [78]	45	28.4(4.57)	48	26.40(4.56)				_	(0.43	0.43 (0.02 to 0.85)
otal	64		66						(0.37	0.37 (0.02 to 0.72)
leterogeneity: Ι ² =0%, χ ₁ ² =0.32 (<i>P</i> =.57)											
Test for effect in subgroup: z=2.09 (P =.04)					_		+	_	7	7	7
					-1	-0.5	0 0.5		1	1	1
						Control	Interventio	n			





Subgroup Analyses and Meta-Regression

Table 2 shows the subgroup analysis and meta-regression results of MVPA and sedentary time according to study characteristics.

No significant moderating effects were observed for any of the variables assessed (P>.05). The complete results of the subgroup analyses are presented in Multimedia Appendix 11 [59-61,76-85].



Table 2. Subgroup analysis and meta-regression results of MVPA^a and sedentary time.

	MVPA			Sedentary time				
	Studies, n	Hedges g (95% CI)	$I^{2}(\%)$	P value	Studies, n	Hedges g (95% CI)	$I^{2}(\%)$	P value
Overall	7	0.16 (0.03 to 0.30)	0	.02	8	-0.15 (-0.27 to -0.02)	0	.02
Duration				.59				.30
0-3 mo	4	0.25 (-0.02 to 0.52)	25.9		4	-0.32 (-0.59 to -0.05)	22.4	
>3 mo	3	0.17 (-0.04 to 0.38)	74.1		4	-0.13 (-0.32 to 0.05)	77.6	
Risk of bias				.14				.33
Low risk	2	0.06 (-0.11 to 0.24)	58.8		4	-0.13 (-0.34 to 0.08)	67.8	
Some concerns	5	0.3 (0.09 to 0.51)	41.2		4	-0.28 (-0.51 to -0.06)	32.2	
Measurement				N/A ^b				.20
Objective	7	N/A	N/A		6	-0.1 (-0.24 to 0.04)	16.7	
Self-reported	0	N/A	N/A		2	-0.39 (-0.70 to -0.08)	83.3	
Туре				N/A				N/A
Teacher fo- cused	3	0.27 (0.02 to 0.52)	29	N/A	2	-0.28 (-0.56 to 0.01)	19.9	N/A
Parent support- ed	3	0.24 (-0.07 to 0.34)	67	.40 ^c	5	-0.15 (-0.33 to 0.04)	76.6	.57 ^c
Child centered	1	0.16 (0.03 to 0.30)	4	.80 ^c	1	-0.15 (-0.27 to -0.02)	3.5	.90 ^c

^aMVPA: moderate to vigorous physical activity.

^bN/A: not applicable.

^cTeacher focused studies as a reference group.

Sensitivity Analyses and Publication Bias

Sensitivity analysis indicated that no individual study had an excessive influence on the results. The omitted meta-analytic estimates were not significantly different from those associated with the combined analysis, and all estimates were within the 95% CI. Forest plots of the sensitivity analysis for MVPA, sedentary time, and sleep are summarized in Multimedia Appendix 12 [59-61,76-85]. The significance of Egger's test results provided evidence for asymmetry of the funnel plots (MVPA: t_5 =3.27; *P*=.02; Multimedia Appendix 13; sedentary time: t_6 =-3.37; *P*=.02; Multimedia Appendix 14). However, we could not distinguish chance from true asymmetry using the funnel plot asymmetry test because <10 studies were included in our meta-analysis [86].

ROB of Studies

Multimedia Appendix 15 [59-61,76-85] summarizes the overall ROB assessment for all the included papers. Six studies were considered to have a low ROB [59,74,76,77,79,85], and the remaining 13 were considered to have some concerns regarding the ROB [17,60,61,71-73,75,78,80-84]. Furthermore, 7 studies did not disclose randomization methods clearly [17,72,75,78,80,82,83], so they were rated as having some concerns about random sequence generation. All studies were rated as having a low risk for the measurement of outcomes based on the use of objective measurement tools or reliable questionnaires in each study. Four studies were rated as 'some concerns' of reporting bias because neither published study

RenderX

protocols nor registered trial records were presented [72,75,78,80].

Quality of the Evidence

The GRADE scores are shown in Multimedia Appendix 16, and we deemed the overall quality of evidence to be moderate to low. The quality of evidence for MVPA and sedentary time outcomes was rated as "moderate," considering the low ROB, absence of heterogeneity in participants' outcomes, and high precision in results. As eHealth interventions are often combined with other intervention approaches, all evaluations of directness were assessed as "Indirectness." There were high imprecisions with the sample size included in the study for total PA and sleep, which were graded as "Low."

Discussion

Principal Findings

This study systematically reviewed the effectiveness of eHealth interventions targeting 24-hour movement behaviors among preschool-aged children. Most studies assessed interventions aimed at increasing PA and decreasing SB. Few studies targeted sleep, and no studies have addressed a combination of all 24-hour movement behaviors. Overall, these studies showed trends supporting the effectiveness of eHealth interventions in increasing PA and sleep duration and reducing sedentary time immediately after the intervention; however, only short-term effects were found, and all trials were judged to be of low to moderate quality.

This review demonstrates a small positive effect of eHealth interventions targeting increases in preschooler's MVPA (Hedges g=0.16) and total PA (Hedges g=0.37) immediately after the intervention. One possible explanation could be that eHealth interventions, while providing new opportunities for PA, might not be sufficient to result in significant overall activity increases. This might require expanding activity opportunities, extending new activity options, and enhancing broader activity strategies to achieve substantial benefits. Our findings echo the argument made in a previous study of young children that PA interventions had a small effect on MVPA [87]. Another meta-analysis found a positive impact of PA interventions with small to moderate effects on total PA (Hedges g=0.44) and moderate effects on MVPA (Hedges g=0.51) [29]. There is no conclusive explanation as to why MVPA and total PA were seen to have a smaller effect in our study, but this could be attributed to most interventions thus far concentrating on devising PA programs of diverse intensities without distinct objectives, including low-intensity PA, MVPA, and total PA (eg, activities such as outdoor active play and structured gross motor activity sessions in childcare environments). Moreover, our results are consistent with previous review findings that digital platforms can potentially increase PA among preschoolers [53]. Hence, future interventions should aim to optimize their effectiveness in increasing PA among young children. In addition, further research is warranted to investigate the mechanisms of the changes associated with these PA outcomes. This will help enhance the size and sustainability of the effects observed in eHealth interventions.

We found no significant improvement in MVPA for mobile app interventions (MINISTOP project). This is in contrast to a review of studies focusing on mobile apps and technologies, which highlighted the significant potential to enhance PA [88]. It is worth noting that the MINISTOP project aimed to reduce obesity as its primary outcome rather than targeting MVPA. In addition, studies concentrating solely on educating parents without implementing direct interventions for children have not achieved the desired enhancements in MVPA. Thus, we cannot draw conclusions about mobile apps because few intervention studies have used these means of communication for young children and their guardians. Given the small number of studies included in our meta-analysis, the positive, negative, and null findings of the individual studies may have attenuated the results. Thus, considering the popularity and cost-effectiveness of mobile apps in the new generation, future research should investigate the potential of using emerging and novel technologies, such as mobile health, for preschoolers.

Our meta-analysis suggests that eHealth interventions may be an effective strategy for decreasing sedentary time in preschoolers, although the magnitude of the effect was small (Hedges g=-0.15) and short term. Nonetheless, the significance should not be understated, given that many studies indicate that reduced sedentary time during childhood correlates with improved physical and mental health outcomes in subsequent years [16,21,89]. In the subgroup analysis, the effect of eHealth interventions on sedentary time varied depending on whether accelerometer or questionnaire measures were used. The questionnaire measures yielded higher levels of sedentary time,

XSL•FO

although this difference was not statistically significant. This observation aligns with findings from the existing literature, suggesting that questionnaire-based assessments tend to overestimate the actual sedentary time. For a more accurate evaluation of the impact of eHealth interventions, future research should consider using device-based measurement methods [90].

Interestingly, most eHealth interventions aimed to increase children's PA and reduce sedentary time with parental support. Previous research has shown that parental and family involvement were among the key intervention components that encouraged significant improvement in children's health behaviors and a decrease in sedentary time [91,92]. Likewise, Ha et al [49] found that parents' physical literacy predicts children's values toward PA, and concurrent interventions that target enhancing parents' physical literacy for PA in the family context may be more effective in raising children's PA values. However, our subgroup analysis showed no significant improvements in MVPA or reductions in sedentary time with the parent-supported interventions. This result also aligns with a prior review indicating that parent-directed digital interventions were ineffective in improving PA [53]. In that review, 8 studies, all published before 2020, primarily used digital platforms to convey health information and education to parents. Notably, in the wake of the COVID-19 pandemic, there has been a marked increase in research centered on leveraging technology to improve children's PA, leading to more recent studies in 3 years [93]. Furthermore, the discourse regarding the comparative value of targeting either parents or children exclusively is not a novel debate within intervention research. In contrast to the review, our study featured a larger sample size and included a quantitative analysis of effect sizes in the interventions. These insights indicate that prevailing eHealth interventions, even with parental support, may fail to effectively engage preschoolers. Recognizing the reciprocal dynamics between parents and young children can offer insights for refining digital interventions. Therefore, preliminary research is imperative to comprehensively understand the perceptions, attitudes, and driving factors of parents. Recognizing the reciprocal dynamics between parents and young children is crucial in understanding how they influence their children's PA and SB.

Intervention duration is also an essential component for conducting acceptable and highly effective interventions. Another subgroup analysis found that interventions with a duration of <3 months had a significantly greater effect on PA and sedentary time than those with a duration of >3 months, although the results were not significant. This notion is corroborated by another systematic review, which demonstrated the difficulty in sustaining long-term behavior change, potentially attributed to the diminishing effects of behavior change interventions mediated by digital technology [41].

The meta-analysis, involving 3 studies, revealed an immediate improvement in sleep duration following the intervention. Previous research has extensively examined the influence of sleep duration during the preschool years on physical, cognitive, and psychosocial development. For instance, the systematic review by Chaput et al [6] involving 25 studies revealed a correlation between shorter sleep duration and diminished

emotion regulation in children aged 0 to 4 years. Recent findings also suggest that maintaining an extended sleep duration during the early preschool stages is significant for subsequent behavioral outcomes [24]. However, few studies have focused on effective interventions to improve sleep outcomes [45,94]. Consequently, further research is warranted to explore the impact of eHealth interventions on sleep outcomes among preschoolers.

Increasing awareness of the interconnected nature of 24-hour movement behaviors highlights their intrinsic interdependence [14]. However, none of the studies in our review specifically investigated the intervention effects on all 3 movement behaviors. Generally, conventional analytical methods do not adequately consider these indicators during analysis. Therefore, future research should explore alternative approaches, such as compositional analyses, to attain a more profound comprehension of whether an optimal equilibrium is present among SB, light PA, MVPA, and sleep [90,95,96]. Furthermore, most studies in our review examined the immediate postintervention effect. Consequently, insights into the enduring nature of alterations in 24-hour movement behaviors remain elusive. Further studies should include long-term follow-up assessments. In addition, it would be interesting to obtain more insights into the feasibility of incorporating wearable devices and apps into the design of eHealth interventions. This information could inform the design of wearables and apps that effectively enhance PA, diminish sedentary time, and enhance sleep, thereby maximizing their impact on public health. Moreover, the overall quality of the interventions was suboptimal, lacking thorough descriptions or proper execution in areas such as randomization, blinded outcome assessment, valid measurement of 24-hour movement behaviors, and adjusted differences between groups. In our meta-analysis, we observed that lower-quality studies exhibited a more pronounced positive impact on the targeted outcomes. Thus, it is essential to interpret the results cautiously, recognizing that there could be an overestimation of the effect of eHealth interventions in studies of lower quality owing to potential bias. This mirrors the findings from previous reviews on eHealth childhood PA [53] and behavior change interventions among adolescents [45].

Strengths and Limitations

This systematic review has some strengths. First, this study is the first meta-analysis to quantitatively assess the effects of previously conducted RCTs using eHealth interventions on 24-hour movement behaviors in preschoolers. Second, the review was conducted rigorously, encompassing comprehensive terms and using an extensive systematic search strategy. We focused on robust evidence from RCT studies, assessed the quality using the GRADE approach, and adhered to a preregistered protocol. This meticulous approach reduces the heterogeneity and provides a more precise estimation of the effects.

Nonetheless, several limitations of our study should be noted. First, the quality of the studies included in this review was generally low and lacked rigorous study designs. Second, the small number of studies discerned over the decade spanned by this meta-analysis underscores the nascent state of this research

```
https://www.jmir.org/2024/1/e52905
```

domain, even considering significant technological advancements and their widespread acceptance. Third, although we systematically screened relevant electronic databases to identify studies, the search was restricted to studies published in English. Finally, the lack of evidence regarding sustained effects beyond the immediate postintervention period underscores the need for extended follow-up. Future studies should strive to elucidate strategies for maintaining the intervention effects over the preschooler's trajectory.

Future Research and Implications

This study highlights the significant avenues for future research. First, further research is warranted to develop eHealth interventions that yield larger effect sizes and higher quality, specifically in identifying effective 24-hour movement behaviors. It is worth noting that none of the eligible eHealth interventions addressed the comprehensive integration of 24-hour movement behaviors in preschoolers, despite the increasing recognition of the interdependence between PA, SB), and sleep. Second, many studies were conducted in Western and high-income countries, prompting the need for further exploration of the effectiveness of eHealth behavior change interventions in other country settings. Third, our study's focus was primarily on the quantitative aspects of 24-hour movement behaviors, warranting future studies to also delve into the qualitative facets, such as motor skills and sleep quality. In addition, it is crucial to recognize the pivotal role of objective measurement tools in comprehending movement behaviors among young children. Given the sporadic and unstructured nature of preschoolers' activities, it becomes challenging for parents and teachers to accurately discern shifts in MVPA and SB, even if they have occurred. This highlights the importance of using objective measurement tools for precise insights into these behaviors. Finally, future research in this field should prioritize broadening the focus and incorporate additional dimensions, such as physical, affective, and cognitive indicators. This approach may promote the holistic development of young children and contribute to advancements in the field of health outcomes. By considering these dimensions, researchers can also gain a comprehensive understanding of the various factors that influence children's overall well-being and physical literacy development.

Given the multifaceted nature of intervention moderators, further research is warranted to establish optimal patterns of daily movement behaviors and to gain deeper insights into the mechanisms underlying change when addressing the amalgamation of 24-hour movement behaviors in preschoolers. Indeed, future interventions should also draw from the effective behavior change techniques used in single-behavior eHealth interventions and apply them to interventions targeting multiple movement behaviors. Moreover, collaborative healthy engagement with parents and teachers throughout both the developmental and implementation phases of these interventions will play a pivotal role in their success. In addition, capitalizing on emerging and novel technologies may offer a valuable avenue to enhance the effectiveness and feasibility of these interventions.

```
XSL•FO
RenderX
```

Conclusions

The findings suggest that eHealth interventions may hold promise in improving 24-hour movement behaviors, particularly by increasing PA, improving sleep duration, and reducing sedentary time among preschoolers. However, these effects were relatively modest and transient and were observed primarily immediately after the intervention. Furthermore, the overall quality of the evidence was rated as moderate to low. As a result, there is a pressing need for rigorous and high-quality research endeavors to develop eHealth interventions capable of effectively enhancing both the quantity and quality of 24-hour movement behaviors simultaneously. These interventions should strive to maintain their effects over extended periods.

Acknowledgments

The authors of this study would like to express their sincere gratitude to the authors who responded to their emails and generously provided detailed information and data regarding their studies. Their cooperation has been instrumental in advancing this study.

Data Availability

The data sets generated during and analyzed during this study are available from the corresponding author on reasonable request.

Authors' Contributions

SJ drafted the manuscript. SJ, ASH, and JYYN were responsible for the concept and design of the study. SJ and BP screened all abstracts full texts, extracted all data, performed the risk of bias, and conducted the quality assessment. SJ performed the statistical analyses. SJ, JYYN, KHC, and ASH critically revised the manuscript for important intellectual content. All authors participated in developing the review's methodology, contributed to multiple manuscript drafts, and gave their approval for the final version.

Conflicts of Interest

None declared.

Multimedia Appendix 1

Eligibility criteria for study inclusion. [DOCX File, 15 KB-Multimedia Appendix 1]

Multimedia Appendix 2

Search strategy. [DOCX File , 32 KB-Multimedia Appendix 2]

Multimedia Appendix 3

Missing data processing. [DOCX File , 22 KB-Multimedia Appendix 3]

Multimedia Appendix 4

Exclusion studies. [DOCX File , 27 KB-Multimedia Appendix 4]

Multimedia Appendix 5

PRISMA (Preferred Reporting Items for Systematic Reviews and Meta-Analyses) checklist. [DOCX File , 27 KB-Multimedia Appendix 5]

Multimedia Appendix 6

PRISMA (Preferred Reporting Items for Systematic Reviews and Meta-Analyses) abstract checklist. [DOC File, 21 KB-Multimedia Appendix 6]

Multimedia Appendix 7

Number of studies included per country and income economy. [DOCX File, <u>17 KB-Multimedia Appendix 7</u>]

Multimedia Appendix 8

Summary of intervention details in the included studies. [XLSX File (Microsoft Excel File), 14 KB-Multimedia Appendix 8]

Multimedia Appendix 9

Characteristics of the included studies including physical activity, sedentary behavior, and sleep outcomes. [XLSX File (Microsoft Excel File), 21 KB-Multimedia Appendix 9]

Multimedia Appendix 10

Forest plot of the mobile-based intervention intended to stop obesity in preschoolers (MINISTOP) results. [DOCX File , 552 KB-Multimedia Appendix 10]

Multimedia Appendix 11

Forest plots of the subgroup analyses of moderate to vigorous physical activity and sedentary behavior. [DOCX File, 3185 KB-Multimedia Appendix 11]

Multimedia Appendix 12

Sensitive analysis. [PDF File (Adobe PDF File), 568 KB-Multimedia Appendix 12]

Multimedia Appendix 13

Moderate to vigorous physical activity bias funnel. [PDF File (Adobe PDF File), 11 KB-Multimedia Appendix 13]

Multimedia Appendix 14

Sedentary behavior bias funnel. [PDF File (Adobe PDF File), 11 KB-Multimedia Appendix 14]

Multimedia Appendix 15

Risk of bias. [PDF File (Adobe PDF File), 1496 KB-Multimedia Appendix 15]

Multimedia Appendix 16

GRADE (Grading of Recommendations Assessment, Development, and Evaluation) assessment results. [XLSX File (Microsoft Excel File), 10 KB-Multimedia Appendix 16]

References

- 1. Shirazipour CH, Raines C, Diniz MA, Salvy SJ, Haile RW, Freedland SJ, et al. The 24-hour movement paradigm: an integrated approach to the measurement and promotion of daily activity in cancer clinical trials. Contemp Clin Trials Commun. Apr 2023;32:101081. [FREE Full text] [doi: 10.1016/j.conctc.2023.101081] [Medline: 36875555]
- 2. WHO guidelines on physical activity and sedentary behaviour. World Health Organization. 2020. URL: <u>https://www.who.int/publications/i/item/9789240015128</u> [accessed 2024-01-18]
- 3. Guidelines on physical activity, sedentary behaviour and sleep for children under 5 years of age. World Health Organization. 2019. URL: <u>https://iris.who.int/bitstream/handle/10665/311664/9789241550536-eng.pdf?sequence=1</u> [accessed 2024-01-18]
- 4. Kuzik N, Poitras VJ, Tremblay MS, Lee EY, Hunter S, Carson V. Systematic review of the relationships between combinations of movement behaviours and health indicators in the early years (0-4 years). BMC Public Health. Nov 20, 2017;17(Suppl 5):849. [FREE Full text] [doi: 10.1186/s12889-017-4851-1] [Medline: 29219071]
- Rollo S, Antsygina O, Tremblay MS. The whole day matters: understanding 24-hour movement guideline adherence and relationships with health indicators across the lifespan. J Sport Health Sci. Dec 2020;9(6):493-510. [FREE Full text] [doi: 10.1016/j.jshs.2020.07.004] [Medline: 32711156]
- Chaput JP, Gray CE, Poitras VJ, Carson V, Gruber R, Birken CS, et al. Systematic review of the relationships between sleep duration and health indicators in the early years (0-4 years). BMC Public Health. Nov 20, 2017;17(Suppl 5):855.
 [FREE Full text] [doi: 10.1186/s12889-017-4850-2] [Medline: 29219078]

- Hu R, Zheng H, Lu C. The association between sedentary screen time, non-screen-based sedentary time, and overweight in Chinese preschool children: a cross-sectional study. Front Pediatr. Dec 2021;9:767608. [FREE Full text] [doi: 10.3389/fped.2021.767608] [Medline: 35004541]
- McArthur BA, Volkova V, Tomopoulos S, Madigan S. Global prevalence of meeting screen time guidelines among children 5 years and younger: a systematic review and meta-analysis. JAMA Pediatr. Apr 01, 2022;176(4):373-383. [FREE Full text] [doi: 10.1001/jamapediatrics.2021.6386] [Medline: 35157028]
- da Costa BG, Chaput JP, Lopes MV, Malheiros LE, Silva KS. Movement behaviors and their association with depressive symptoms in Brazilian adolescents: a cross-sectional study. J Sport Health Sci. Mar 2022;11(2):252-259. [FREE Full text] [doi: 10.1016/j.jshs.2020.08.003] [Medline: 32791204]
- Del Pozo-Cruz B, Perales F, Parker P, Lonsdale C, Noetel M, Hesketh KD, et al. Joint physical-activity/screen-time trajectories during early childhood: socio-demographic predictors and consequences on health-related quality-of-life and socio-emotional outcomes. Int J Behav Nutr Phys Act. Jul 08, 2019;16(1):55. [FREE Full text] [doi: 10.1186/s12966-019-0816-3] [Medline: 31286983]
- Okely AD, Kariippanon KE, Guan H, Taylor EK, Suesse T, Cross PL, et al. Global effect of COVID-19 pandemic on physical activity, sedentary behaviour and sleep among 3- to 5-year-old children: a longitudinal study of 14 countries. BMC Public Health. May 17, 2021;21(1):940. [FREE Full text] [doi: 10.1186/s12889-021-10852-3] [Medline: 34001086]
- Okely AD, Reilly JJ, Tremblay MS, Kariippanon KE, Draper CE, El Hamdouchi A, et al. Cross-sectional examination of 24-hour movement behaviours among 3- and 4-year-old children in urban and rural settings in low-income, middle-income and high-income countries: the SUNRISE study protocol. BMJ Open. Oct 25, 2021;11(10):e049267. [FREE Full text] [doi: 10.1136/bmjopen-2021-049267] [Medline: 34697112]
- 13. Tucker P. The physical activity levels of preschool-aged children: a systematic review. Early Child Res Q. Oct 2008;23(4):547-558. [FREE Full text] [doi: 10.1016/j.ecresq.2008.08.005]
- 14. Feng J, Zheng C, Sit CH, Reilly JJ, Huang WY. Associations between meeting 24-hour movement guidelines and health in the early years: a systematic review and meta-analysis. J Sports Sci. Nov 28, 2021;39(22):2545-2557. [FREE Full text] [doi: 10.1080/02640414.2021.1945183] [Medline: 34176439]
- Feng J, Huang WY, Reilly JJ, Wong SH. Compliance with the WHO 24-h movement guidelines and associations with body weight status among preschool children in Hong Kong. Appl Physiol Nutr Metab. Oct 2021;46(10):1273-1278. [FREE Full text] [doi: 10.1139/apnm-2020-1035] [Medline: 33945770]
- Rodriguez-Ayllon M, Cadenas-Sánchez C, Estévez-López F, Muñoz NE, Mora-Gonzalez J, Migueles JH, et al. Role of physical activity and sedentary behavior in the mental health of preschoolers, children and adolescents: a systematic review and meta-analysis. Sports Med. Sep 16, 2019;49(9):1383-1410. [doi: 10.1007/s40279-019-01099-5] [Medline: 30993594]
- 17. Gao Z, Lee JE, Zeng N, Pope ZC, Zhang Y, Li X. Home-based exergaming on preschoolers' energy expenditure, cardiovascular fitness, body mass index and cognitive flexibility: a randomized controlled trial. J Clin Med. Oct 21, 2019;8(10):1745. [FREE Full text] [doi: 10.3390/jcm8101745] [Medline: 31640158]
- Wong RS, Tung KT, Chan BN, Ho FK, Rao N, Chan KL, et al. Early-life activities mediate the association between family socioeconomic status in early childhood and physical fitness in early adolescence. Sci Rep. Jan 07, 2022;12(1):81. [FREE Full text] [doi: 10.1038/s41598-021-03883-8] [Medline: 34996964]
- Zeng N, Ayyub M, Sun H, Wen X, Xiang P, Gao Z. Effects of physical activity on motor skills and cognitive development in early childhood: a systematic review. Biomed Res Int. 2017;2017:2760716. [FREE Full text] [doi: 10.1155/2017/2760716] [Medline: 29387718]
- Carson V, Hunter S, Kuzik N, Wiebe SA, Spence JC, Friedman A, et al. Systematic review of physical activity and cognitive development in early childhood. J Sci Med Sport. Jul 2016;19(7):573-578. [doi: <u>10.1016/j.jsams.2015.07.011</u>] [Medline: <u>26197943</u>]
- 21. Talarico R, Janssen I. Compositional associations of time spent in sleep, sedentary behavior and physical activity with obesity measures in children. Int J Obes (Lond). Aug 2018;42(8):1508-1514. [doi: 10.1038/s41366-018-0053-x] [Medline: 29568110]
- 22. Cliff DP, McNeill J, Vella SA, Howard SJ, Santos R, Batterham M, et al. Adherence to 24-hour movement guidelines for the early years and associations with social-cognitive development among Australian preschool children. BMC Public Health. Nov 20, 2017;17(Suppl 5):857. [FREE Full text] [doi: 10.1186/s12889-017-4858-7] [Medline: 29219104]
- 23. Christian H, Murray K, Trost SG, Schipperijn J, Trapp G, Maitland C, et al. Meeting the Australian 24-hour movement guidelines for the early years is associated with better social-emotional development in preschool boys. Prev Med Rep. Jun 2022;27:101770. [FREE Full text] [doi: 10.1016/j.pmedr.2022.101770] [Medline: 35321215]
- 24. Guerlich K, Avraam D, Cadman T, Calas L, Charles MA, Elhakeem A, et al. Sleep duration in preschool age and later behavioral and cognitive outcomes: an individual participant data meta-analysis in five European cohorts. Eur Child Adolesc Psychiatry. Jan 2024;33(1):167-177. [doi: 10.1007/s00787-023-02149-0] [Medline: 36749392]
- Johnstone A, Hughes AR, Martin A, Reilly JJ. Utilising active play interventions to promote physical activity and improve fundamental movement skills in children: a systematic review and meta-analysis. BMC Public Health. Jun 26, 2018;18(1):789.
 [FREE Full text] [doi: 10.1186/s12889-018-5687-z] [Medline: 29940923]

- 26. Lee AM, Chavez S, Bian J, Thompson LA, Gurka MJ, Williamson VG, et al. Efficacy and effectiveness of mobile health technologies for facilitating physical activity in adolescents: scoping review. JMIR Mhealth Uhealth. Feb 12, 2019;7(2):e11847. [FREE Full text] [doi: 10.2196/11847] [Medline: 30747716]
- Morgan EH, Schoonees A, Sriram U, Faure M, Seguin-Fowler RA. Caregiver involvement in interventions for improving children's dietary intake and physical activity behaviors. Cochrane Database Syst Rev. Jan 05, 2020;1(1):CD012547. [FREE Full text] [doi: 10.1002/14651858.CD012547.pub2] [Medline: 31902132]
- 28. Hammersley ML, Wyse RJ, Jones RA, Okely AD, Wolfenden L, Eckermann S, et al. Telephone and web-based delivery of healthy eating and active living interventions for parents of children aged 2 to 6 years: mixed methods process evaluation of the time for healthy habits translation trial. J Med Internet Res. May 26, 2022;24(5):e35771. [FREE Full text] [doi: 10.2196/35771] [Medline: 35616994]
- 29. Gordon ES, Tucker P, Burke SM, Carron AV. Effectiveness of physical activity interventions for preschoolers: a meta-analysis. Res Q Exerc Sport. Sep 2013;84(3):287-294. [doi: 10.1080/02701367.2013.813894] [Medline: 24261007]
- 30. Fangupo LJ, Haszard JJ, Reynolds AN, Lucas AW, McIntosh DR, Richards R, et al. Do sleep interventions change sleep duration in children aged 0-5 years? A systematic review and meta-analysis of randomised controlled trials. Sleep Med Rev. Oct 2021;59:101498. [FREE Full text] [doi: 10.1016/j.smrv.2021.101498] [Medline: 34029803]
- Downing KL, Hnatiuk JA, Hinkley T, Salmon J, Hesketh KD. Interventions to reduce sedentary behaviour in 0-5-year-olds: a systematic review and meta-analysis of randomised controlled trials. Br J Sports Med. Mar 06, 2018;52(5):314-321.
 [FREE Full text] [doi: 10.1136/bjsports-2016-096634] [Medline: 29449219]
- 32. Oh H, Rizo C, Enkin M, Jadad A. What is eHealth (3): a systematic review of published definitions. J Med Internet Res. Feb 24, 2005;7(1):e1. [FREE Full text] [doi: 10.2196/jmir.7.1.e1] [Medline: 15829471]
- 33. Boogerd EA, Arts T, Engelen LJ, van de Belt TH. "What is eHealth": time for an update? JMIR Res Protoc. Mar 12, 2015;4(1):e29. [FREE Full text] [doi: 10.2196/resprot.4065] [Medline: 25768939]
- Liu S, Li J, Wan DY, Li R, Qu Z, Hu Y, et al. Effectiveness of eHealth self-management interventions in patients with heart failure: systematic review and meta-analysis. J Med Internet Res. Sep 26, 2022;24(9):e38697. [FREE Full text] [doi: 10.2196/38697] [Medline: <u>36155484</u>]
- 35. Brown HE, Atkin AJ, Panter J, Wong G, Chinapaw MJ, van Sluijs EM. Family-based interventions to increase physical activity in children: a systematic review, meta-analysis and realist synthesis. Obes Rev. Apr 2016;17(4):345-360. [FREE Full text] [doi: 10.1111/obr.12362] [Medline: 26756281]
- He Z, Wu H, Yu F, Fu J, Sun S, Huang T, et al. Effects of smartphone-based interventions on physical activity in children and adolescents: systematic review and meta-analysis. JMIR Mhealth Uhealth. Feb 01, 2021;9(2):e22601. [FREE Full text] [doi: 10.2196/22601] [Medline: 33522980]
- Bonvicini L, Pingani I, Venturelli F, Patrignani N, Bassi MC, Broccoli S, et al. Effectiveness of mobile health interventions targeting parents to prevent and treat childhood obesity: systematic review. Prev Med Rep. Oct 2022;29:101940. [FREE Full text] [doi: 10.1016/j.pmedr.2022.101940] [Medline: 36161123]
- Western MJ, Armstrong ME, Islam I, Morgan K, Jones UF, Kelson MJ. The effectiveness of digital interventions for increasing physical activity in individuals of low socioeconomic status: a systematic review and meta-analysis. Int J Behav Nutr Phys Act. Nov 09, 2021;18(1):148. [FREE Full text] [doi: 10.1186/s12966-021-01218-4] [Medline: 34753490]
- 39. Lau PW, Lau EY, Wong DP, Ransdell L. A systematic review of information and communication technology-based interventions for promoting physical activity behavior change in children and adolescents. J Med Internet Res. Jul 13, 2011;13(3):e48. [FREE Full text] [doi: 10.2196/jmir.1533] [Medline: 21749967]
- 40. Rose T, Barker M, Maria Jacob C, Morrison L, Lawrence W, Strömmer S, et al. A systematic review of digital interventions for improving the diet and physical activity behaviors of adolescents. J Adolesc Health. Dec 2017;61(6):669-677. [FREE Full text] [doi: 10.1016/j.jadohealth.2017.05.024] [Medline: 28822682]
- 41. Stephenson A, McDonough SM, Murphy MH, Nugent CD, Mair JL. Using computer, mobile and wearable technology enhanced interventions to reduce sedentary behaviour: a systematic review and meta-analysis. Int J Behav Nutr Phys Act. Aug 11, 2017;14(1):105. [FREE Full text] [doi: 10.1186/s12966-017-0561-4] [Medline: 28800736]
- 42. Yerrakalva D, Yerrakalva D, Hajna S, Griffin S. Effects of mobile health app interventions on sedentary time, physical activity, and fitness in older adults: systematic review and meta-analysis. J Med Internet Res. Nov 28, 2019;21(11):e14343. [FREE Full text] [doi: 10.2196/14343] [Medline: 31778121]
- 43. Duan Y, Shang B, Liang W, Du G, Yang M, Rhodes RE. Effects of eHealth-based multiple health behavior change interventions on physical activity, healthy diet, and weight in people with noncommunicable diseases: systematic review and meta-analysis. J Med Internet Res. Feb 22, 2021;23(2):e23786. [FREE Full text] [doi: 10.2196/23786] [Medline: 33616534]
- 44. Deng W, M J J van der Kleij R, Shen H, Wei J, Brakema EA, Guldemond N, et al. eHealth-based psychosocial interventions for adults with insomnia: systematic review and meta-analysis of randomized controlled trials. J Med Internet Res. Mar 14, 2023;25:e39250. [FREE Full text] [doi: 10.2196/39250] [Medline: 36917145]
- 45. Champion KE, Parmenter B, McGowan C, Spring B, Wafford QE, Gardner LA, et al. Health4Life team. Effectiveness of school-based eHealth interventions to prevent multiple lifestyle risk behaviours among adolescents: a systematic review

and meta-analysis. Lancet Digit Health. Sep 2019;1(5):e206-e221. [FREE Full text] [doi: 10.1016/S2589-7500(19)30088-3] [Medline: 33323269]

- 46. Johnson D, Deterding S, Kuhn KA, Staneva A, Stoyanov S, Hides L. Gamification for health and wellbeing: a systematic review of the literature. Internet Interv. Nov 2016;6:89-106. [FREE Full text] [doi: 10.1016/j.invent.2016.10.002] [Medline: 30135818]
- Kozak AT, Buscemi J, Hawkins MA, Wang ML, Breland JY, Ross KM, et al. Technology-based interventions for weight management: current randomized controlled trial evidence and future directions. J Behav Med. Feb 2017;40(1):99-111.
 [FREE Full text] [doi: 10.1007/s10865-016-9805-z] [Medline: 27783259]
- 48. Benzing V, Schmidt M. Exergaming for children and adolescents: strengths, weaknesses, opportunities and threats. J Clin Med. Nov 08, 2018;7(11):422. [FREE Full text] [doi: 10.3390/jcm7110422] [Medline: 30413016]
- 49. Ha AS, Jia J, Ng FF, Ng JY. Parent's physical literacy enhances children's values towards physical activity: a serial mediation model. Psychol Sport Exerc. Nov 2022;63:102297. [FREE Full text] [doi: 10.1016/j.psychsport.2022.102297]
- 50. Hammersley ML, Jones RA, Okely AD. Parent-focused childhood and adolescent overweight and obesity eHealth interventions: a systematic review and meta-analysis. J Med Internet Res. Jul 21, 2016;18(7):e203. [FREE Full text] [doi: 10.2196/jmir.5893] [Medline: 27443862]
- 51. Cornish K, Fox G, Fyfe T, Koopmans E, Pousette A, Pelletier CA. Understanding physical literacy in the context of health: a rapid scoping review. BMC Public Health. Oct 19, 2020;20(1):1569. [FREE Full text] [doi: 10.1186/s12889-020-09583-8] [Medline: 33076887]
- 52. Ha AS, He Q, Lubans DR, Chan CH, Ng JY. Parent-focused online intervention to promote parents' physical literacy and support children's physical activity: results from a quasi-experimental trial. BMC Public Health. Jul 12, 2022;22(1):1330. [FREE Full text] [doi: 10.1186/s12889-022-13739-z] [Medline: 35820873]
- Swindle T, Poosala AB, Zeng N, Børsheim E, Andres A, Bellows LL. Digital intervention strategies for increasing physical activity among preschoolers: systematic review. J Med Internet Res. Jan 11, 2022;24(1):e28230. [FREE Full text] [doi: 10.2196/28230] [Medline: 35014962]
- 54. International early learning and child well-being study. Organisation for Economic Co-operation and Development. 2020. URL: <u>https://www.oecd.org/education/school/early-learning-and-child-well-being-study/</u> [accessed 2024-01-18]
- Kabali HK, Irigoyen MM, Nunez-Davis R, Budacki JG, Mohanty SH, Leister KP, et al. Exposure and use of mobile media devices by young children. Pediatrics. Dec 2015;136(6):1044-1050. [doi: <u>10.1542/peds.2015-2151</u>] [Medline: <u>26527548</u>]
- 56. McCloskey ML, Thompson DA, Chamberlin B, Clark L, Johnson SL, Bellows LL. Mobile device use among rural, low-income families and the feasibility of an app to encourage preschoolers' physical activity: qualitative study. JMIR Pediatr Parent. Dec 06, 2018;1(2):e10858. [FREE Full text] [doi: 10.2196/10858] [Medline: 31518295]
- 57. Page MJ, McKenzie JE, Bossuyt PM, Boutron I, Hoffmann TC, Mulrow CD, et al. The PRISMA 2020 statement: an updated guideline for reporting systematic reviews. BMJ. Mar 29, 2021;372:n71. [FREE Full text] [doi: 10.1136/bmj.n71] [Medline: 33782057]
- 58. Liberati A, Altman DG, Tetzlaff J, Mulrow C, Gøtzsche PC, Ioannidis JP, et al. The PRISMA statement for reporting systematic reviews and meta-analyses of studies that evaluate healthcare interventions: explanation and elaboration. BMJ. Jul 21, 2009;339(jul21 1):b2700. [FREE Full text] [doi: 10.1136/bmj.b2700] [Medline: 19622552]
- 59. Alexandrou C, Henriksson H, Henström M, Henriksson P, Delisle Nyström C, Bendtsen M, et al. Effectiveness of a smartphone app (MINISTOP 2.0) integrated in primary child health care to promote healthy diet and physical activity behaviors and prevent obesity in preschool-aged children: randomized controlled trial. Int J Behav Nutr Phys Act. Feb 21, 2023;20(1):22. [FREE Full text] [doi: 10.1186/s12966-023-01405-5] [Medline: 36810069]
- 60. Delisle Nyström C, Sandin S, Henriksson P, Henriksson H, Maddison R, Löf M. A 12-month follow-up of a mobile-based (mHealth) obesity prevention intervention in pre-school children: the MINISTOP randomized controlled trial. BMC Public Health. May 24, 2018;18(1):658. [FREE Full text] [doi: 10.1186/s12889-018-5569-4] [Medline: 29793467]
- Nyström CD, Sandin S, Henriksson P, Henriksson H, Trolle-Lagerros Y, Larsson C, et al. Mobile-based intervention intended to stop obesity in preschool-aged children: the MINISTOP randomized controlled trial. Am J Clin Nutr. Jun 2017;105(6):1327-1335. [FREE Full text] [doi: 10.3945/ajcn.116.150995] [Medline: 28446496]
- 62. Higgins JP, Thomas J, Chandler J, Cumpston M, Li T, Page MJ, et al. Cochrane Handbook for Systematic Reviews of Interventions. Hoboken, NJ. John Wiley & Sons; 2019.
- 63. Sterne JA, Savović J, Page MJ, Elbers RG, Blencowe NS, Boutron I, et al. RoB 2: a revised tool for assessing risk of bias in randomised trials. BMJ. Aug 28, 2019;366:14898. [FREE Full text] [doi: 10.1136/bmj.14898] [Medline: 31462531]
- 64. Balduzzi S, Rücker G, Schwarzer G. How to perform a meta-analysis with R: a practical tutorial. Evid Based Ment Health. Nov 28, 2019;22(4):153-160. [FREE Full text] [doi: 10.1136/ebmental-2019-300117] [Medline: 31563865]
- IntHout J, Ioannidis JP, Borm GF. The Hartung-Knapp-Sidik-Jonkman method for random effects meta-analysis is straightforward and considerably outperforms the standard DerSimonian-Laird method. BMC Med Res Methodol. Feb 18, 2014;14:25. [FREE Full text] [doi: 10.1186/1471-2288-14-25] [Medline: 24548571]
- 66. Ferguson T, Olds T, Curtis R, Blake H, Crozier AJ, Dankiw K, et al. Effectiveness of wearable activity trackers to increase physical activity and improve health: a systematic review of systematic reviews and meta-analyses. Lancet Digit Health. Aug 2022;4(8):e615-e626. [FREE Full text] [doi: 10.1016/S2589-7500(22)00111-X] [Medline: 35868813]

- Ho RS, Chan EK, Liu KK, Wong SH. Active video game on children and adolescents' physical activity and weight management: a network meta-analysis. Scand J Med Sci Sports. Aug 2022;32(8):1268-1286. [doi: 10.1111/sms.14176] [Medline: 35485251]
- 68. Egger M, Davey Smith G, Schneider M, Minder C. Bias in meta-analysis detected by a simple, graphical test. BMJ. Sep 13, 1997;315(7109):629-634. [FREE Full text] [doi: 10.1136/bmj.315.7109.629] [Medline: 9310563]
- 69. Guyatt GH, Oxman AD, Kunz R, Vist GE, Falck-Ytter Y, Schünemann HJ, et al. GRADE Working Group. What is "quality of evidence" and why is it important to clinicians? BMJ. May 03, 2008;336(7651):995-998. [FREE Full text] [doi: 10.1136/bmj.39490.551019.BE] [Medline: 18456631]
- Guyatt GH, Oxman AD, Vist GE, Kunz R, Falck-Ytter Y, Alonso-Coello P, et al. GRADE Working Group. GRADE: an emerging consensus on rating quality of evidence and strength of recommendations. BMJ. Apr 26, 2008;336(7650):924-926.
 [FREE Full text] [doi: 10.1136/bmj.39489.470347.AD] [Medline: 18436948]
- 71. Garrison MM, Christakis DA. The impact of a healthy media use intervention on sleep in preschool children. Pediatrics. Sep 2012;130(3):492-499. [FREE Full text] [doi: 10.1542/peds.2011-3153] [Medline: 22869826]
- Sun A, Cheng J, Bui Q, Liang Y, Ng T, Chen JL. Home-based and technology-centered childhood obesity prevention for Chinese mothers with preschool-aged children. J Transcult Nurs. Nov 08, 2017;28(6):616-624. [doi: 10.1177/1043659617719139] [Medline: 28826348]
- 73. Fu Y, Burns RD, Constantino N, Zhang P. Differences in step counts, motor competence, and enjoyment between an exergaming group and a non-exergaming group. Games Health J. Oct 2018;7(5):335-340. [doi: <u>10.1089/g4h.2017.0188</u>] [Medline: <u>29989430</u>]
- 74. Trost SG, Brookes DS. Effectiveness of a novel digital application to promote fundamental movement skills in 3- to 6-year-old children: a randomized controlled trial. J Sports Sci. Feb 27, 2021;39(4):453-459. [doi: 10.1080/02640414.2020.1826657] [Medline: 32985373]
- 75. Yarımkaya E, Esentürk OK, İlhan EL, Karasu N. A WhatsApp-delivered intervention to promote physical activity in young children with autism spectrum disorder. Int J Dev Disabil. Feb 18, 2022;68(5):732-743. [FREE Full text] [doi: 10.1080/20473869.2021.1887436] [Medline: 36210901]
- 76. Haines J, McDonald J, O'Brien A, Sherry B, Bottino CJ, Schmidt ME, et al. Healthy habits, happy homes: randomized trial to improve household routines for obesity prevention among preschool-aged children. JAMA Pediatr. Nov 01, 2013;167(11):1072-1079. [doi: 10.1001/jamapediatrics.2013.2356] [Medline: 24019074]
- 77. Barkin SL, Heerman WJ, Sommer EC, Martin NC, Buchowski MS, Schlundt D, et al. Effect of a behavioral intervention for underserved preschool-age children on change in body mass index: a randomized clinical trial. JAMA. Aug 07, 2018;320(5):450-460. [FREE Full text] [doi: 10.1001/jama.2018.9128] [Medline: 30088008]
- 78. Byun W, Lau EY, Brusseau TA. Feasibility and effectiveness of a wearable technology-based physical activity intervention in preschoolers: a pilot study. Int J Environ Res Public Health. Aug 23, 2018;15(9):1821. [FREE Full text] [doi: 10.3390/ijerph15091821] [Medline: 30142911]
- 79. Downing KL, Salmon J, Hinkley T, Hnatiuk JA, Hesketh KD. Feasibility and efficacy of a parent-focused, text message-delivered intervention to reduce sedentary behavior in 2- to 4-year-old children (mini movers): pilot randomized controlled trial. JMIR Mhealth Uhealth. Feb 09, 2018;6(2):e39. [FREE Full text] [doi: 10.2196/mhealth.8573] [Medline: 29426816]
- Ling J, Robbins LB, Zhang N, Kerver JM, Lyons H, Wieber N, et al. Using Facebook in a healthy lifestyle intervention: feasibility and preliminary efficacy. West J Nurs Res. Dec 09, 2018;40(12):1818-1842. [doi: <u>10.1177/0193945918756870</u>] [Medline: <u>29421989</u>]
- 81. Yoong SL, Grady A, Stacey F, Polimeni M, Clayton O, Jones J, et al. A pilot randomized controlled trial examining the impact of a sleep intervention targeting home routines on young children's (3-6 years) physical activity. Pediatr Obes. Apr 11, 2019;14(4):e12481. [doi: 10.1111/ijpo.12481] [Medline: 30417593]
- Andersen E, Øvreås S, Jørgensen KA, Borch-Jenssen J, Moser T. Children's physical activity level and sedentary behaviour in Norwegian early childhood education and care: effects of a staff-led cluster-randomised controlled trial. BMC Public Health. Nov 04, 2020;20(1):1651. [FREE Full text] [doi: 10.1186/s12889-020-09725-y] [Medline: 33148218]
- Hoffman JA, Schmidt EM, Arguello DJ, Eyllon MN, Castaneda-Sceppa C, Cloutier G, et al. Online preschool teacher training to promote physical activity in young children: a pilot cluster randomized controlled trial. Sch Psychol. Mar 2020;35(2):118-127. [doi: <u>10.1037/spq0000349</u>] [Medline: <u>31916788</u>]
- 84. Marsh S, Taylor R, Galland B, Gerritsen S, Parag V, Maddison R. Results of the 3 Pillars Study (3PS), a relationship-based programme targeting parent-child interactions, healthy lifestyle behaviours, and the home environment in parents of preschool-aged children: a pilot randomised controlled trial. PLoS One. Sep 17, 2020;15(9):e0238977. [FREE Full text] [doi: 10.1371/journal.pone.0238977] [Medline: 32941530]
- 85. Zeng N, Lee JE, Gao Z. Effects of home-based exergaming on preschool children's cognition, sedentary behavior, and physical activity: a randomized crossover trial. Brain Behav Immun Integr. Jan 2023;1:100002. [FREE Full text] [doi: 10.1016/j.bbii.2023.100002]

- Sterne JA, Sutton AJ, Ioannidis JP, Terrin N, Jones DR, Lau J, et al. Recommendations for examining and interpreting funnel plot asymmetry in meta-analyses of randomised controlled trials. BMJ. Jul 22, 2011;343(jul22 1):d4002. [doi: 10.1136/bmj.d4002] [Medline: 21784880]
- Hnatiuk JA, Brown HE, Downing KL, Hinkley T, Salmon J, Hesketh KD. Interventions to increase physical activity in children 0-5 years old: a systematic review, meta-analysis and realist synthesis. Obes Rev. Jan 2019;20(1):75-87. [FREE Full text] [doi: 10.1111/obr.12763] [Medline: 30257277]
- Wu CC, Huang CW, Wang YC, Islam MM, Kung WM, Weng YC, et al. mHealth research for weight loss, physical activity, and sedentary behavior: bibliometric analysis. J Med Internet Res. Jun 08, 2022;24(6):e35747. [FREE Full text] [doi: 10.2196/35747] [Medline: 35675126]
- Zhang J, Yang SX, Wang L, Han LH, Wu XY. The influence of sedentary behaviour on mental health among children and adolescents: a systematic review and meta-analysis of longitudinal studies. J Affect Disord. Jun 01, 2022;306:90-114.
 [FREE Full text] [doi: 10.1016/j.jad.2022.03.018] [Medline: 35304232]
- 90. Cliff DP, Hesketh KD, Vella SA, Hinkley T, Tsiros MD, Ridgers ND, et al. Objectively measured sedentary behaviour and health and development in children and adolescents: systematic review and meta-analysis. Obes Rev. Apr 2016;17(4):330-344. [doi: 10.1111/obr.12371] [Medline: 26914664]
- 91. Kelishadi R, Azizi-Soleiman F. Controlling childhood obesity: a systematic review on strategies and challenges. J Res Med Sci. Oct 2014;19(10):993-1008. [FREE Full text] [Medline: 25538786]
- 92. Marsh S, Foley LS, Wilks DC, Maddison R. Family-based interventions for reducing sedentary time in youth: a systematic review of randomized controlled trials. Obes Rev. Feb 2014;15(2):117-133. [doi: 10.1111/obr.12105] [Medline: 24102891]
- 93. Neville RD, Lakes KD, Hopkins WG, Tarantino G, Draper CE, Beck R, et al. Global changes in child and adolescent physical activity during the COVID-19 pandemic: a systematic review and meta-analysis. JAMA Pediatr. Sep 01, 2022;176(9):886-894. [FREE Full text] [doi: 10.1001/jamapediatrics.2022.2313] [Medline: 35816330]
- 94. Teesson M, Champion KE, Newton NC, Kay-Lambkin F, Chapman C, Thornton L, et al. Health4Life Team. Study protocol of the Health4Life initiative: a cluster randomised controlled trial of an eHealth school-based program targeting multiple lifestyle risk behaviours among young Australians. BMJ Open. Jul 13, 2020;10(7):e035662. [FREE Full text] [doi: 10.1136/bmjopen-2019-035662] [Medline: 32665344]
- 95. Chastin SF, Palarea-Albaladejo J, Dontje ML, Skelton DA. Combined effects of time spent in physical activity, sedentary behaviors and sleep on obesity and cardio-metabolic health markers: a novel compositional data analysis approach. PLoS One. 2015;10(10):e0139984. [FREE Full text] [doi: 10.1371/journal.pone.0139984] [Medline: 26461112]
- 96. Chong KH, Parrish AM, Cliff DP, Dumuid D, Okely AD. Changes in 24-hour movement behaviours during the transition from primary to secondary school among Australian children. Eur J Sport Sci. Aug 02, 2022;22(8):1276-1286. [FREE Full text] [doi: 10.1080/17461391.2021.1903562] [Medline: 33719925]

Abbreviations

GRADE: Grading of Recommendations Assessment, Development, and Evaluation MINISTOP: mobile-based intervention intended to stop obesity in preschoolers
MVPA: moderate to vigorous physical activity
PA: physical activity
PRISMA: Preferred Reporting Items for Systematic Reviews and Meta-Analyses
RCT: randomized controlled trial
ROB: risk of bias
SB: sedentary behavior
WHO: World Health Organization

Edited by T de Azevedo Cardoso; submitted 19.09.23; peer-reviewed by W Liang, M Zhou, Y Zhang, EJ Buckler; comments to author 11.10.23; revised version received 04.11.23; accepted 18.01.24; published 21.02.24

<u>Please cite as:</u> Jiang S, Ng JYY, Chong KH, Peng B, Ha AS Effects of eHealth Interventions on 24-Hour Movement Behaviors Among Preschoolers: Systematic Review and Meta-Analysis J Med Internet Res 2024;26:e52905 URL: <u>https://www.jmir.org/2024/1/e52905</u> doi: <u>10.2196/52905</u> PMID:

©Shan Jiang, Johan Y Y Ng, Kar Hau Chong, Bo Peng, Amy S Ha. Originally published in the Journal of Medical Internet Research (https://www.jmir.org), 21.02.2024. This is an open-access article distributed under the terms of the Creative Commons Attribution License (https://creativecommons.org/licenses/by/4.0/), which permits unrestricted use, distribution, and reproduction in any medium, provided the original work, first published in the Journal of Medical Internet Research, is properly cited. The complete bibliographic information, a link to the original publication on https://www.jmir.org/, as well as this copyright and license information must be included.