Review

Time-Dependent Changes in Depressive Symptoms Among Control Participants in Digital-Based Psychological Intervention Studies: Meta-analysis of Randomized Controlled Trials

Alan CY Tong, BPsySc, MPsyMed; Florence SY Ho, BSSc; Owen HH Chu, BSSc; Winnie WS Mak, PhD Department of Psychology, The Chinese University of Hong Kong, New Territories, Hong Kong

Corresponding Author: Winnie WS Mak, PhD Department of Psychology The Chinese University of Hong Kong Rm 354, Sino Building New Territories Hong Kong Phone: 852 39436577 Fax: 852 26035019 Email: wwsmak@cuhk.edu.hk

Abstract

Background: Digital-based psychological interventions (DPIs) have been shown to be efficacious in many randomized controlled trials (RCTs) in dealing with depression in adults. However, the effects of control comparators in these DPI studies have been largely overlooked, and they may vary in their effects on depression management.

Objective: This meta-analytical study aimed to provide a quantitative estimate of the within-subject effects of control groups across different time intervals and explore the moderating effects of control types and symptom severity at baseline.

Methods: A systematic literature search was conducted in late September 2021 on selected electronic databases: PubMed; ProQuest; Web of Science; and the Ovid system with MEDLINE, PsycINFO, and Embase. The control conditions in 107 RCTs with a total of 11,803 adults with depressive symptoms were included in the meta-analysis, and effect sizes (Hedges g) were calculated using the standardized mean difference approach. Study quality was assessed using the Cochrane risk-of-bias tool for randomized trials version 2.

Results: The control conditions collectively yielded small to moderate effects in reducing depressive symptoms within 8 weeks since the baseline assessment (g=-0.358, 95% CI -0.434 to -0.281). The effects grew to moderate within 9 to 24 weeks (g=-0.549, 95% CI -0.638 to -0.460) and peaked at g=-0.810 (95% CI -0.950 to -0.670) between 25 and 48 weeks. The effects were maintained at moderate to large ranges (g=-0.769, 95% CI -1.041 to -0.498) beyond 48 weeks. The magnitude of the reduction differed across the types of control and severity of symptoms. Care as usual was the most powerful condition of all and produced a large effect (g=-0.950, 95% CI -1.161 to -0.739) in the medium term. The findings showed that waitlist controls also produced a significant symptomatic reduction in the short term (g=-0.291, 95% CI -0.478 to -0.104), refuting the previous suspicion of a nocebo effect. In addition, a large effect on depressive symptom reduction in the long term (g=-1.091, 95% CI -1.210 to -0.972) was noted among participants with severe levels of depressive symptoms at baseline.

Conclusions: This study provided evidence that depressive symptoms generally reduced over time among control conditions in research trials of DPIs. Given that different control conditions produce variable and significant levels of symptomatic reduction, future intervention trials must adopt an RCT design and should consider the contents of control treatments when investigating the efficacy of DPIs. The results of waitlist controls confirmed previous findings of spontaneous recovery among people with mild to moderate depressive symptoms in face-to-face studies. Researchers may adopt watchful waiting as participants wait for the availability of digital-based psychological services.

(J Med Internet Res 2023;25:e39029) doi: 10.2196/39029

KEYWORDS

RenderX

digital-based psychological intervention; control groups; meta-analysis; depression; depressive symptoms; mobile phone

Introduction

Digital-Based Psychological Interventions for Depression

Depressive disorders are among the most frequently occurring mental disorders, with a prevalence rate of 10.7% within a 12-month period [1]. They affect >280 million people worldwide [2] and are ranked fourth in terms of disease burden [3]. At the individual level, they have adverse effects on one's cognitive functioning, quality of life, mortality, and other health outcomes [4-6]. At the macro level, they have tremendous economic costs worldwide [7,8].

Psychological interventions, especially cognitive behavioral therapy (CBT), have demonstrated to be efficacious in treating depressive disorders [9-12]. They are not only as efficacious as antidepressant medications [13], but they are also preferred by people with depression [14]. Despite its demonstrated efficacy, the uptake of psychotherapy has been poor, with only 13.8% of those who experience mood disorders receiving psychological interventions [15]. With the emergence of digital-based psychotherapy may be expedited through access over the internet.

A psychological intervention is considered digital when technology is used in its delivery [16]. Although varying in forms, DPIs typically use a software program, website, or app to disseminate therapeutic contents displayed in texts, audios, or videos [17]. Although most modern DPIs run on the internet, offline interventions may also be considered digital whenever technology is involved, for example, a therapy program installed on a web-free computer or that runs on a CD-ROM [18]. Nonetheless, some DPIs would also come with human support, for instance, having clinicians to review homework assignments and provide feedback on users' progress [19].

DPIs have overcome major help-seeking barriers by reducing time and costs [20] and mitigating stigma through anonymity and privacy [21]. DPIs' effectiveness in treating common mental health conditions was found to be comparable with that of face-to-face psychological interventions [22,23]. Previous meta-analytic studies [24-27] have demonstrated their efficacy in alleviating depressive symptoms among adults when compared with a control group, with between-group effect sizes ranging from g=-0.41 to g=-0.90.

The Overlooked Value of Control Groups

Changes in depression during treatment can be attributed to at least 5 distinct sources of effects [28]. These include the treatment-specific effect, which is the net effectiveness of a treatment; the nonspecific treatment effects such as attention, support, and expectations of being treated; spontaneous remission; regression to the mean; and other treatment-unrelated factors. Unlike pharmacological trials, where blinding is relatively easy to carry out, participants in psychological intervention trials know immediately the results of assignment upon allocation. Any changes in the outcome can be regarded as a blend of true treatment effects and an array of other non-treatment-specific effects. In other words, a proportion of

```
https://www.jmir.org/2023/1/e39029
```

changes experienced by the clients or users during the therapy process may come from sources other than the designated treatment.

Ideally, randomized controlled trials (RCTs) that use adequate control conditions should have controlled for these nontreatment effects [29]. The established evidence we have today is largely generated by RCTs and has been consolidated in meta-analyses that focused on between-group effects comparing an intervention with a control group. In a recent meta-analysis, Moshe et al [27] found that the types of control conditions significantly moderated the effect sizes of DPIs, implying a therapeutic potential in these control conditions.

Previous Reviews on Control Groups

Mohr et al [30] conducted a comprehensive review of the control conditions in RCTs examining the efficacy of psychological treatments for depression. They found that the choice of control condition can have a very large impact on the outcome of a study. In general, studies that used a waitlist or treatment-as-usual control produced the largest between-group effect favoring the examined treatment, whereas those with no-treatment or pill or psychological placebo controls found moderate effects in active treatment conditions, and those with active controls found the least effects in active treatment conditions.

Cuijpers et al [31] attempted to estimate the effects of nontreatment factors in a meta-analysis by investigating the effects of face-to-face nondirective supportive therapy. They found that nearly one-third of the observed changes in depression could be attributed to spontaneous remission and nearly half of the contribution could be accounted for by nonspecific factors. Subsequently, in their meta-analysis investigating remission in people receiving face-to-face psychological treatment, they noted an 18% reduction in depression (Beck Depression Inventory-II) scores among people in the control conditions [32]. More recently, in light of the high heterogeneity of the commonly used care-as-usual (CAU) controls, Cuijpers et al [33] investigated the different categories of CAU and found that the effects of psychotherapies did not differ significantly across CAU variants.

Another meta-analytic study conducted by Whiteford et al [34] examined the probability of remission from untreated depression across 19 studies and reported a high rate of spontaneous remission (53% within 12 months) among participants in waitlists and primary care settings. It was noteworthy that Furukawa et al [35] compared waitlist, no-treatment, and psychological placebo controls with face-to-face CBT and also found that different control conditions lead to substantial but different treatment effect estimates. The waitlist was regarded by the authors as a "nocebo" condition given its inferiority as compared with the no-treatment controls, in which the participants do not expect to receive any active treatment after the study period is over.

Rationale and Research Questions

The aforementioned findings indicate a potential moderating effect of the control treatment on the reported effect sizes of face-to-face psychotherapies. Given that investigations have

XSL•FO RenderX

focused primarily on face-to-face psychotherapies, how control conditions perform in general in RCTs of DPIs has not been systematically investigated. In the past decade, the use of DPIs for health care has become a burgeoning area of investigation. A massive demand on the use of DPIs has been particularly evident since the COVID-19 pandemic lockdowns, when face-to-face services were stalled [36].

Participants who joined face-to-face psychotherapies might have had different demographic profiles and preferences from those who were willing to receive DPIs. The latest research on the digital divide has shown that digital use is greatly influenced by sociodemographic factors and lifestyle differences [37]. Thus, participants in DPI studies may represent a heterogeneous subgroup of individuals different from those who opt for face-to-face therapies. Updated insights into the characteristics of these individuals are warranted. Nevertheless, an in-depth understanding of how control conditions in RCTs of DPIs fare is necessary for researchers, practitioners, and consumers to evaluate the current evidence on DPIs.

This systematic review and meta-analysis aimed to investigate the possible effects of common control comparators in studies on DPIs for depression among adults. The primary objective of this meta-analytic review was to provide answers to the following research questions: (1) What are the sizes of the within-subject effects of the control conditions over time? (2) How do different types of control conditions differ in terms of time effects? and (3) How does baseline severity affect the change trajectory in control condition participants over time?

Methods

This study adhered to the PRISMA-P (Preferred Reporting Items for Systematic Review and Meta-Analysis Protocols) [38] and has been registered in PROSPERO (CRD42021261620).

Inclusion and Exclusion Criteria

This meta-analysis included studies that fulfilled the following criteria pertaining to *participants*, *intervention*, and *publication type*.

Participants

We included studies on adults with any severity of symptoms along the depressive disorder spectrum, ranging from a formal diagnosis of major depressive disorder or persistent depressive disorder to the presence of depressive episodes (major depressive episode) to elevated depressive symptoms. The exclusion criteria included being adolescents or children (aged <18 years) or older adults (aged >65 years) and having comorbid general medical conditions (eg, cancer and diabetes) and other psychiatric disorders (eg, posttraumatic stress disorder, bipolar disorder, and psychotic disorder) except for generalized anxiety disorder as it has been found to be highly comorbid with depression in the real world.

Intervention

We included RCTs in which the efficacy of a DPI treatment was compared with that of a control group. The operational definition of a DPI is a nonpharmacological therapeutic procedure that uses at least one therapeutic approach (eg, CBT, psychodynamic therapy, or positive psychology). The intervention must be non–face to face, delivered either through the internet using any device, including a computer, tablet, or smartphone, or offline via a computerized platform (eg, using a CD-ROM). Furthermore, we excluded studies that targeted changing participants' physical exercise, diet, or lifestyle purposefully. Studies solely with telephone support from a health care professional were also excluded as we did not consider the telephone as a form of technology, and therefore, it did not qualify for the operational definition of DPI in this study.

Publication Type

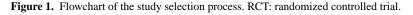
We included only peer-reviewed RCTs published in an English academic journal, excluding qualitative studies, dissertations, protocols, and review papers. For controlled trials comparing 2 active interventions, we checked whether the control group delivered the same intervention but in different formats (eg, internet-based CBT with vs without support). We excluded these studies if a stand-alone control group was not present. For nonprimary studies (eg, moderator analysis and economic analysis), we checked whether a record of change in depressive symptoms over time was available.

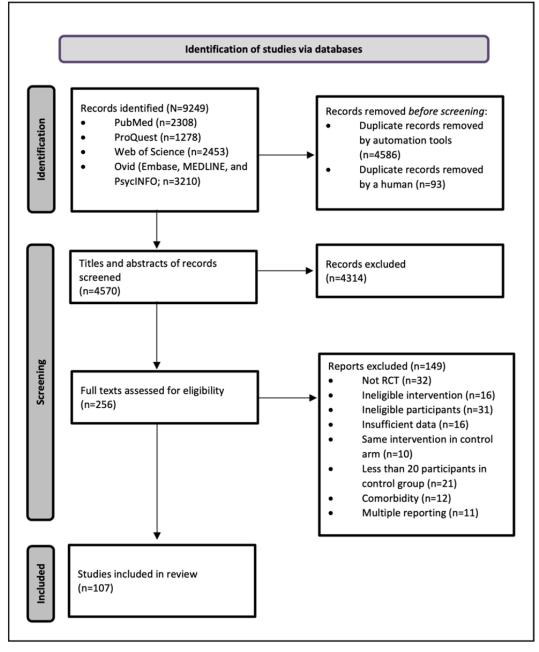
Study Identification

A systematic literature search was carried out on September 28, 2021, on selected electronic databases: PubMed; ProQuest; Web of Science; and the Ovid system with MEDLINE, PsycINFO, and Embase. Details of the search strategy are presented in Multimedia Appendix 1. This search strategy resulted in a total of 9249 titles and abstracts across the different databases. All search results were entered into Zotero (Corporation for Digital Scholarship), a reference manager for review and removal of duplicate citations [39]. After the removal of duplicates, a total of 49.41% (4570/9249) of the records were retained.

A total of 3 researchers (AT, FH, and OC) then screened the titles and abstracts to eliminate records that obviously did not meet the inclusion criteria (eg, studies with children or older persons, not related to depression, and not on DPIs). Excellent interrater reliability was established (intraclass correlation coefficient=0.964) between the 3 reviewers based on the first 2.19% (100/4570) of screened articles.

A total of 256 records that potentially met the inclusion criteria were identified, and the reviewers then read the full texts of these records to confirm their eligibility. Eventually, 41.8% (107/256) of these studies were left for data extraction. Figure 1 presents the PRISMA (Preferred Reporting Items for Systematic Reviews and Meta-Analyses) flowchart of the selection process.





Data Extraction and Coding

Participant characteristics in each study, including age, the percentage of female participants, and tertiary education, were recorded. The percentage of participants taking antidepressant medications at the time of the study and previous exposure to psychotherapy were also extracted.

In addition to the therapeutic approach (eg, CBT, psychodynamic therapy, or positive psychology) of the comparator intervention (in the intervention group), information related to the control group, including types (see detailed descriptions in the *Results* section), a description of the intervention received by the control participants, and the mode of delivery, was also extracted. In the event of studies having more than one control group (eg, a waitlist and an active control), we extracted both conditions as separate data as the results for these subsamples were considered to reflect the

outcomes of 2 studies. The time passed (in weeks) since the baseline assessment and the retention rate among the controlled participants at each assessment time point were also recorded.

The primary outcome of interest was the within-subject change in depressive symptoms over time. Wherever available, the observed means and SDs of depressive symptoms at baseline, postintervention measurement, and follow-ups were extracted. SEs were converted into SDs by multiplying the square root of the sample size. When the aforementioned information was not available, we checked whether effect sizes with CIs and mean changes with SDs were available. In cases where more than one depressive symptom measure was used, all of them were extracted and aggregated in the meta-analysis.

Quality Assessment

Study quality was assessed using the Cochrane risk-of-bias tool for randomized trials version 2 (RoB 2) [40]. The RoB 2 is a

structured tool that assesses possible sources of bias in a trial across five different domains: (1) the randomization process, (2) deviation from the intended interventions, (3) missing outcome data, (4) measurement of the outcomes, and (5) selection of the reported results. A high-quality study should be at low risk in all 5 domains. In total, 2 reviewers (FH and OC) independently assessed the studies based on the RoB 2, and a third reviewer (AT) made the final decision whenever there was disagreement between the reviewers.

Data Synthesis and Meta-analysis

Meta-analyses were performed using Comprehensive Meta-Analysis (version 3; Biostat, Inc) [41] to determine the mean differences in depressive symptoms across different time durations (in weeks) since baseline. The duration was divided into four intervals: (1) immediate (\leq 8 weeks), (2) short term (9-24 weeks), (3) medium term (25-48 weeks), and (4) long term (>48 weeks). These time cutoffs were chosen based on the distribution of the assessment time points throughout the selected studies. In cases where more than one assessment time point fell within the same interval (eg, 18 and 24 weeks), we used the one closer to the far end of that interval (ie, 24 weeks).

The correlation between pre-post scores on the outcome measures was assumed to be r=0.59 with reference to Balk et al [42]. Effect sizes (Hedges g) were calculated using the standardized mean difference (SMD) approach. The interpretation of effect size follows Cohen [43], where 0.2 represents a small effect, 0.5 represents a moderate effect, and 0.8 represents a large effect. The extent of heterogeneity between the studies was assessed using the I^2 statistic, where a value of $\geq 75\%$ represents significant heterogeneity. Random-effects models were calculated assuming significant heterogeneity [44].

Publication bias was examined using funnel plot inspection and Egger regression [45]. Symmetry of the funnel plot and a nonsignificant Egger regression indicated an absence of publication bias. Whenever publication bias was detected, the trim-and-fill procedure by Duval and Tweedie [46] was used to obtain a sensitivity estimate of the effect size.

Apart from the differences in effect sizes at various time intervals, subgroup analyses were performed to explore the differential impacts of control group types on severity of depressive symptoms in effect sizes. Only subgroups that comprised ≥ 2 studies were interpreted to ensure the stability of the effect size estimates.

Depressive symptom severity was categorized into 3 levels—mild, moderate, and severe—based on the proposed cutoffs provided in the respective publications (see Multimedia Appendix 1 for the cutoffs). Finally, we also explored the meta-regression effects of age, sex ratio, and higher education as an exploratory analysis in explaining the heterogeneity across the studies.

Results

Overview of the Included Studies

A total of 107 peer-reviewed RCTs meeting the inclusion criteria with an aggregation of 11,803 control participants were included in this meta-analysis. The studies were conducted between 2003 and 2021. The years with the most publications were 2020 and 2021, each with 13.1% (14/107) of the studies included. More than half of them (60/107, 56.1%) were conducted in Europe (eg, the Netherlands, Germany, and Sweden) and the United Kingdom. Australia (17/107, 15.9%) and the United States (18/107, 16.8%) also contributed substantially. Other regions included China, Singapore, Japan, Nigeria, Oman, and Colombia. Most of these studies recruited participants from the community (52/107, 48.6%) and in clinics (36/107, 33.6%).

The reported mean age of the participants was 38.48 (SD 7.69) years, and the mean percentage of female participants was 71.54% (SD 15.38%). Approximately half of the participants (mean 54.1%, SD 20.66%) attained higher education, as defined by having finished college or university, and were either married or living with partners (mean 52.26%, SD 19.98%), and 68.19% (SD 19.12%) were employed (including being a student) at the time of the study. Although not reported in many studies, the mean percentage of participants taking antidepressant medication was 44.86% (SD 23.59%), and 51.55% (SD 22.41%) had experience receiving psychotherapy before the study, as reported in 52.3% (56/107) and 38.3% (41/107) of the studies, respectively. The most frequently used assessments of depressive symptoms were the Patient Health Questionnaire-9 (43/107, 40.2%) and the Beck Depression Inventory-II (40/107, 37.4%). Key features of the 107 included studies are summarized in Table 1.



 Table 1. Summary of the included studies (N=107).

Tong	et	al	

Study, year	Country	Setting	Selection criteria (depression)	Comparator intervention	Control type	Scale	Time in- terval
Al-Alawi et al [47], 2021	Oman	Community	PHQ-9 ^a ≥12	iCBT ^b +iACT ^c	Information	PHQ-9	Id
Andersson et al [48], 2005	Sweden	Community	MDD ^e (CIDI ^f); MADRS-S ^g =15-30	iCBT	Active	BDI ^h and MADRS-S	S ⁱ and M ^j
Beevers et al [49], 2017	United States	Community	QIDS ^k >10	iCBT	CAU ^l	QIDS-SR ^m and HDRS ⁿ	Ι
Berger et al [50], 2018	Switzerland	Clinic	BDI-II >13	iCBT	Active	BDI-II ⁰	S and M
Birney et al [51], 2016	United States	Workplace	PHQ-9=10-19	iCBT (mindfulness-en- hanced)	Information	PHQ-9	S
Bohlmeijer et al [52], 2021	The Nether- lands	Community	CES-D ^p <34	Gratitude intervention	Active	CES-D	I, S, and M
Bohlmeijer et al [52], 2021	The Nether- lands	Community	CES-D <34	Gratitude intervention	WL ^q	CES-D	I and S
Boschloo et al [53], 2019	The Nether- lands	Multiple	PHQ-9=5-14	iCBT	CAU	PHQ-9	S
Braun et al [54], 2021	Germany	Workplace	PHQ-9 ≥5	iCBT	Information	QIDS-SR	S
Browning et al [55], 2012	United King- dom	Community	Recurrent depres- sion (SCID ^r)	Attentional bias modifica- tion	Sham	BDI-II and HDRS	Ι
Buntrock et al [56], 2015	Germany	Workplace	CES-D≥16	iCBT	Information	CES-D	I and M
Calkins et al [57], 2015	United States	University	BDI-II score=17-34	CCT ^s	Sham	BDI-II	Ι
Choi et al [58], 2012	Australia	Community	MDD (DSM-IV ^t)	iCBT	WL	BDI-II and PHQ-9	S
Clarke et al [59], 2005	United States	Community	MDD	iCT ^u	Information	CES-D	I, S, and M
Clarke et al [<mark>60]</mark> , 2009	United States	Community	MDD	iCBT	Information	PHQ-8 ^v	I, S, M, and L ^w
Dainer-Best et al [61], 2018	United States	Community	CES-D >13	PSRT ^x	Sham	CES-D	Ι
Day et al [62], 2013	Canada	University	DASS-21-D ^y >10	iCBT	WL	DASS-21-D	Ι
De Graaf et al [63], 2011	The Nether- lands	Community	BDI-II>16	iCBT; iCBT+CAU	CAU	BDI-II	I, S, and M
Eriksson et al [<mark>64</mark>], 2017	Sweden	Clinic	MDD (MINI ^z); MADRS-S <35	iCBT; iCBT+CAU	CAU	BDI-II	S and M
Flygare et al [65], 2020	Sweden	Clinic	MADRS-S=15-30	iCBT	Sham	BDI-II and MADRS-S	I, M, and L
Fonseca et al [66], 2020	Portugal	Clinic	PDPI-R ^{aa} ≥5.5; EPDS ^{ab} ≥10	iCBT	CAU	EPDS	Ι
Geraedts et al [67], 2014	The Nether- lands	Workplace	CES-D >16	iPST ^{ac} +iCT	CAU	CES-D	I, M, and L
Gilbody et al [68], 2015	United King- dom	Clinic	PHQ-9 ≥10	iCBT	CAU	PHQ-9	S, M, and L
Gili et al [69], 2020	Spain	Clinic	PHQ-9=5-14	Healthy lifestyle pro- gram, mindfulness pro- gram, and positive affect promotion program	CAU	PHQ-9	I and M



Tong et al

<u></u>		0 :	0.1		<u> </u>	G 1	T. .
Study, year	Country	Setting	Selection criteria (depression)	Comparator intervention	Control type	Scale	Time in- terval
Hallford et al [70], 2021	Australia	Community	PHQ-9≥10; MDE ^{ad}	Memory Specificity Training	WL	PHQ-9	I and S
Hallgren et al [71], 2016	Sweden	Clinic	PHQ-9 ≥9	iCBT	CAU	MADRS-S	S and L
Hange et al [72], 2017	Sweden	Clinic	MADRS-S <35; MDD (MINI)	iCBT	CAU	MADRS-S	S, M, and L
Harrer et al [73], 2021	Germany	University	CES-D≥16	Stress intervention	Information	CES-D	I and S
Hatcher et al [74], 2018	Canada	Clinic	MDD; dysthymia	iCBT+PST ^{ae}	Information	PHQ-9	I and S
Heim et al [75], 2021	Switzerland	Community	PHQ-9 ≥10	iCBT	Information	PHQ-9	I and S
Hirsch et al [76], 2018	United King- dom	Community	PHQ-9 ≥10	CBM ^{af}	Sham	PHQ-9	Ι
Hobfoll et al [77], 2016	United States	Veteran ser- vice	CED-D=8-25	iCBT	WL	CES-D-10 ^{ag}	I and S
Høifødt et al [78], 2013	Norway	Clinic	BDI-II=14-29	iCBT	CAU	BDI-II	I and M
Holländare et al [79], 2011	Sweden	Community	MDD in remission; MADRS-S=7-19	iCBT	Monitoring	MADRS-S and BDI-II	S and M
Holst et al [80], 2018	Sweden	Clinic	Mild and moderate depression (DSM- IV); MADRS-S <35	iCBT	CAU	BDI-II	S and M
Hoorelbeke and Koster [81], 2017	Belgium	Community	MDD in remission	CCT	Active	BDI-II	I and S
Jelinek et al [82], 2020	Germany	Community	PHQ-9>4	BA ^{ah}	Active	PHQ-9	Ι
Jelinek et al [82], 2020	Germany	Community	PHQ-9>4	BA	CAU	PHQ-9	Ι
Johansson et al [83], 2019	Sweden	Clinic	MDD	iCBT	CAU	MADRS-S and HADS- D ^{ai}	S
Johansson et al [84], 2013	Sweden	Community	MDD	Psychodynamic therapy	Active	PHQ-9	S
Johansson et al [85], 2012	Sweden	Community	MADRS-S=15-35	Psychodynamic therapy	Active	BDI-II	S
Johansson et al [86], 2012	Sweden	Community	MADRS-S=15-35	iCBT	Active	BDI-II and MADRS-S	S
Kessler et al [87], 2009	United King- dom	Clinic	BDI ≥14; MDD and MDE	iCBT	CAU	BDI-II	I and M
Kivi et al [88], 2014	Sweden	Clinic	MADRS-S <35; MDD	iCBT	CAU	BDI-II and MADRS-S	S
Kladnitski et al [89], 2020	Australia	Community	PHQ-9 >9; MDD	iCBT	CAU	PHQ-9	I and S
Klein et al [90], 2017	Germany	Multiple	PHQ-9=5-14	iCBT	CAU	PHQ-9 and HDRS-24 ^{aj}	S, M, and L
Kok et al [91], 2015	The Nether- lands	Multiple	MDD in remission	iCT	CAU	IDS-SR ^{ak}	I and S
Levesque et al [92], 2011	United States	Clinic	PHQ-9≥5; BDI=14- 28	TTM ^{al}	CAU	BDI-II	М
Levin et al [93], 2011	United States	Clinic	Depressed mood; anhedonia	WW-CWD ^{am}	CAU	SCID and CES-D	I and M

https://www.jmir.org/2023/1/e39029

XSL•FO RenderX J Med Internet Res 2023 | vol. 25 | e39029 | p. 7 (page number not for citation purposes)

Tong et al

Study, year	Country	Setting	Selection criteria (depression)	Comparator intervention	Control type	Scale	Time in- terval
Lindegaard et al [94], 2021	Sweden	Community	Elevated symptoms of depression	iCBT	WL	PHQ-9	I
Lokman et al [95], 2017	The Nether- lands	Community	IDS-SR=14-38	CDMIs ^{an}	WL	IDS-SR	S
Loughnan et al [96], 2019	Australia	Community	PHQ-9 >9; EPDS ≥13	iCBT	CAU	EPDS and PHQ-9	I and S
Loughnan et al [97], 2019	Australia	Community	PHQ-9 ≥10	iCBT	CAU	EPDS and PHQ-9	I and S
Lu et al [98], 2021	Singapore	Clinic	Mild to moderate depressive symp- toms	iCBT	CAU	PHQ-9	Ι
Lüdtke et al [99], 2018	Germany	Clinic	PHQ-9 >4	iCBT	CAU	PHQ-9	Ι
Lukas, and Berking [100], 2021	Germany	Community	PHQ-9≥5	Approach-avoidance bias- es and approach-avoid- ance modification train- ing+CBT	WL	PHQ-9 and ADS ^{ao}	I and S
McCloud et al [101], 2020	United King- dom	University	HADS ^{ap} >8	Stress intervention	CAU	HADS	I and S
Meglic et al [102], 2010	Slovenia	Clinic	MDD (ICD-10 ^{aq}); BDI-II >14	Information+therapist support	CAU	BDI-II	S
Meyer et al [103], 2015	Germany	Multiple	PHQ-9>14	CAU+iCBT	CAU	PHQ-9	S
Milgrom et al [104], 2016	Australia	Community	EPDS=11-23	iCBT	Information	BDI-II	S
Mira et al [105], 2017	Spain	Community	BDI-II ≤28	iCBT	WL	BDI-II and ODSIS ^{ar}	S
Moberg et al [106], 2019	United States	Community	PHQ-8=5-14	iCBT	WL	DASS-21-D and PHQ-8	Ι
Monteiro et al [107], 2020	Portugal	Community	PDPI-R <5.5	iCBT	CAU	EPDS	Ι
Montero-Marin et al [108], 2016	Spain	Clinic	BDI-II=14-28	iCBT	CAU	BDI-II	S and L
Morgan et al [109], 2012	Australia	Community	Subthreshold depres- sion symptoms	Cognitive training	Information	PHQ-9	Ι
Morgan et al [110], 2013	Australia	Community	Depressive symp- toms	Cognitive training	Information	PHQ-9	Ι
Moritz et al [111], 2012	Germany	Community	Elevated depression symptoms	iCBT	WL	BDI-II	Ι
Mullin et al [112], 2015	Australia	University	Depressive symp- toms (MINI)	iCBT	WL	PHQ-9	Ι
Newby et al [113], 2013	Australia	Community	Mild or moderate MDD; mixed anxi- ety and depressive disorder; PHQ-9 scores above clinical threshold	iCBT	WL	BDI-II and PHQ-9	S
Newby et al [114], 2014	Australia	Community	BDI-II >12	CBM or CB ^{as} education	Sham	BDI-II	Ι
Noguchi et al [115], 2017	Japan	Community	CES-D ≥16; PHQ-9 ≥5	iCBT or sEFM ^{at}	WL	PHQ-9 and CES-D	I and S
Nygren et al [116], 2019	Sweden	Community	Depressive symp- toms	iCBT	WL	BDI-II and PHQ-9	Ι

https://www.jmir.org/2023/1/e39029

XSL•FO RenderX

Tong et al

Study, year	Country	Setting	Selection criteria (depression)	Comparator intervention	Control type	Scale	Time in- terval
O'Mahen et al [117], 2014	United King- dom	Community	EPDS >12	BA	CAU	EPDS	S
Oehler et al [118], 2020	Germany	Community	Mild to moderate depressive symp- toms or dysthymia (MINI); PHQ-9=5- 14	iCBT	Active	PHQ-9 and IDS-SR	I, S, and M
Ofoegbu et al [119], 2020	Nigeria	University	MDD	iCBT	CAU	BDI-II	S
Pfeiffer et al [120], 2020	United States	Clinic	PHQ-9 ≥10	iCBT	Sham	QIDS-SR	S
Phillips et al [121], 2014	United King- dom	Workplace	PHQ-9 ≥2 on 5 items	iCBT	Sham	PHQ-9	I and S
Pictet et al [122], 2016	Switzerland	University	BDI≥14	Imagery CBM	Sham	BDI-II	Ι
Pictet et al [122], 2016	Switzerland	University	BDI≥14	Imagery CBM	WL	BDI-II	Ι
Pots et al [123], 2016	The Nether- lands	Community	CES-D ≥10	ACT ^{au}	Active	CES-D	S
Pots et al [123], 2016	The Nether- lands	Community	CES-D ≥10	ACT	WL	CES-D	S
Proudfoot et al [124], 2003	United King- dom	Clinic	MDD; mixed anxi- ety and depression	iCBT	CAU	BDI-II	S and M
Proudfoot et al [125], 2004	Australia	Clinic	GHQ-12 ^{av} \geq 4; CIS- R ^{aw} \geq 12	iCBT	CAU	BDI-II	I and S
Proudfoot et al [126], 2013	Australia	Community	DASS-21 ^{ax} ≥27-63	iCBT (blended with IPT ^{ay} , PST, and PP ^{az})	WL	DASS-21	Ι
Proudfoot et al [126], 2013	Australia	Community	DASS-21 ≥27-63	iCBT (blended with IPT, PST, and PP)	Information	DASS-21	I and S
Reins et al [127], 2019	Germany	Community	MDD (SCID)	iCBT	Information	HRSD	I and S
Richards et al [128], 2015	Ireland	Community	BDI-II=14-28	iCBT	WL	BDI-II	Ι
Richards et al [129], 2020	United King- dom	Clinic	Depressive symp- toms	iCBT	CAU	PHQ-9	Ι
Ritvo et al [130], 2021	Canada	Clinic	BDI-II ≥14; MDD (MINI)	iCBT (mindfulness- based)+CAU	CAU	QIDS, HDRS, and BDI-II	S
Robichaud et al [131], 2020	Canada	Community	PHQ-9 ≥10	iCBT	CAU	PHQ-9	Ι
Roepke et al [132], 2015	United States	Community	CES-D≥16	iCBT+PP	CAU	CES-D	I and S
Rollman et al [133], 2018	United States	Clinic	MDD	iCBT	CAU	PROMIS ^{ba}	S and M
Romero-Sanchiz et al [134], 2017	Spain	Clinic	BDI-II=14-28	iCBT	CAU	BDI-II	L
Rosso et al [135], 2016	United States	Community	MDD; PHQ-9=10- 23	iCBT	Monitoring	HDRS and PHQ-9	S
Ruehlman and Karoly [136], 2021	United States	University	PHQ-8 ≥10	Transdiagnostic behav- ioral health skill training	WL	PHQ-8	Ι
Salamanca-Sanabria et al [137], 2020	Colombia	University	PHQ-9=10-19	iCBT	WL	PHQ-9	Ι



Tong et al

Study, year	Country	Setting	Selection criteria (depression)	Comparator intervention	Control type	Scale	Time in- terval
Salisbury et al [138], 2016	United King- dom	Clinic	PHQ-9 ≥10; MDD (CIS-R)	iCBT	CAU	PHQ-9	S and M
Sandoval et al [139], 2017	United States	Community	MDD; PHQ-9 ≥10	PST	WL	BDI-II	I and S
Schure et al [140], 2019	United States	Community	PHQ-9 >5	iCBT	Information	PHQ-9	Ι
Segal et al [141], 2020	Canada	Clinic	MDD; PHQ-9=5-9	MBCT ^{bb} +CAU	CAU	PHQ-9	S and L
Smith et al [142], 2017	Australia	Clinic	PHQ-9=5-23	iCBT, CBT self-help book, and meditation self-help book	CAU	PHQ-9	S
Sun et al [143], 2021	China	Clinic	EPDS >9; PHQ-9 >4	Mindfulness-based inter- vention	Monitoring	EPDS	I and S
Terides et al [144], 2018	Australia	Community	PHQ-9 ≥5	iCBT	WL	PHQ-9	Ι
Titov et al [145], 2010	Australia	Community	MDD (MINI)	iCBT	WL	BDI-II and PHQ-9	Ι
Titov et al [146], 2013	Australia	Community	Self-identified de- pression	iCBT	WL	PHQ-9	Ι
Tönnies et al [147], 2021	Germany	Clinic	PHQ-9 >9	Video consultations	CAU	PHQ-9	S
Tønning et al [148], 2021	Denmark	Clinic	Unipolar depressive disorder (ICD-10)	MiCBT ^{bc}	CAU	HDRS-6 ^{bd} /17, HAM-D6 ^{be} , and BDI-II	S
Tulbure et al [149], 2018	United States	Community	BDI-II=14-50; MDD and dysthymia (DSM-IV)	iCBT; iCBT (religion-fo- cused)	Monitoring	BDI-II	S
Twomey et al [150], 2014	Ireland	Clinic	Symptoms of depres- sion	iCBT	CAU	DASS-21-D	Ι
Warmerdam et al [151], 2009	The Nether- lands	Community	CES-D≥16	iCBT	WL	CES-D	I and S
Yeung et al [152], 2018	China	Clinic	Significant depres- sive symptoms	iCBT	CAU	CES-D	Ι



Tong et al

Study, year	Country	Setting	Selection criteria (depression)	Comparator intervention	Control type	Scale	Time in- terval
Zwerenz et al [153], 2017	Germany	Clinic	BDI-II ≥13; MDD	iCBT+PP	Information	BDI-II	S
^a PHQ-9: 9-item Patie	nt Health Quest	tionnaire.					
biCBT: internet-based	or computerize	ed cognitive beha	vioral therapy.				
² IACT: internet-based	acceptance and	d commitment th	erapy.				
^d I: immediate—<8 w	eeks since basel	line.					
MDD: major depress	sive disorder.						
^f CIDI: Composite Int	ernational Diag	nostic Interview.					
^g MADRS-S: Montgo	mery-Åsberg D	epression Rating	Scale-Self-reported.				
^h BDI: Beck Depressi	on Inventory.						
S: short term—9 to 2	4 weeks.						
M: medium term—2	5 to 48 weeks.						
^k QIDS: Quick Invent	ory of Depressiv	ve Symptomatolo	ogy.				
CAU: care as usual.							
^m QIDS-SR: Quick In	ventory of Depr	ressive Symptom	atology (Self-Report).				
ⁿ HDRS: Hamilton De	pression Rating	g Scale.					
⁹ BDI-II: Beck Depres	sion Inventory-	-II.					
PCES-D: Center for E	pidemiologic S	tudies Depressio	n Scale.				
^q WL: waitlist.							
SCID: Structured Cli	nical Interview	for the Diagnost	ic and Statistical Manual	l of Mental Disorders, Fourth	n Edition.		
CCT: cognitive contr	ol training.						
DSM-IV: Diagnostic	and Statistical	Manual of Menta	ll Disorders, Fourth Edit	ion.			
^u iCT: internet-based of	ognitive therap	y.					
^v PHQ-8: 8-item Patie	nt Health Quest	tionnaire.					
^w L: long term—>48	weeks.						
^x PSRT: Positive Self-	Reference Trair	ning.					
DASS-21-D: Depres	sion, Anxiety, a	and Stress Scale-	21 items-Depression sul	oscale.			
MINI: Mini Internat	onal Neuropsyc	chiatric Interview	<i>.</i>				
^{aa} PDPI-R: Postpartur	n Depression Pr	redictors Inventor	y-Revised.				
^{ab} EPDS: Edinburgh F	ostnatal Depres	ssion Scale.					
^{ac} iPST: internet-based	l problem-solvi	ng treatment.					
^{ad} MDE: major depres	-						
^{ae} PST: problem-solvi							
^{af} CBM: cognitive bia	s modification.						
^{ag} CES-D-10: Center	or Epidemiolog	gic Studies Depre	ession Scale Revised.				
^{ah} BA: web-based beh							
^{ai} HADS-D: Hospital	Anxiety and De	epression Scale (d	lepression subscale).				
^{aj} HDRS-24: Hamiltor	-						
^{ak} IDS-SR: Inventory	of Depressive S	ymptomatology-	-Self-Report.				
^{al} TTM: transtheoretic							
^{am} WW-CWD: wellne	ss workshop CI	D-ROM based on	the coping with depress	sion intervention model.			
^{an} CDMI: complaint-c							
^{ao} ADS: The General	Depression Sca	le.					
^{ap} HADS: Hospital Ai	• •						
^{aq} ICD-10: Internatior							
arODSIS: Overall De			t Scale.				
^{as} CB: cognitive behav							
^{at} sEFM: simplified er							
^{au} ACT: acceptance ar							
^{av} GHQ-12: 12-item C							
awCIS-R: Clinical Int	erview Schedul	e-Revised.					
axDASS-21: Depressi							

https://www.jmir.org/2023/1/e39029

XSL•FO RenderX

^{ay}IPT: interpersonal therapy.

^{az}PP: positive psychology–based intervention.

^{ba}PROMIS: Patient-Reported Outcomes Measurement Information System.

^{bb}MBCT: mindfulness-based cognitive therapy.

^{bc}MiCBT: mobile-based cognitive behavioral therapy.

^{bd}HDRS-6: Hamilton Depression Rating Scale–6 items subscale.

^{be}HAM-D6: Hamilton Depression Self-rating Scale-6 items.

Study Quality

The overall quality of the included studies was not optimal according to the assessed results of the RoB 2 (Multimedia Appendix 2 [47-153]). Of the 107 publications, 11 (10.3%) were judged as having a high risk of bias. Most studies (91/107, 85%) were judged as having "some concerns," as defined by the RoB 2. Most of these concerns were related to the lack of blinding, either to the participants or to the assessor, and therefore, this posed some concerns over the risk of bias associated with the measurement of the outcome. Only 4.7% (5/107) of the studies were considered high-quality.

Characteristics of the Control Groups

A total of 113 control arms (some studies included multiple control arms) were coded in the included studies. In total, 6 distinct types were identified based on the contents and delivery modes stated in the articles.

Waitlist (26 Arms)

Participants in the waitlist control group waited for the commencement of the intervention. In cases where the study was conducted in a clinical setting, the control group was coded as a waitlist whenever the participants were restricted from contacting a therapist or receiving any interventions (psychological or pharmacological) provided by professionals (eg, general practitioners, psychologists, and psychiatrists) during the waiting period.

CAU (47 Arms)

Studies that used a CAU control group did not restrict the receipt of treatment; therefore, participants in these studies continued with their planned treatment. Note that the waitlist control groups in studies on health care settings (eg, mental health services, clinics, or primary care) were considered as CAU when there was no mention of restriction of care.

Information (16 Arms)

Participants in the information control group received information in addition to their usual care. This information could be psychoeducational material; health tips; or anything provided on websites, on a pamphlet, or in other media.

Active (10 Arms)

Participants received procedures that were expected to bring about improvements on their depression. These included attending a discussion forum, expressive writing exercises, and nondirective supportive therapy provided by an assigned therapist who was independent of their usual care.

Sham (10 Arms)

A sham control group was highly similar to the comparator intervention but was intentionally designed to remove active therapeutic elements. For example, in cognitive training, a sham control condition used the same procedure as the intervention group but with modified stimuli.

Monitoring (4 Arms)

Participants in a monitoring control group were constantly assessed on their depressive symptoms during the study period in addition to the major assessment time points. For instance, they completed questionnaires repeatedly or received prompted messages asking about their mood throughout the study.

Assessment Time and Retention

The mean time interval was 8.88 (SD 6.06) weeks between baseline and the postassessment time point, 21.87 (SD 12.5) weeks between baseline and the first follow-up, and 41.38 (SD 30.31) weeks between baseline and the second follow-up. The mean retention rate was 79.54% (SD 17.05%) at the postassessment time point, 75.13% (SD 17.56%) at the first follow-up, and 66.76% (SD 16.90%) at the second follow-up. The retention rates did not differ significantly across control types at the postassessment time point ($F_{5,92}$ =0.8; P=.53) and at the first ($F_{5,48}$ =0.7; P=.63) and second ($F_{5,14}$ =0.8; P=.57) follow-ups.

Time-Dependent Effects on Depressive Symptoms

Overview

The primary focus of this study was the pre-post changes in depressive symptoms across different time durations among the controlled participants. Table 2 summarizes the detailed results of the meta-analysis. Figure 2 shows the trend in effects across the 4 time intervals outlined in the following sections. See Multimedia Appendix 3 [47-153] for the forest plots.



Table 2. Effect summary of the meta-analysis.^a

	Arms, n	Participants, N	Hedges g (95% CI)	Q	I^2	Q _{between}	P value
Immediate (≤8 weeks)							
Overall effect	72	7400	-0.358 (-0.434 to -0.281)	802.62	91.15	N/A ^b	N/A
By control type						10.48 ^c	.03
WL ^d	23	2038	-0.234 (-0.348 to -0.120)	159.12	86.17		
CAU ^e	23	1703	-0.390 (-0.522 to -0.257)	182.56	87.95		
Information	12	2612	-0.527 (-0.703 to -0.350)	199.25	94.48		
Sham	9	650	-0.462 (-0.673 to -0.251)	44.90	82.18		
Active	4	313	207 (-0.458 to -0.043)	14.43	79.21		
By severity						19.65 ^f	<.001
Mild	11	854	-0.122 (-0.285 to 0.041)	64.31	84.45		
Moderate	38	3793	-0.317 (-0.406 to -0.228)	289.84	87.23		
Severe	21	2415	-0.572 (-0.699 to -0.444)	168.04	88.10		
Short term (9-24 weeks)							
Overall effect	67	6927	-0.549 (-0.638 to -0.460)	915.17	92.79	N/A	N/A
By control type						10.06	.07
WL	12	1132	-0.291 (-0.478 to -0.104)	111.22	90.11		
CAU	29	3402	-0.652 (-0.814 to -0.489)	608.54	95.40		
Information	11	1138	-0.585 (-0.756 to -0.414)	82.83	87.93		
Active	9	582	-0.543 (-0.777 to -0.310)	63.58	87.42		
Monitoring	4	192	-0.519 (-0.702 to -0.335)	5.07	40.83		
Sham	2	481	-0.614 (-0.746 to -0.483)	2.07	51.59		
By severity						9.02 ^c	.01
Mild	10	1064	-0.241 (-0.486 to 0.004)	156.23	94.24		
Moderate	34	3436	-0.602 (-0.712 to -0.493)	324.53	89.83		
Severe	18	1695	-0.696 (-0.880 to -0.511)	232.66	92.69		
/ledium term (25-48 weeks)							
Overall effect	24	2861	-0.810 (-0.950 to -0.670)	291.46	92.11	N/A	N/A
By control type						7.85 ^c	.02
CAU	14	1900	-0.950 (-1.161 to -0.739)	228.74	94.32		
Information	3	381	-0.407 (-0.758 to -0.055)	24.82	91.94		
Active	4	343	-0.653 (-0.871 to -0.435)	11.13	73.06		
By severity						7.69 ^c	.02
Mild	2	115	-0.473 (-0.694 to -0.251)	1.55	35.44		
Moderate	13	1324	-0.894 (-1.132 to -0.657)	181.71	93.40		
Severe	8	1246	-0.808 (-0.997 to -0.619)	69.37	89.91		
Long term (>48 weeks)							
Overall effect	9	1641	-0.769 (-1.041 to -0.498)	207.39	96.14	N/A	N/A
By control type							
CAU	7	1517	-0.827 (-1.133 to -0.521)	179.57	96.66	N/A	N/A
By severity						1.18	.28

https://www.jmir.org/2023/1/e39029

XSL•FO RenderX J Med Internet Res 2023 | vol. 25 | e39029 | p. 13 (page number not for citation purposes)

Tong et al

	Arms, n	Participants, N	Hedges g (95% CI)	Q	I^2	Q _{between}	P value
Moderate	5	553	-0.775 (-1.332 to -0.219)	131.04	96.95		
Severe	2	354	-1.091 (-1.210 to -0.972)	.57	N/A		

^aA subgroup of <2 studies was not included in the subgroup analysis.

^bN/A: not applicable.

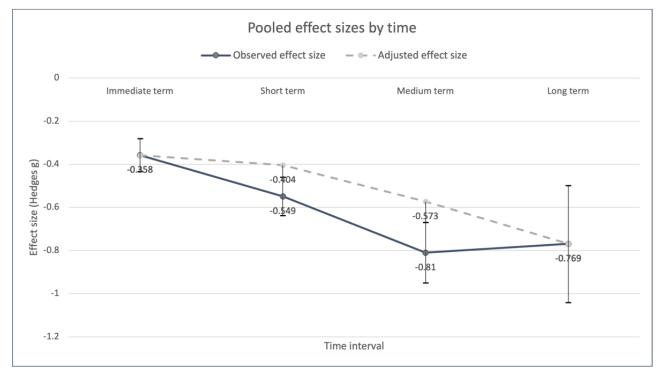
^c*P*<.05.

^dWL: waitlist.

eCAU: care as usual.

^f*P*<.001.

Figure 2. Effect sizes by time since baseline assessment.



Immediate Effect

The results showed that, within the first 8 weeks since the baseline assessment, the overall effect of the control groups, as estimated among 67.3% (72/107) of the studies with a total of 7400 participants, was g=-0.358 (95% CI -0.434 to -0.281), indicating a small to moderate effect. Funnel plot symmetry (Multimedia Appendix 4) and a nonsignificant ranked correlation (P=.95) and Egger regression (P=.14) suggested no significant publication bias for the effect size obtained.

Short-term Effect

The overall effect during weeks 9 to 24 weeks since baseline was estimated among 62.6% (67/107) of the studies with a total of 6927 participants, and the pooled effect size was g=-0.549 (95% CI -0.638 to -0.460), indicating a moderate effect. Minimal funnel plot asymmetry was observed (Multimedia Appendix 4), and the Egger regression was significant (P=.02), indicating publication bias. In the trim-and-fill procedure by Duval and Tweedie [46], 15 effect sizes were imputed to the right of the mean using the fixed-effects model, resulting in an adjusted effect size of g=-0.404 (95% CI -0.496 to -0.312).

https://www.jmir.org/2023/1/e39029

RenderX

Medium-term Effect

Within the 25th to 48th weeks, the effect across 22.4% (24/107) of the studies (n=2861 participants) was estimated to be g=-0.810 (95% CI -0.950 to -0.670), which is considered a large effect. A significant Egger regression (*P*=.008) and funnel plot asymmetry (Multimedia Appendix 4) suggested substantial publication bias. A total of 9 effect sizes were imputed to the right of the mean by looking for missing studies using the fixed-effects model, resulting in an adjusted effect size of g=-0.573 (95% CI -0.720 to -0.426).

Long-term Effect

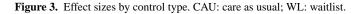
Finally, the overall effect flattened approximately a year later beyond 48 weeks among 8.4% (9/107) of the studies with a pooled sample size of 1641, maintaining a close-to-large effect range of g=-0.769 (95% CI -1.041 to -0.498). Funnel plot symmetry (Multimedia Appendix 4) and a nonsignificant Egger regression (P=.60) suggested an absence of publication bias.

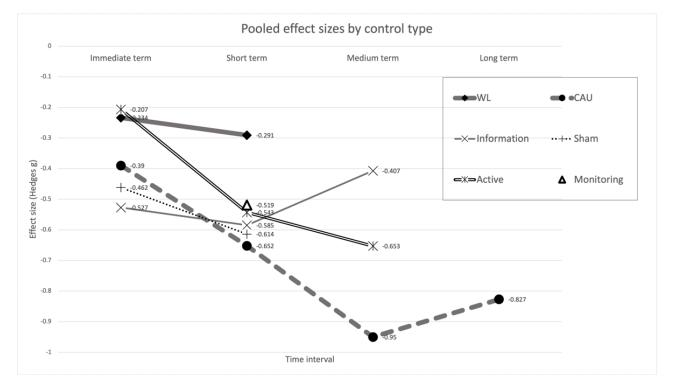
Differential Effect of Control Type

Considering the differential effect of control type, the difference between subgroups was significant in the immediate

 $(Q_{\text{between}}=10.48; P=.03)$ and medium term $(Q_{\text{between}}=7.85; P=.02)$ but not in the short term $(Q_{\text{between}}=10.06; P=.07)$, and there were insufficient data to compare in the long term. As illustrated in Figure 3, the CAU control type (thick dashed line and circle

markers) produced the strongest effect overall after 8 weeks, reaching its peak of g=-0.950 (95% CI -1.161 to -0.739) in the medium term. The waitlist control (thick solid line and diamond markers) produced relatively smaller effects as compared with the other control types.





The effect of active controls (thin solid line and star markers) was small shortly after the baseline assessment (g=-0.207) but strengthened to a moderate effect in the medium term (g=-0.653). Sham controls (thin dotted line and "+" markers) consistently produced close-to-moderate effects from the immediate term (g=-0.462) to the short term (g=-0.614).

Although most control types have accumulating effects over time, information controls (thin solid line and cross markers) showed a drop from a moderate effect (g=-0.585) to a small effect (g=-0.407) in the medium term. Finally, only 3.7% (4/107) of the studies (n=192 participants) used a monitoring control type (triangle marker), which was assessed in the short term in all cases. The pooled effect of these monitoring controls was moderate (g=-0.519).

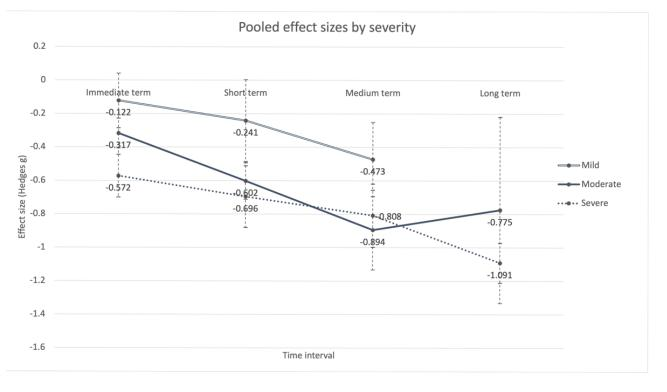
Differential Effect of Severity

Considering the differential effect of severity, subgroup analysis results showed significant differences across levels of severity in the immediate ($Q_{between}$ =19.65; P<.001), short ($Q_{between}$ =9.02; P=.01), and medium ($Q_{between}$ =7.69; P=.02) term but not in the long term ($Q_{between}$ =1.18; P=.28). As illustrated in Figure 4, studies in which there were lower levels of severity at baseline appeared to produce smaller effects in reducing depressive symptoms in the immediate, short, and long term but not in the medium term.

Depressive symptoms did not change significantly among studies in which there were mild levels of baseline symptoms in the immediate (P=.14) and short (P=.05) term. Studies in which there were moderate levels of depressive symptoms were estimated to produce the largest effect on symptom reduction in the medium term (g=-0.894). In addition, an opposite trend between studies in which there were moderate (solid line in Figure 4) and severe (dotted line) levels of symptoms in the medium and long term was observed. Specifically, the effect started to shrink in the moderate-severity subgroup but started to grow in the severe subgroup beyond 48 weeks.



Figure 4. Effect sizes by severity.



Meta-regression on Demographics

As the heterogeneity was very high (>75%) even after subgrouping, a series of meta-regression analyses were performed to examine whether participants' age, gender, and education level accounted for some of the heterogeneity. As shown in Table 3, in terms of unique variance, female participants (z=-2.37; P=.02) and education level (z=1.98; P=.047) in the short term as well as age (z=2.15; P=.03) in the medium term appeared to significantly explain some variance in the effect sizes. Specifically, the coefficients indicated that the higher the proportion of female participants and the lower the proportion of participants who had a higher education in a study, the smaller the effect in the short term; studies with older participants were found to obtain larger effect sizes in the medium term. However, when considering all covariates collectively, none of the regression models were significant, indicating that the moderating effect of the covariates was very limited and that these covariates together were unable to explain the variance in effect sizes at each of the time intervals.



Table 3. Summary of meta-regression results.

Tong et al

Time interval and variable	<i>b</i> (SE)	95% CI	z	P value
Immediate ^a			·	
Age	-0.002 (0.01)	-0.014 to 0.010	-0.32	.75
Female participants	-0.005 (0.003)	-0.010 to 0.001	-1.66	.01
Higher education	-0.001 (0.003)	-0.004 to 0.006	0.03	.79
Short term ^b				
Age	-0.005 (0.01)	-0.019 to 0.008	-0.76	.45
Female participants	-0.008 (0.003)	-0.014 to -0.001	-2.37 ^c	.02
Higher education	-0.005 (0.003)	<-0.001 to 0.001	1.98 ^c	.047
vledium term ^d				
Age	0.04 (0.02)	0.004 to 0.081	2.15 ^c	.03
Female participants	-0.003 (0.01)	-0.016 to 0.011	-0.41	.68
Higher education	0.005 (0.01)	-0.005 to 0.014	0.94	.35
Long term ^e				
Age	0.138 (0.10)	-0.056 to 0.332	1.40	.16
Female participants	-0.001 (0.04)	-0.072 to 0.071	-0.01	.99
Higher education	-0.015 (0.02)	-0.051 to 0.021	-0.81	.42

^aModel summary: $\tau^2 = 0.091$; $R^2 = 17\%$; Q(3) = 3.08; P = .38.

^bModel summary: τ^2 =0.110; R^2 =7%; Q(3)=7.41; P=.06.

^c*P*<.05.

^dModel summary: $\tau^2=0.102$; $R^2<.001\%$; Q(3)=6.77; P=.08. ^eModel summary: $\tau^2=0.156$; $R^2<.001\%$; Q(3)=2.23; P=.53.

Discussion

Principal Findings

This meta-analytic study examined the magnitude of the effects associated with different types of control conditions in DPI trials targeting depressive symptoms among adults. On the basis of the 107 included studies, we observed a U-shaped trend in depressive symptom reduction over time. Specifically, the effect sizes were small to moderate (g=-0.358) in the first 8 weeks since the baseline assessment; then, a moderate effect (g=-0.549) was noted between the 9th and 24th weeks, which was approximately half a year later. After adjusting for publication bias, this short-term effect was reduced to a small to moderate effect (g=-0.404). Within the second half of the same year (25th to 48th weeks), the effect peaked at g=-0.810(adjusted: g=-0.573), indicating a large (moderate after adjustment) effect. Although the effect shrank slightly beyond 48 weeks (a year later), it was maintained at a close-to-large effect range (g=-0.769).

To the best of our knowledge, this study is the first attempt that looked at the longitudinal trajectory of depressive symptoms among control participants in DPI studies. Undoubtedly, the effect sizes obtained in the control conditions were generally smaller than those of the intervention conditions that were reported [22-27]. However, the findings concur with those of previous studies on face-to-face interventions that, even without

RenderX

active interventions, symptomatic remission is possible [31,33,34]. Considering people in the waitlist control group who were highly restricted on the receiving of treatment procedures, the reduction in depressive symptoms reflected a collective variance explained by spontaneous recovery and regression to the mean, at least to some extent. Although this subtype of control yielded relatively weaker effects than other control conditions given its passivity, the improvement was still significant and meaningful.

Regarding the suspicion of Furukawa et al [35] that people being assigned to a waitlist control may hinder their self-healing behaviors and, thus, experience a nocebo effect (ie, worsening of depression while waiting), our findings did not support this claim as waitlist control groups in our meta-analysis reduced depressive symptoms significantly within the first 24 weeks. However, given that the authors separated waitlist from no-treatment control groups, whereas we did not identify a purely no-treatment condition, our findings could not refute the nocebo hypothesis entirely. The authors of that study investigated face-to-face CBT; it may also be possible that the nocebo effect only applies to people who are willing to receive face-to-face psychotherapy but not to those receiving DPIs.

Moreover, the results concerning CAU were difficult to interpret given the broad definition of "usual treatment" used. Of the 44 studies that used a CAU control group, surprisingly, only 2 (5%) [71,80] detailed the care procedures involved. After all, CAU

has been at best summarized as a blend of psychosocial and pharmacotherapy treatments. Regardless of the heterogeneity, it was suggested that the differential effect among subtypes of CAU was not significant [33]; therefore, we interpreted the effects of CAU as a collective therapeutic strength of existing services, and encouragingly, CAU was able to produce strong improvement in symptoms of depression in the medium term (g=-0.956), which is comparable with the low end of the within-group effect sizes as estimated in the active intervention arms in DPI studies [26].

The information control was an interesting type of control to consider given that reading educational materials is sometimes regarded as a stand-alone passive intervention. Our results showed that the information control was quite a strong intervention that produced a moderate effect immediately after the intervention period and in the short term. This is in line with previous meta-analytic findings showing that psychoeducational interventions were able to reduce symptoms of depression [154]. The effect of information controls shrank after 6 months in our study, indicating that the effect of passively receiving mental health-related information may dissipate over time. Although psychoeducation generally forms the core of most large-scale campaigns, for example, public awareness campaigns that disseminate mental health information, campaign holders may consider hosting booster sessions or setting up reminder prompts from time to time to maintain the effect in the long run.

Other control types, including sham, monitoring, and active controls, were also found to have moderate effects in the short term, and the effect was larger than that of waitlist controls. We acknowledge that the number of studies in each control category was very small and may have been subject to a small study bias. Nonetheless, the pattern of results points to the possibility that, regardless of the content of the control condition that the participants received, engagement or taking some action may help alleviate depression under the principle of behavioral activation, and these approaches fared better than simply waiting.

Subgroup analysis results also showed that, regardless of baseline severity, depressive symptoms reduced over time, although participants who started off with mild levels of severity consistently recorded a smaller effect size, possibly because of the floor effect. Studies in which there were moderate levels of depressive symptoms at baseline were associated with a steeper drop in symptoms until the medium term, and symptoms then bounced back in the long term. This implies that the participants in those studies may have reached the maximum potential for spontaneous recovery at approximately 48 weeks. Finally, the strongest effect noted in the severe subgroup beyond 48 weeks could be attributed to the exceptional efficacy of the CAU control type that dominated in this set of studies being analyzed.

Limitations

As with any study, this meta-analysis had several limitations. First, the use of pre-post (within-subject) SMD may result in biased outcomes [155]. A reason is that the estimation of pre-post SMD depends on the correlation between pre-post outcomes, which is often not reported in studies. In our meta-analysis, we used a conservative correlation of r=0.59,

```
https://www.jmir.org/2023/1/e39029
```

which was based on the median within-group correlation found across 123 studies in the study by Balk et al [42]. However, given that each study may vary in the correlation estimate, there may be measurement error. Second, the quality of the included studies was not optimal. Almost all the studies (91/107, 85%) demonstrated some concerns associated with blinding issues given the nature of psychological interventions, be they face to face or digital [156], and possible underreporting of blinding procedures [157]. Only 4.7% (5/107) could be judged as high-quality, which was disappointing but understandable. It has been suggested that studies of poor quality generally inflate their effect sizes [158,159]; therefore, our interpretation of the findings should be taken with caution. Although it is difficult to truly blind participants in DPIs, blinding other key persons, including data managers, statisticians, and conclusion makers, is comparatively practical. Nonetheless, researchers should make an effort to blind all parties whenever possible. Mataix-Cols and Andersson [160] recently detailed 10 practical recommendations on blinding that future DPI studies should attend to.

In addition, the high degree of heterogeneity (>75%) among almost all sets of analyses made interpretation very difficult [44]. Despite our efforts to regress the overall effects on age, gender, and education, these individual characteristics were insufficient to explain the heterogeneity. A possible reason for this high heterogeneity may be the use of a relatively broad inclusion criterion that encompassed people with any depressive symptoms along the spectrum, even though studies targeting obvious comorbid conditions, for instance, physical medical conditions, posttraumatic stress disorders, and psychotic disorders, had already been excluded. Nonetheless, we included studies with comorbid anxiety given that it is highly common and can enhance the external validity of our findings. Future analyses may try to narrow down the depression subtypes and focus on people without comorbid conditions.

Some may believe that there is no point in pooling effect sizes of such different conditions and that effect sizes should not be pooled in case of substantial statistical heterogeneity. However, we argue that those who agree to participate in a DPI RCT represent an overarching group of individuals that share a similar mentality, for instance, being open to receiving interventions and self-motivated to change. Moreover, the high heterogeneity provided important insights on the documentation of control procedures and contents. We also recommend future trials to gather information regarding external help-seeking behaviors exhibited by control participants during the study period.

Implications

Despite these limitations, this study is the first comprehensive meta-analytic review that focuses primarily on the control groups of DPI studies. It provides valuable information regarding the magnitude of improvements in depressive symptoms in various control conditions over time. We quantified the within–control-group effect sizes among a fairly large number of DPI RCTs. Our findings have important implications for intervention research and practice. In psychosocial intervention research, studies that adopt a quasi-experimental design might overstate the treatment efficacy by not being able

XSL•FO RenderX

to account for the highly significant nontreatment effects, as quantified in this study. To uphold scientific rigor, we advocate that an RCT design should be perceived as the minimum requirement, not a high standard, for conducting intervention research. Strictly speaking, a quasi-experimental design should be abandoned for this type of research.

This study also provided evidence that depressive symptoms generally decrease over time. The severity of the symptoms reduced significantly within a few weeks even without structural treatment. Here, we must clarify that it is not our intention to discourage help-seeking behaviors or discredit the values of established evidence-based treatments. Instead, we hope that, by informing of a natural remitting trajectory of depression, researchers and practitioners and, most importantly, people who are experiencing various levels of depressive symptoms themselves do not see depression as a never-changing condition and negate the possibility of spontaneous recovery. They may consider adopting watchful waiting when active mental health services are not readily available given that waitlists were found to be efficacious in the short term.

Conclusions

In summary, this meta-analysis focused on the effects of control groups in DPI studies. The results concurred with previous findings on face-to-face psychotherapy studies that control conditions were able to produce small to moderate reductions in depressive symptoms within and beyond 48 weeks. Future studies should continue to investigate the nonspecific effects in intervention studies and explore meaningful moderators to explain the heterogeneity in DPI studies.

Conflicts of Interest

None declared.

Multimedia Appendix 1

Search strategy and severity cutoffs. [PDF File (Adobe PDF File), 127 KB-Multimedia Appendix 1]

Multimedia Appendix 2

Quality assessment (Cochrane risk-of-bias tool for randomized trials version 2). [PDF File (Adobe PDF File), 176 KB-Multimedia Appendix 2]

Multimedia Appendix 3

Forest plots. [PDF File (Adobe PDF File), 311 KB-Multimedia Appendix 3]

Multimedia Appendix 4

Funnel plots. [PDF File (Adobe PDF File), 74 KB-Multimedia Appendix 4]

References

- Baumeister H, Härter M. Prevalence of mental disorders based on general population surveys. Soc Psychiatry Psychiatr Epidemiol 2007 Jul 21;42(7):537-546. [doi: <u>10.1007/s00127-007-0204-1</u>] [Medline: <u>17516013</u>]
- 2. Depression. World Health Organization. 2021 Sep 13. URL: <u>https://www.who.int/news-room/fact-sheets/detail/depression</u> [accessed 2022-04-19]
- 3. Mathers CD, Loncar D. Projections of global mortality and burden of disease from 2002 to 2030. PLoS Med 2006 Nov;3(11):e442 [FREE Full text] [doi: 10.1371/journal.pmed.0030442] [Medline: 17132052]
- Hammar A, Ardal G. Cognitive functioning in major depression--a summary. Front Hum Neurosci 2009;3:26 [FREE Full text] [doi: 10.3389/neuro.09.026.2009] [Medline: 19826496]
- 5. Angermeyer MC, Holzinger A, Matschinger H, Stengler-Wenzke K. Depression and quality of life: results of a follow-up study. Int J Soc Psychiatry 2002 Sep;48(3):189-199. [doi: 10.1177/002076402128783235] [Medline: 12413247]
- Wells KB. The functioning and well-being of depressed patients. JAMA 1989 Aug 18;262(7):914. [doi: 10.1001/jama.1989.03430070062031]
- Chisholm D, Sweeny K, Sheehan P, Rasmussen B, Smit F, Cuijpers P, et al. Scaling-up treatment of depression and anxiety: a global return on investment analysis. Lancet Psychiatry 2016 May;3(5):415-424 [FREE Full text] [doi: 10.1016/S2215-0366(16)30024-4] [Medline: 27083119]
- Wittchen HU, Jacobi F, Rehm J, Gustavsson A, Svensson M, Jönsson B, et al. The size and burden of mental disorders and other disorders of the brain in Europe 2010. Eur Neuropsychopharmacol 2011 Sep;21(9):655-679. [doi: 10.1016/j.euroneuro.2011.07.018] [Medline: 21896369]

- 9. Cuijpers P, Berking M, Andersson G, Quigley L, Kleiboer A, Dobson KS. A meta-analysis of cognitive-behavioural therapy for adult depression, alone and in comparison with other treatments. Can J Psychiatry 2013 Jul;58(7):376-385 [FREE Full text] [doi: 10.1177/070674371305800702] [Medline: 23870719]
- Barth J, Munder T, Gerger H, Nüesch E, Trelle S, Znoj H, et al. Comparative efficacy of seven psychotherapeutic interventions for patients with depression: a network meta-analysis. Focus (Am Psychiatr Publ) 2016 Apr;14(2):229-243 [FREE Full text] [doi: 10.1176/appi.focus.140201] [Medline: 31997951]
- 11. Cuijpers P, Quero S, Dowrick C, Arroll B. Psychological treatment of depression in primary care: recent developments. Curr Psychiatry Rep 2019 Nov 23;21(12):129 [FREE Full text] [doi: 10.1007/s11920-019-1117-x] [Medline: 31760505]
- 12. Cuijpers P, Karyotaki E, Eckshtain D, Ng MY, Corteselli KA, Noma H, et al. Psychotherapy for depression across different age groups: a systematic review and meta-analysis. JAMA Psychiatry 2020 Jul 01;77(7):694-702 [FREE Full text] [doi: 10.1001/jamapsychiatry.2020.0164] [Medline: 32186668]
- 13. Hollon SD. The efficacy and acceptability of psychological interventions for depression: where we are now and where we are going. Epidemiol Psychiatr Sci 2015 Aug 27;25(4):295-300. [doi: 10.1017/s2045796015000748]
- 14. McHugh RK, Whitton SW, Peckham AD, Welge JA, Otto MW. Patient preference for psychological vs pharmacologic treatment of psychiatric disorders. J Clin Psychiatry 2013 Jun 15;74(06):595-602. [doi: <u>10.4088/jcp.12r07757</u>]
- 15. Alonso J, Angermeyer MC, Bernert S, Bruffaerts R, Brugha TS, Bryson H, ESEMeD/MHEDEA 2000 Investigators, European Study of the Epidemiology of Mental Disorders (ESEMeD) Project. Use of mental health services in Europe: results from the European Study of the Epidemiology of Mental Disorders (ESEMeD) project. Acta Psychiatr Scand Suppl 2004(420):47-54. [doi: 10.1111/j.1600-0047.2004.00330.x] [Medline: 15128387]
- Fu Z, Burger H, Arjadi R, Bockting CL. Effectiveness of digital psychological interventions for mental health problems in low-income and middle-income countries: a systematic review and meta-analysis. Lancet Psychiatry 2020 Oct;7(10):851-864. [doi: <u>10.1016/s2215-0366(20)30256-x</u>]
- 17. Andersson G. Internet interventions: past, present and future. Internet Interv 2018 Jun;12:181-188 [FREE Full text] [doi: 10.1016/j.invent.2018.03.008] [Medline: 30135782]
- 18. Selmi PM, Klein MH, Greist JH, Sorrell SP, Erdman HP. Computer-administered cognitive-behavioral therapy for depression. Am J Psychiatry 1990 Jan;147(1):51-56 [FREE Full text] [doi: 10.1176/ajp.147.1.51] [Medline: 2403473]
- 19. Andersson G, Carlbring P, Berger T, Almlöv J, Cuijpers P. What makes Internet therapy work? Cogn Behav Ther 2009;38 Suppl 1:55-60. [doi: 10.1080/16506070902916400] [Medline: 19675956]
- 20. Griffiths KM, Christensen H. Internet-based mental health programs: a powerful tool in the rural medical kit. Aust J Rural Health 2007 Apr;15(2):81-87. [doi: 10.1111/j.1440-1584.2007.00859.x] [Medline: 17441815]
- 21. Gega L, Smith J, Reynolds S. Cognitive behaviour therapy (CBT) for depression by computer vs. therapist: patient experiences and therapeutic processes. Psychother Res 2013 Mar;23(2):218-231. [doi: 10.1080/10503307.2013.766941] [Medline: 23390994]
- 22. Andersson G, Cuijpers P, Carlbring P, Riper H, Hedman E. Guided Internet-based vs. face-to-face cognitive behavior therapy for psychiatric and somatic disorders: a systematic review and meta-analysis. World Psychiatry 2014 Oct;13(3):288-295 [FREE Full text] [doi: 10.1002/wps.20151] [Medline: 25273302]
- 23. Carlbring P, Andersson G, Cuijpers P, Riper H, Hedman-Lagerlöf E. Internet-based vs. face-to-face cognitive behavior therapy for psychiatric and somatic disorders: an updated systematic review and meta-analysis. Cogn Behav Ther 2018 Jan;47(1):1-18. [doi: 10.1080/16506073.2017.1401115] [Medline: 29215315]
- 24. Andersson G, Cuijpers P. Internet-based and other computerized psychological treatments for adult depression: a meta-analysis. Cogn Behav Ther 2009;38(4):196-205. [doi: <u>10.1080/16506070903318960</u>] [Medline: <u>20183695</u>]
- 25. Richards D, Richardson T. Computer-based psychological treatments for depression: a systematic review and meta-analysis. Clin Psychol Rev 2012 Jun;32(4):329-342. [doi: 10.1016/j.cpr.2012.02.004] [Medline: 22466510]
- 26. Josephine K, Josefine L, Philipp D, David E, Harald B. Internet- and mobile-based depression interventions for people with diagnosed depression: a systematic review and meta-analysis. J Affect Disord 2017 Dec 01;223:28-40. [doi: 10.1016/j.jad.2017.07.021] [Medline: 28715726]
- 27. Moshe I, Terhorst Y, Philippi P, Domhardt M, Cuijpers P, Cristea I, et al. Digital interventions for the treatment of depression: a meta-analytic review. Psychol Bull 2021 Aug;147(8):749-786. [doi: 10.1037/bul0000334] [Medline: 34898233]
- Ormel J, Kessler R, Schoevers R. Depression: more treatment but no drop in prevalence: how effective is treatment? And can we do better? Curr Opin Psychiatry 2019 Jul;32(4):348-354. [doi: <u>10.1097/YCO.0000000000005055</u>] [Medline: <u>30855297</u>]
- 29. Mohr DC, Spring B, Freedland KE, Beckner V, Arean P, Hollon SD, et al. The selection and design of control conditions for randomized controlled trials of psychological interventions. Psychother Psychosom 2009;78(5):275-284. [doi: 10.1159/000228248] [Medline: 19602916]
- Mohr DC, Ho J, Hart TL, Baron KG, Berendsen M, Beckner V, et al. Control condition design and implementation features in controlled trials: a meta-analysis of trials evaluating psychotherapy for depression. Transl Behav Med 2014 Dec 2;4(4):407-423 [FREE Full text] [doi: 10.1007/s13142-014-0262-3] [Medline: 25584090]

- 31. Cuijpers P, Driessen E, Hollon SD, van Oppen P, Barth J, Andersson G. The efficacy of non-directive supportive therapy for adult depression: a meta-analysis. Clin Psychol Rev 2012 Jun;32(4):280-291. [doi: <u>10.1016/j.cpr.2012.01.003</u>] [Medline: <u>22466509</u>]
- Cuijpers P, Karyotaki E, Weitz E, Andersson G, Hollon SD, van Straten A. The effects of psychotherapies for major depression in adults on remission, recovery and improvement: a meta-analysis. J Affect Disord 2014 Apr;159:118-126. [doi: <u>10.1016/j.jad.2014.02.026</u>] [Medline: <u>24679399</u>]
- Cuijpers P, Quero S, Papola D, Cristea IA, Karyotaki E. Care-as-usual control groups across different settings in randomized trials on psychotherapy for adult depression: a meta-analysis. Psychol Med 2021 Mar 17;51(4):634-644. [doi: 10.1017/S0033291719003581] [Medline: <u>31843031</u>]
- 34. Whiteford HA, Harris MG, McKeon G, Baxter A, Pennell C, Barendregt JJ, et al. Estimating remission from untreated major depression: a systematic review and meta-analysis. Psychol Med 2012 Aug 10;43(8):1569-1585. [doi: 10.1017/s0033291712001717]
- 35. Furukawa TA, Noma H, Caldwell DM, Honyashiki M, Shinohara K, Imai H, et al. Waiting list may be a nocebo condition in psychotherapy trials: a contribution from network meta-analysis. Acta Psychiatr Scand 2014 Sep;130(3):181-192. [doi: 10.1111/acps.12275] [Medline: 24697518]
- 36. Torous J, Jän Myrick K, Rauseo-Ricupero N, Firth J. Digital mental health and COVID-19: using technology today to accelerate the curve on access and quality tomorrow. JMIR Ment Health 2020 Mar 26;7(3):e18848 [FREE Full text] [doi: 10.2196/18848] [Medline: 32213476]
- 37. Cao L, Chongsuvivatwong V, McNeil EB. The sociodemographic digital divide in mobile health app use among clients at outpatient departments in inner Mongolia, China: cross-sectional survey study. JMIR Hum Factors 2022 May 19;9(2):e36962 [FREE Full text] [doi: 10.2196/36962] [Medline: 35587367]
- 38. Moher D, Shamseer L, Clarke M, Ghersi D, Liberati A, Petticrew M, PRISMA-P Group. Preferred reporting items for systematic review and meta-analysis protocols (PRISMA-P) 2015 statement. Syst Rev 2015 Jan 01;4(1):1 [FREE Full text] [doi: 10.1186/2046-4053-4-1] [Medline: 25554246]
- 39. Mueen Ahmed KK, Dhubaib BE. Zotero: a bibliographic assistant to researcher. J Pharmacol Pharmacotherapeutics 2022 Apr 11;2(4):304-305. [doi: 10.4103/0976-500x.85940]
- 40. Sterne JA, Savović J, Page MJ, Elbers RG, Blencowe NS, Boutron I, et al. RoB 2: a revised tool for assessing risk of bias in randomised trials. BMJ 2019 Aug 28;366:14898 [FREE Full text] [doi: 10.1136/bmj.14898] [Medline: 31462531]
- 41. Comprehensive Meta-Analysis Software (CMA). Comprehensive Meta-Analysis. URL: <u>https://www.meta-analysis.com/index.php?cart=BB9R6657653</u> [accessed 2022-04-23]
- 42. U. S. Department Human Services, Agency for and Quality. Empirical Assessment of Within-Arm Correlation Imputation in Trials of Continuous Outcomes. Scotts Valley, California, US: CreateSpace Independent Publishing Platform; 2013.
- 43. Lachenbruch PA, Cohen J. Statistical power analysis for the behavioral sciences (2nd ed.). J Am Stat Assoc 1989 Dec;84(408):1096. [doi: 10.2307/2290095]
- 44. Higgins JP, Thompson SG, Deeks JJ, Altman DG. Measuring inconsistency in meta-analyses. BMJ 2003 Sep 06;327(7414):557-560 [FREE Full text] [doi: 10.1136/bmj.327.7414.557] [Medline: 12958120]
- 45. Egger M, Davey Smith G, Schneider M, Minder C. Bias in meta-analysis detected by a simple, graphical test. BMJ 1997 Sep 13;315(7109):629-634 [FREE Full text] [doi: 10.1136/bmj.315.7109.629] [Medline: 9310563]
- 46. Duval S, Tweedie R. Trim and fill: a simple funnel-plot-based method of testing and adjusting for publication bias in meta-analysis. Biometrics 2000 Jun;56(2):455-463. [doi: <u>10.1111/j.0006-341x.2000.00455.x</u>] [Medline: <u>10877304</u>]
- 47. Al-Alawi M, McCall RK, Sultan A, Al Balushi N, Al-Mahrouqi T, Al Ghailani A, et al. Efficacy of a six-week-long therapist-guided online therapy versus self-help internet-based therapy for COVID-19-induced anxiety and depression: open-label, pragmatic, randomized controlled trial. JMIR Ment Health 2021 Feb 12;8(2):e26683 [FREE Full text] [doi: 10.2196/26683] [Medline: 33512323]
- 48. Andersson G, Bergström J, Holländare F, Carlbring P, Kaldo V, Ekselius L. Internet-based self-help for depression: randomised controlled trial. Br J Psychiatry 2005 Nov;187:456-461. [doi: 10.1192/bjp.187.5.456] [Medline: 16260822]
- 49. Beevers CG, Pearson R, Hoffman JS, Foulser AA, Shumake J, Meyer B. Effectiveness of an internet intervention (Deprexis) for depression in a united states adult sample: a parallel-group pragmatic randomized controlled trial. J Consult Clin Psychol 2017 Apr;85(4):367-380. [doi: 10.1037/ccp0000171] [Medline: 28230390]
- 50. Berger T, Krieger T, Sude K, Meyer B, Maercker A. Evaluating an e-mental health program ("deprexis") as adjunctive treatment tool in psychotherapy for depression: results of a pragmatic randomized controlled trial. J Affect Disord 2018 Feb;227:455-462. [doi: 10.1016/j.jad.2017.11.021] [Medline: 29154168]
- Birney AJ, Gunn R, Russell JK, Ary DV. MoodHacker mobile web app with email for adults to self-manage mild-to-moderate depression: randomized controlled trial. JMIR Mhealth Uhealth 2016 Jan 26;4(1):e8 [FREE Full text] [doi: 10.2196/mhealth.4231] [Medline: 26813737]
- 52. Bohlmeijer ET, Kraiss JT, Watkins P, Schotanus-Dijkstra M. Promoting gratitude as a resource for sustainable mental health: results of a 3-armed randomized controlled trial up to 6 months follow-up. J Happiness Stud 2020 May 07;22(3):1011-1032. [doi: 10.1007/s10902-020-00261-5]

- 53. Boschloo L, Cuijpers P, Karyotaki E, Berger T, Moritz S, Meyer B, et al. Symptom-specific effectiveness of an internet-based intervention in the treatment of mild to moderate depressive symptomatology: the potential of network estimation techniques. Behav Res Ther 2019 Nov;122:103440. [doi: 10.1016/j.brat.2019.103440] [Medline: 31542565]
- 54. Braun L, Titzler I, Terhorst Y, Freund J, Thielecke J, Ebert DD, et al. Effectiveness of guided internet-based interventions in the indicated prevention of depression in green professions (PROD-A): results of a pragmatic randomized controlled trial. J Affect Disord 2021 Jan 01;278:658-671. [doi: 10.1016/j.jad.2020.09.066] [Medline: 33096333]
- 55. Browning M, Holmes EA, Charles M, Cowen PJ, Harmer CJ. Using attentional bias modification as a cognitive vaccine against depression. Biol Psychiatry 2012 Oct 01;72(7):572-579 [FREE Full text] [doi: 10.1016/j.biopsych.2012.04.014] [Medline: 22579509]
- 56. Buntrock C, Ebert D, Lehr D, Riper H, Smit F, Cuijpers P, et al. Effectiveness of a web-based cognitive behavioural intervention for subthreshold depression: pragmatic randomised controlled trial. Psychother Psychosom 2015;84(6):348-358. [doi: 10.1159/000438673] [Medline: 26398885]
- 57. Calkins AW, McMorran KE, Siegle GJ, Otto MW. The effects of computerized cognitive control training on community adults with depressed mood. Behav Cogn Psychother 2014 Mar 03;43(5):578-589. [doi: 10.1017/s1352465814000046]
- Choi I, Zou J, Titov N, Dear BF, Li S, Johnston L, et al. Culturally attuned Internet treatment for depression amongst Chinese Australians: a randomised controlled trial. J Affect Disord 2012 Feb;136(3):459-468. [doi: <u>10.1016/j.jad.2011.11.003</u>] [Medline: <u>22177742</u>]
- 59. Clarke G, Eubanks D, Reid E, Kelleher C, O'Connor E, DeBar LL, et al. Overcoming Depression on the Internet (ODIN) (2): a randomized trial of a self-help depression skills program with reminders. J Med Internet Res 2005 Jun 21;7(2):e16 [FREE Full text] [doi: 10.2196/jmir.7.2.e16] [Medline: 15998607]
- 60. Clarke G, Kelleher C, Hornbrook M, Debar L, Dickerson J, Gullion C. Randomized effectiveness trial of an internet, pure self-help, cognitive behavioral intervention for depressive symptoms in young adults. Cogn Behav Ther 2009;38(4):222-234 [FREE Full text] [doi: 10.1080/16506070802675353] [Medline: 19440896]
- 61. Dainer-Best J, Shumake JD, Beevers CG. Positive imagery training increases positive self-referent cognition in depression. Behav Res Ther 2018 Dec;111:72-83 [FREE Full text] [doi: 10.1016/j.brat.2018.09.010] [Medline: 30321746]
- 62. Day V, McGrath PJ, Wojtowicz M. Internet-based guided self-help for university students with anxiety, depression and stress: a randomized controlled clinical trial. Behav Res Ther 2013 Jul;51(7):344-351. [doi: <u>10.1016/j.brat.2013.03.003</u>] [Medline: <u>23639300</u>]
- 63. de Graaf L, Gerhards S, Arntz A, Riper H, Metsemakers J, Evers S, et al. One-year follow-up results of unsupported online computerized cognitive behavioural therapy for depression in primary care: a randomized trial. J Behav Ther Exp Psychiatry 2011 Mar;42(1):89-95. [doi: 10.1016/j.jbtep.2010.07.003] [Medline: 20723885]
- 64. Eriksson MC, Kivi M, Hange D, Petersson E, Ariai N, Häggblad P, et al. Long-term effects of Internet-delivered cognitive behavioral therapy for depression in primary care the PRIM-NET controlled trial. Scand J Prim Health Care 2017 Jun 06;35(2):126-136 [FREE Full text] [doi: 10.1080/02813432.2017.1333299] [Medline: 28585868]
- 65. Flygare A, Engström I, Hasselgren M, Jansson-Fröjmark M, Frejgrim R, Andersson G, et al. Internet-based CBT for patients with depressive disorders in primary and psychiatric care: is it effective and does comorbidity affect outcome? Internet Interv 2020 Mar;19:100303 [FREE Full text] [doi: 10.1016/j.invent.2019.100303] [Medline: 32055451]
- 66. Fonseca A, Alves S, Monteiro F, Gorayeb R, Canavarro MC. Be a mom, a web-based intervention to prevent postpartum depression: results from a pilot randomized controlled trial. Behav Ther 2020 Jul;51(4):616-633. [doi: 10.1016/j.beth.2019.09.007] [Medline: 32586434]
- 67. Geraedts AS, Kleiboer AM, Twisk J, Wiezer NM, van Mechelen W, Cuijpers P. Long-term results of a web-based guided self-help intervention for employees with depressive symptoms: randomized controlled trial. J Med Internet Res 2014 Jul 09;16(7):e168 [FREE Full text] [doi: 10.2196/jmir.3539] [Medline: 25008127]
- 68. Gilbody S, Littlewood E, Hewitt C, Brierley G, Tharmanathan P, Araya R, REEACT Team. Computerised cognitive behaviour therapy (cCBT) as treatment for depression in primary care (REEACT trial): large scale pragmatic randomised controlled trial. BMJ 2015 Nov 11;351:h5627 [FREE Full text] [doi: 10.1136/bmj.h5627] [Medline: 26559241]
- 69. Gili M, Castro A, García-Palacios A, Garcia-Campayo J, Mayoral-Cleries F, Botella C, et al. Efficacy of three low-intensity, internet-based psychological interventions for the treatment of depression in primary care: randomized controlled trial. J Med Internet Res 2020 Jun 5;22(6):e15845. [doi: 10.2196/15845]
- Hallford D, Austin D, Takano K, Fuller-Tyszkiewicz M, Raes F. Computerized Memory Specificity Training (c-MeST) for major depression: a randomised controlled trial. Behav Res Ther 2021 Jan;136:103783. [doi: <u>10.1016/j.brat.2020.103783</u>] [Medline: <u>33291054</u>]
- 71. Hallgren M, Helgadóttir B, Herring MP, Zeebari Z, Lindefors N, Kaldo V, et al. Exercise and internet-based cognitive-behavioural therapy for depression: multicentre randomised controlled trial with 12-month follow-up. Br J Psychiatry 2016 Nov 02;209(5):414-420 [FREE Full text] [doi: 10.1192/bjp.bp.115.177576] [Medline: 27609813]
- 72. Hange D, Ariai N, Kivi M, Eriksson M, Nejati S, Petersson E. The impact of internet-based cognitive behavior therapy on work ability in patients with depression a randomized controlled study. IJGM 2017 May;Volume 10:151-159. [doi: 10.2147/ijgm.s129710]

https://www.jmir.org/2023/1/e39029

- 73. Harrer M, Apolinário-Hagen J, Fritsche L, Salewski C, Zarski A, Lehr D, et al. Effect of an internet- and app-based stress intervention compared to online psychoeducation in university students with depressive symptoms: results of a randomized controlled trial. Internet Interv 2021 Apr;24:100374 [FREE Full text] [doi: 10.1016/j.invent.2021.100374] [Medline: 33718001]
- 74. Hatcher S, Whittaker R, Patton M, Miles WS, Ralph N, Kercher K, et al. Web-based therapy plus support by a coach in depressed patients referred to secondary mental health care: randomized controlled trial. JMIR Ment Health 2018 Jan 23;5(1):e5 [FREE Full text] [doi: 10.2196/mental.8510] [Medline: 29362207]
- 75. Heim E, Ramia JA, Hana RA, Burchert S, Carswell K, Cornelisz I, et al. Step-by-step: feasibility randomised controlled trial of a mobile-based intervention for depression among populations affected by adversity in Lebanon. Internet Interv 2021 Apr;24:100380 [FREE Full text] [doi: 10.1016/j.invent.2021.100380] [Medline: <u>33747798</u>]
- 76. Hirsch CR, Krahé C, Whyte J, Loizou S, Bridge L, Norton S, et al. Interpretation training to target repetitive negative thinking in generalized anxiety disorder and depression. J Consult Clin Psychol 2018 Dec;86(12):1017-1030. [doi: 10.1037/ccp0000310] [Medline: 30507227]
- Hobfoll SE, Blais RK, Stevens NR, Walt L, Gengler R. Vets prevail online intervention reduces PTSD and depression in veterans with mild-to-moderate symptoms. J Consult Clin Psychol 2016 Jan;84(1):31-42. [doi: <u>10.1037/ccp0000041</u>] [Medline: <u>26322788</u>]
- 78. Høifødt RS, Lillevoll KR, Griffiths KM, Wilsgaard T, Eisemann M, Waterloo K, et al. The clinical effectiveness of web-based cognitive behavioral therapy with face-to-face therapist support for depressed primary care patients: randomized controlled trial. J Med Internet Res 2013 Aug 05;15(8):e153 [FREE Full text] [doi: 10.2196/jmir.2714] [Medline: 23916965]
- 79. Holländare F, Johnsson S, Randestad M, Tillfors M, Carlbring P, Andersson G, et al. Randomized trial of internet-based relapse prevention for partially remitted depression. Acta Psychiatr Scand 2011 Oct;124(4):285-294. [doi: 10.1111/j.1600-0447.2011.01698.x] [Medline: 21401534]
- Holst A, Björkelund C, Metsini A, Madsen J, Hange D, Petersson EL, et al. Cost-effectiveness analysis of internet-mediated cognitive behavioural therapy for depression in the primary care setting: results based on a controlled trial. BMJ Open 2018 Jun 14;8(6):e019716 [FREE Full text] [doi: 10.1136/bmjopen-2017-019716] [Medline: 29903785]
- Hoorelbeke K, Koster EH. Internet-delivered cognitive control training as a preventive intervention for remitted depressed patients: evidence from a double-blind randomized controlled trial study. J Consult Clin Psychol 2017 Feb;85(2):135-146. [doi: <u>10.1037/ccp0000128</u>] [Medline: <u>27362792</u>]
- Jelinek L, Arlt S, Moritz S, Schröder J, Westermann S, Cludius B. Brief web-based intervention for depression: randomized controlled trial on behavioral activation. J Med Internet Res 2020 Mar 26;22(3):e15312 [FREE Full text] [doi: 10.2196/15312] [Medline: 32213470]
- Johansson O, Bjärehed J, Andersson G, Carlbring P, Lundh L. Effectiveness of guided internet-delivered cognitive behavior therapy for depression in routine psychiatry: a randomized controlled trial. Internet Interv 2019 Sep;17:100247 [FREE Full text] [doi: 10.1016/j.invent.2019.100247] [Medline: 31249791]
- Johansson R, Björklund M, Hornborg C, Karlsson S, Hesser H, Ljótsson B, et al. Affect-focused psychodynamic psychotherapy for depression and anxiety through the Internet: a randomized controlled trial. PeerJ 2013;1:e102 [FREE Full text] [doi: 10.7717/peerj.102] [Medline: 23862104]
- 85. Johansson R, Ekbladh S, Hebert A, Lindström M, Möller S, Petitt E, et al. Psychodynamic guided self-help for adult depression through the internet: a randomised controlled trial. PLoS One 2012 May 29;7(5):e38021 [FREE Full text] [doi: 10.1371/journal.pone.0038021] [Medline: 22741027]
- 86. Johansson R, Sjöberg E, Sjögren M, Johnsson E, Carlbring P, Andersson T, et al. Tailored vs. standardized internet-based cognitive behavior therapy for depression and comorbid symptoms: a randomized controlled trial. PLoS One 2012;7(5):e36905 [FREE Full text] [doi: 10.1371/journal.pone.0036905] [Medline: 22615841]
- Kessler D, Lewis G, Kaur S, Wiles N, King M, Weich S, et al. Therapist-delivered Internet psychotherapy for depression in primary care: a randomised controlled trial. Lancet 2009 Aug 22;374(9690):628-634. [doi: 10.1016/S0140-6736(09)61257-5] [Medline: 19700005]
- Kivi M, Eriksson MC, Hange D, Petersson E, Vernmark K, Johansson B, et al. Internet-based therapy for mild to moderate depression in Swedish primary care: short term results from the PRIM-NET randomized controlled trial. Cogn Behav Ther 2014 Jun 09;43(4):289-298 [FREE Full text] [doi: 10.1080/16506073.2014.921834] [Medline: 24911260]
- Kladnitski N, Smith J, Uppal S, James MA, Allen AR, Andrews G, et al. Transdiagnostic internet-delivered CBT and mindfulness-based treatment for depression and anxiety: a randomised controlled trial. Internet Interv 2020 Apr;20:100310 [FREE Full text] [doi: 10.1016/j.invent.2020.100310] [Medline: 32140427]
- 90. Klein JP, Späth C, Schröder J, Meyer B, Greiner W, Hautzinger M, et al. Time to remission from mild to moderate depressive symptoms: one year results from the EVIDENT-study, an RCT of an internet intervention for depression. Behav Res Ther 2017 Oct;97:154-162. [doi: 10.1016/j.brat.2017.07.013] [Medline: 28797829]
- 91. Kok G, Burger H, Riper H, Cuijpers P, Dekker J, van Marwijk H, et al. The three-month effect of mobile internet-based cognitive therapy on the course of depressive symptoms in remitted recurrently depressed patients: results of a randomized controlled trial. Psychother Psychosom 2015 Feb 21;84(2):90-99. [doi: 10.1159/000369469] [Medline: 25721915]

- 92. Levesque DA, Van Marter DF, Schneider RJ, Bauer MR, Goldberg DN, Prochaska JO, et al. Randomized trial of a computer-tailored intervention for patients with depression. Am J Health Promot 2011 Nov 01;26(2):77-89. [doi: 10.4278/ajhp.090123-quan-27]
- 93. Levin W, Campbell DR, McGovern KB, Gau JM, Kosty DB, Seeley JR, et al. A computer-assisted depression intervention in primary care. Psychol Med 2010 Oct 20;41(7):1373-1383. [doi: 10.1017/s0033291710001935]
- 94. Lindegaard T, Seaton F, Halaj A, Berg M, Kashoush F, Barchini R, et al. Internet-based cognitive behavioural therapy for depression and anxiety among Arabic-speaking individuals in Sweden: a pilot randomized controlled trial. Cogn Behav Ther 2021 Jan 30;50(1):47-66 [FREE Full text] [doi: 10.1080/16506073.2020.1771414] [Medline: 32603632]
- 95. Lokman S, Leone SS, Sommers-Spijkerman M, van der Poel A, Smit F, Boon B. Complaint-directed mini-interventions for depressive complaints: a randomized controlled trial of unguided web-based self-help interventions. J Med Internet Res 2017 Jan 04;19(1):e4 [FREE Full text] [doi: 10.2196/jmir.6581] [Medline: 28052840]
- 96. Loughnan SA, Sie A, Hobbs MJ, Joubert AE, Smith J, Haskelberg H, et al. A randomized controlled trial of 'MUMentum Pregnancy': internet-delivered cognitive behavioral therapy program for antenatal anxiety and depression. J Affect Disord 2019 Jan 15;243:381-390. [doi: 10.1016/j.jad.2018.09.057] [Medline: 30266030]
- 97. Loughnan SA, Butler C, Sie AA, Grierson AB, Chen AZ, Hobbs MJ, et al. A randomised controlled trial of 'MUMentum postnatal': internet-delivered cognitive behavioural therapy for anxiety and depression in postpartum women. Behav Res Ther 2019 May;116:94-103. [doi: 10.1016/j.brat.2019.03.001] [Medline: 30877878]
- 98. Lu SH, Assudani HA, Kwek TR, Ng SW, Teoh TE, Tan GC. A randomised controlled trial of clinician-guided internet-based cognitive behavioural therapy for depressed patients in Singapore. Front Psychol 2021 Jul 29;12:668384 [FREE Full text] [doi: 10.3389/fpsyg.2021.668384] [Medline: 34393903]
- 99. Lüdtke T, Westermann S, Pult LK, Schneider BC, Pfuhl G, Moritz S. Evaluation of a brief unguided psychological online intervention for depression: a controlled trial including exploratory moderator analyses. Internet Intervent 2018 Sep;13:73-81. [doi: 10.1016/J.INVENT.2018.06.004]
- 100. Lukas CA, Berking M. Blending group-based psychoeducation with a smartphone intervention for the reduction of depressive symptoms: results of a randomized controlled pilot study. Pilot Feasibility Stud 2021 Feb 24;7(1):57 [FREE Full text] [doi: 10.1186/s40814-021-00799-y] [Medline: 33627198]
- 101. McCloud T, Jones R, Lewis G, Bell V, Tsakanikos E. Effectiveness of a mobile app intervention for anxiety and depression symptoms in university students: randomized controlled trial. JMIR Mhealth Uhealth 2020 Jul 31;8(7):e15418 [FREE Full text] [doi: 10.2196/15418] [Medline: 32735221]
- 102. Meglic M, Furlan M, Kuzmanic M, Kozel D, Baraga D, Kuhar I, et al. Feasibility of an eHealth service to support collaborative depression care: results of a pilot study. J Med Internet Res 2010 Dec 19;12(5):e63 [FREE Full text] [doi: 10.2196/jmir.1510] [Medline: 21172765]
- 103. Meyer B, Bierbrodt J, Schröder J, Berger T, Beevers CG, Weiss M, et al. Effects of an Internet intervention (Deprexis) on severe depression symptoms: randomized controlled trial. Internet Intervent 2015 Mar;2(1):48-59. [doi: <u>10.1016/j.invent.2014.12.003</u>]
- 104. Milgrom J, Danaher BG, Gemmill AW, Holt C, Holt CJ, Seeley JR, et al. Internet cognitive behavioral therapy for women with postnatal depression: a randomized controlled trial of MumMoodBooster. J Med Internet Res 2016 Mar 07;18(3):e54 [FREE Full text] [doi: 10.2196/jmir.4993] [Medline: 26952645]
- 105. Mira A, Bretón-López J, García-Palacios A, Quero S, Baños RM, Botella C. An internet-based program for depressive symptoms using human and automated support: a randomized controlled trial. Neuropsychiatr Dis Treat 2017 Mar;Volume 13:987-1006. [doi: 10.2147/ndt.s130994]
- 106. Moberg C, Niles A, Beermann D. Guided self-help works: randomized waitlist controlled trial of pacifica, a mobile app integrating cognitive behavioral therapy and mindfulness for stress, anxiety, and depression. J Med Internet Res 2019 Jun 08;21(6):e12556 [FREE Full text] [doi: 10.2196/12556] [Medline: 31199319]
- 107. Monteiro F, Pereira M, Canavarro MC, Fonseca A. Be a mom's efficacy in enhancing positive mental health among postpartum women presenting low risk for postpartum depression: results from a pilot randomized trial. Int J Environ Res Public Health 2020 Jun 29;17(13):4679 [FREE Full text] [doi: 10.3390/ijerph17134679] [Medline: 32610640]
- 108. Montero-Marín J, Araya R, Pérez-Yus MC, Mayoral F, Gili M, Botella C, et al. An internet-based intervention for depression in primary care in Spain: a randomized controlled trial. J Med Internet Res 2016 Aug 26;18(8):e231 [FREE Full text] [doi: 10.2196/jmir.5695] [Medline: 27565118]
- 109. Morgan AJ, Jorm AF, Mackinnon AJ. Email-based promotion of self-help for subthreshold depression: mood memos randomised controlled trial. Br J Psychiatry 2012 May;200(5):412-418. [doi: <u>10.1192/bjp.bp.111.101394</u>] [Medline: <u>22442102</u>]
- Morgan AJ, Jorm AF, Mackinnon AJ. Self-help for depression via e-mail: a randomised controlled trial of effects on depression and self-help behaviour. PLoS One 2013 Jun 21;8(6):e66537 [FREE Full text] [doi: 10.1371/journal.pone.0066537] [Medline: 23805231]
- 111. Moritz S, Schilling L, Hauschildt M, Schröder J, Treszl A. A randomized controlled trial of internet-based therapy in depression. Behav Res Ther 2012 Aug;50(7-8):513-521. [doi: <u>10.1016/j.brat.2012.04.006</u>] [Medline: <u>22677231</u>]

- 112. Mullin A, Dear BF, Karin E, Wootton BM, Staples LG, Johnston L, et al. The UniWellbeing course: a randomised controlled trial of a transdiagnostic internet-delivered cognitive behavioural therapy (CBT) programme for university students with symptoms of anxiety and depression. Internet Intervent 2015 May;2(2):128-136 [FREE Full text] [doi: 10.1016/j.invent.2015.02.002]
- 113. Newby JM, Mackenzie A, Williams AD, McIntyre K, Watts S, Wong N, et al. Internet cognitive behavioural therapy for mixed anxiety and depression: a randomized controlled trial and evidence of effectiveness in primary care. Psychol Med 2013 Feb 18;43(12):2635-2648. [doi: 10.1017/s0033291713000111]
- 114. Newby JM, Lang T, Werner-Seidler A, Holmes E, Moulds ML. Alleviating distressing intrusive memories in depression: a comparison between computerised cognitive bias modification and cognitive behavioural education. Behav Res Ther 2014 May;56(100):60-67. [doi: 10.1016/j.brat.2014.03.001] [Medline: 24685536]
- 115. Noguchi R, Sekizawa Y, So M, Yamaguchi S, Shimizu E. Effects of five-minute internet-based cognitive behavioral therapy and simplified emotion-focused mindfulness on depressive symptoms: a randomized controlled trial. BMC Psychiatry 2017 Mar 04;17(1):85 [FREE Full text] [doi: 10.1186/s12888-017-1248-8] [Medline: 28259151]
- 116. Nygren T, Brohede D, Koshnaw K, Osman SS, Johansson R, Andersson G. Internet-based treatment of depressive symptoms in a Kurdish population: a randomized controlled trial. J Clin Psychol 2019 Jun 31;75(6):985-998. [doi: <u>10.1002/jclp.22753</u>] [Medline: <u>30702758</u>]
- 117. O'Mahen HA, Richards DA, Woodford J, Wilkinson E, McGinley J, Taylor RS, et al. Netmums: a phase II randomized controlled trial of a guided internet behavioural activation treatment for postpartum depression. Psychol Med 2014 Jun;44(8):1675-1689 [FREE Full text] [doi: 10.1017/S0033291713002092] [Medline: 24148703]
- 118. Oehler C, Görges F, Rogalla M, Rummel-Kluge C, Hegerl U. Efficacy of a guided web-based self-management intervention for depression or dysthymia: randomized controlled trial with a 12-month follow-up using an active control condition. J Med Internet Res 2020 Jul 14;22(7):e15361 [FREE Full text] [doi: 10.2196/15361] [Medline: 32673233]
- Ofoegbu T, Asogwa U, Otu M, Ibenegbu C, Muhammed A, Eze B. Efficacy of guided internet-assisted intervention on depression reduction among educational technology students of Nigerian universities. Medicine (Baltimore) 2020 Feb;99(6):e18774 [FREE Full text] [doi: 10.1097/MD.000000000018774] [Medline: 32028389]
- 120. Pfeiffer PN, Pope B, Houck M, Benn-Burton W, Zivin K, Ganoczy D, et al. Effectiveness of peer-supported computer-based CBT for depression among veterans in primary care. Psychiatr Serv 2020 Mar 01;71(3):256-262. [doi: 10.1176/appi.ps.201900283] [Medline: <u>31931686</u>]
- 121. Phillips R, Schneider J, Molosankwe I, Leese M, Foroushani PS, Grime P, et al. Randomized controlled trial of computerized cognitive behavioural therapy for depressive symptoms: effectiveness and costs of a workplace intervention. Psychol Med 2014 Mar;44(4):741-752 [FREE Full text] [doi: 10.1017/S0033291713001323] [Medline: 23795621]
- 122. Pictet A, Jermann F, Ceschi G. When less could be more: investigating the effects of a brief internet-based imagery cognitive bias modification intervention in depression. Behav Res Ther 2016 Sep;84:45-51. [doi: 10.1016/j.brat.2016.07.008] [Medline: 27485252]
- 123. Pots WT, Fledderus M, Meulenbeek PA, ten Klooster PM, Schreurs KM, Bohlmeijer ET. Acceptance and commitment therapy as a web-based intervention for depressive symptoms: randomised controlled trial. Br J Psychiatry 2016 Jan;208(1):69-77. [doi: 10.1192/bjp.bp.114.146068] [Medline: 26250745]
- 124. Proudfoot J, Goldberg D, Mann A, Everitt B, Marks I, Gray JA. Computerized, interactive, multimedia cognitive-behavioural program for anxiety and depression in general practice. Psychol Med 2003 Feb 14;33(2):217-227. [doi: 10.1017/s0033291702007225] [Medline: 12622301]
- 125. Proudfoot J, Ryden C, Everitt B, Shapiro DA, Goldberg D, Mann A, et al. Clinical efficacy of computerised cognitive-behavioural therapy for anxiety and depression in primary care: randomised controlled trial. Br J Psychiatry 2004 Jul 01;185(1):46-54. [doi: 10.1192/bjp.185.1.46] [Medline: 15231555]
- 126. Proudfoot J, Clarke J, Birch M, Whitton AE, Parker G, Manicavasagar V, et al. Impact of a mobile phone and web program on symptom and functional outcomes for people with mild-to-moderate depression, anxiety and stress: a randomised controlled trial. BMC Psychiatry 2013 Nov 18;13:312 [FREE Full text] [doi: 10.1186/1471-244X-13-312] [Medline: 24237617]
- 127. Reins JA, Boß L, Lehr D, Berking M, Ebert DD. The more I got, the less I need? Efficacy of Internet-based guided self-help compared to online psychoeducation for major depressive disorder. J Affect Disord 2019 Mar 01;246:695-705. [doi: 10.1016/j.jad.2018.12.065] [Medline: 30611913]
- 128. Richards D, Timulak L, O'Brien E, Hayes C, Vigano N, Sharry J, et al. A randomized controlled trial of an internet-delivered treatment: its potential as a low-intensity community intervention for adults with symptoms of depression. Behav Res Ther 2015 Dec;75:20-31. [doi: 10.1016/j.brat.2015.10.005] [Medline: 26523885]
- 129. Richards D, Enrique A, Eilert N, Franklin M, Palacios J, Duffy D, et al. Erratum: author correction: a pragmatic randomized waitlist-controlled effectiveness and cost-effectiveness trial of digital interventions for depression and anxiety. NPJ Digit Med 2020 Jun 30;3(1):91 [FREE Full text] [doi: 10.1038/s41746-020-0298-3] [Medline: 32637656]
- 130. Ritvo P, Knyahnytska Y, Pirbaglou M, Wang W, Tomlinson G, Zhao H, et al. Online mindfulness-based cognitive behavioral therapy intervention for youth with major depressive disorders: randomized controlled trial. J Med Internet Res 2021 Mar 10;23(3):e24380 [FREE Full text] [doi: 10.2196/24380] [Medline: 33688840]

- 131. Robichaud M, Talbot F, Titov N, Dear BF, Hadjistavropoulos HD, Hadjistavropoulos T, et al. Facilitating access to iCBT: a randomized controlled trial assessing a translated version of an empirically validated program using a minimally monitored delivery model. Behav Cogn Psychother 2019 Aug 16;48(2):185-202. [doi: 10.1017/s135246581900047x]
- 132. Roepke AM, Jaffee SR, Riffle OM, McGonigal J, Broome R, Maxwell B. Randomized controlled trial of SuperBetter, a smartphone-based/internet-based self-help tool to reduce depressive symptoms. Games Health J 2015 Jun;4(3):235-246. [doi: 10.1089/g4h.2014.0046] [Medline: 26182069]
- 133. Rollman BL, Herbeck Belnap B, Abebe KZ, Spring MB, Rotondi AJ, Rothenberger SD, et al. Effectiveness of online collaborative care for treating mood and anxiety disorders in primary care: a randomized clinical trial. JAMA Psychiatry 2018 Jan 01;75(1):56-64 [FREE Full text] [doi: 10.1001/jamapsychiatry.2017.3379] [Medline: 29117275]
- 134. Romero-Sanchiz P, Nogueira-Arjona R, García-Ruiz A, Luciano JV, García Campayo J, Gili M, et al. Economic evaluation of a guided and unguided internet-based CBT intervention for major depression: results from a multi-center, three-armed randomized controlled trial conducted in primary care. PLoS One 2017;12(2):e0172741 [FREE Full text] [doi: 10.1371/journal.pone.0172741] [Medline: 28241025]
- 135. Rosso IM, Killgore WD, Olson EA, Webb CA, Fukunaga R, Auerbach RP, et al. Internet-based cognitive behavior therapy for major depressive disorder: a randomized controlled trial. Depress Anxiety 2017 Mar 23;34(3):236-245 [FREE Full text] [doi: 10.1002/da.22590] [Medline: 28009467]
- 136. Ruehlman L, Karoly P. A pilot test of Internet-delivered brief interactive training sessions for depression: evaluating dropout, uptake, adherence, and outcome. J Am Coll Health 2021 Sep 01:1-9. [doi: <u>10.1080/07448481.2021.1961781</u>] [Medline: <u>34469262</u>]
- 137. Salamanca-Sanabria A, Richards D, Timulak L, Connell S, Mojica Perilla M, Parra-Villa Y, et al. A culturally adapted cognitive behavioral internet-delivered intervention for depressive symptoms: randomized controlled trial. JMIR Ment Health 2020 Jan 31;7(1):e13392 [FREE Full text] [doi: 10.2196/13392] [Medline: 32003749]
- 138. Salisbury C, O'Cathain A, Edwards L, Thomas C, Gaunt D, Hollinghurst S, et al. Effectiveness of an integrated telehealth service for patients with depression: a pragmatic randomised controlled trial of a complex intervention. Lancet Psychiatry 2016 Jun;3(6):515-525. [doi: 10.1016/s2215-0366(16)00083-3]
- 139. Sandoval LR, Buckey JC, Ainslie R, Tombari M, Stone W, Hegel MT. Randomized controlled trial of a computerized interactive media-based problem solving treatment for depression. Behav Ther 2017 May;48(3):413-425 [FREE Full text] [doi: 10.1016/j.beth.2016.04.001] [Medline: 28390503]
- 140. Schure MB, Lindow JC, Greist JH, Nakonezny PA, Bailey SJ, Bryan WL, et al. Use of a fully automated internet-based cognitive behavior therapy intervention in a community population of adults with depression symptoms: randomized controlled trial. J Med Internet Res 2019 Nov 18;21(11):e14754 [FREE Full text] [doi: 10.2196/14754] [Medline: 31738173]
- 141. Segal ZV, Dimidjian S, Beck A, Boggs JM, Vanderkruik R, Metcalf CA, et al. Outcomes of online mindfulness-based cognitive therapy for patients with residual depressive symptoms: a randomized clinical trial. JAMA Psychiatry 2020 Jun 01;77(6):563-573 [FREE Full text] [doi: 10.1001/jamapsychiatry.2019.4693] [Medline: 31995132]
- 142. Smith J, Newby JM, Burston N, Murphy MJ, Michael S, Mackenzie A, et al. Help from home for depression: a randomised controlled trial comparing internet-delivered cognitive behaviour therapy with bibliotherapy for depression. Internet Interv 2017 Sep;9:25-37 [FREE Full text] [doi: 10.1016/j.invent.2017.05.001] [Medline: 30135834]
- 143. Sun Y, Li Y, Wang J, Chen Q, Bazzano AN, Cao F. Effectiveness of smartphone-based mindfulness training on maternal perinatal depression: randomized controlled trial. J Med Internet Res 2021 Jan 27;23(1):e23410 [FREE Full text] [doi: 10.2196/23410] [Medline: <u>33502326</u>]
- 144. Terides MD, Dear BF, Fogliati VJ, Gandy M, Karin E, Jones MP, et al. Increased skills usage statistically mediates symptom reduction in self-guided internet-delivered cognitive-behavioural therapy for depression and anxiety: a randomised controlled trial. Cogn Behav Ther 2018 Jan;47(1):43-61. [doi: 10.1080/16506073.2017.1347195] [Medline: 28724338]
- 145. Titov N, Andrews G, Davies M, McIntyre K, Robinson E, Solley K. Internet treatment for depression: a randomized controlled trial comparing clinician vs. technician assistance. PLoS One 2010 Jun 08;5(6):e10939 [FREE Full text] [doi: 10.1371/journal.pone.0010939] [Medline: 20544030]
- 146. Titov N, Dear BF, Johnston L, McEvoy PM, Wootton B, Terides MD, et al. Improving adherence and clinical outcomes in self-guided internet treatment for anxiety and depression: a 12-month follow-up of a randomised controlled trial. PLoS One 2014 Feb 25;9(2):e89591 [FREE Full text] [doi: 10.1371/journal.pone.0089591] [Medline: 24586897]
- 147. Tönnies J, Hartmann M, Wensing M, Szecsenyi J, Peters-Klimm F, Brinster R, et al. Mental health specialist video consultations versus treatment-as-usual for patients with depression or anxiety disorders in primary care: randomized controlled feasibility trial. JMIR Ment Health 2021 Mar 12;8(3):e22569 [FREE Full text] [doi: 10.2196/22569] [Medline: 33709931]
- 148. Tønning ML, Faurholt-Jepsen M, Frost M, Martiny K, Tuxen N, Rosenberg N, et al. The effect of smartphone-based monitoring and treatment on the rate and duration of psychiatric readmission in patients with unipolar depressive disorder: the RADMIS randomized controlled trial. J Affect Disord 2021 Mar 01;282:354-363. [doi: 10.1016/j.jad.2020.12.141] [Medline: <u>33421863</u>]

- 149. Tulbure BT, Andersson G, Sălăgean N, Pearce M, Koenig HG. Religious versus conventional internet-based cognitive behavioral therapy for depression. J Relig Health 2018 Oct 24;57(5):1634-1648. [doi: <u>10.1007/s10943-017-0503-0</u>] [Medline: <u>29067598</u>]
- 150. Twomey C, O'Reilly G, Byrne M, Bury M, White A, Kissane S, et al. A randomized controlled trial of the computerized CBT programme, MoodGYM, for public mental health service users waiting for interventions. Br J Clin Psychol 2014 Nov;53(4):433-450. [doi: 10.1111/bjc.12055] [Medline: 24831119]
- 151. Warmerdam L, van Straten A, Twisk J, Riper H, Cuijpers P. Internet-based treatment for adults with depressive symptoms: randomized controlled trial. J Med Internet Res 2008 Nov 20;10(4):e44 [FREE Full text] [doi: 10.2196/jmir.1094] [Medline: 19033149]
- 152. Yeung A, Wang F, Feng F, Zhang J, Cooper A, Hong L, et al. Outcomes of an online computerized cognitive behavioral treatment program for treating Chinese patients with depression: a pilot study. Asian J Psychiatr 2018 Dec;38:102-107. [doi: 10.1016/j.ajp.2017.11.007] [Medline: 29146042]
- 153. Zwerenz R, Becker J, Knickenberg RJ, Siepmann M, Hagen K, Beutel ME. Online self-help as an add-on to inpatient psychotherapy: efficacy of a new blended treatment approach. Psychother Psychosom 2017;86(6):341-350. [doi: 10.1159/000481177] [Medline: 29131090]
- 154. Donker T, Griffiths KM, Cuijpers P, Christensen H. Psychoeducation for depression, anxiety and psychological distress: a meta-analysis. BMC Med 2009 Dec 16;7:79 [FREE Full text] [doi: 10.1186/1741-7015-7-79] [Medline: 20015347]
- 155. Cuijpers P, Weitz E, Cristea IA, Twisk J. Pre-post effect sizes should be avoided in meta-analyses. Epidemiol Psychiatr Sci 2016 Oct 28;26(4):364-368. [doi: 10.1017/s2045796016000809]
- 156. Greenwood H, Krzyzaniak N, Peiris R, Clark J, Scott AM, Cardona M, et al. Telehealth versus face-to-face psychotherapy for less common mental health conditions: systematic review and meta-analysis of randomized controlled trials. JMIR Ment Health 2022 Mar 11;9(3):e31780 [FREE Full text] [doi: 10.2196/31780] [Medline: 35275081]
- 157. Juul S, Gluud C, Simonsen S, Frandsen FW, Kirsch I, Jakobsen JC. Blinding in randomised clinical trials of psychological interventions: a retrospective study of published trial reports. BMJ Evid Based Med 2021 Jun 30;26(3):109. [doi: 10.1136/bmjebm-2020-111407] [Medline: <u>32998993</u>]
- 158. Savovic J, Turner R, Mawdsley D, Jones HE, Beynon R, Higgins JP, et al. Association between risk-of-bias assessments and results of randomized trials in cochrane reviews: the ROBES meta-epidemiologic study. Am J Epidemiol 2018 May 01;187(5):1113-1122 [FREE Full text] [doi: 10.1093/aje/kwx344] [Medline: 29126260]
- 159. Cuijpers P, van Straten A, Bohlmeijer E, Hollon SD, Andersson G. The effects of psychotherapy for adult depression are overestimated: a meta-analysis of study quality and effect size. Psychol Med 2009 Jun 03;40(2):211-223. [doi: <u>10.1017/s0033291709006114</u>]
- Mataix-Cols D, Andersson E. Ten practical recommendations for improving blinding integrity and reporting in psychotherapy trials. JAMA Psychiatry 2021 Sep 01;78(9):943-944. [doi: <u>10.1001/jamapsychiatry.2021.1419</u>] [Medline: <u>34160570</u>]

Abbreviations

CAU: care as usual
CBT: cognitive behavioral therapy
DPI: digital-based psychological intervention
PRISMA: Preferred Reporting Items for Systematic Reviews and Meta-Analyses
PRISMA-P: Preferred Reporting Items for Systematic Review and Meta-Analysis Protocols
RCT: randomized controlled trial
RoB 2: Cochrane risk-of-bias tool for randomized trials version 2
SMD: standardized mean difference

Edited by A Mavragani; submitted 26.04.22; peer-reviewed by J Sung, H Ayatollahi; comments to author 31.08.22; revised version received 30.11.22; accepted 21.02.23; published 12.04.23

<u>Please cite as:</u> Tong ACY, Ho FSY, Chu OHH, Mak WWS Time-Dependent Changes in Depressive Symptoms Among Control Participants in Digital-Based Psychological Intervention Studies: Meta-analysis of Randomized Controlled Trials J Med Internet Res 2023;25:e39029 URL: <u>https://www.jmir.org/2023/1/e39029</u> doi: <u>10.2196/39029</u> PMID: <u>37043276</u>

©Alan CY Tong, Florence SY Ho, Owen HH Chu, Winnie WS Mak. Originally published in the Journal of Medical Internet Research (https://www.jmir.org), 12.04.2023. This is an open-access article distributed under the terms of the Creative Commons Attribution License (https://creativecommons.org/licenses/by/4.0/), which permits unrestricted use, distribution, and reproduction in any medium, provided the original work, first published in the Journal of Medical Internet Research, is properly cited. The complete bibliographic information, a link to the original publication on https://www.jmir.org/, as well as this copyright and license information must be included.