Original Paper

Dose-Response Effect of a Digital Health Intervention During Cardiac Rehabilitation: Subanalysis of Randomized Controlled Trial

R Jay Widmer¹, MD, PhD; Conor Senecal¹, MD; Thomas G Allison¹, PhD; Francisco Lopez-Jimenez¹, MD; Lilach O Lerman², MD, PhD; Amir Lerman¹, MD

¹Department of Health Sciences Research, Mayo Clinic, Rochester, MN, United States ²Division of Nephrology and Hypertension, Mayo Clinic, Rochester, MN, United States

Corresponding Author:

Amir Lerman, MD Department of Health Sciences Research Mayo Clinic 200 First Street SW Rochester, MN United States Phone: 1 507 255 2446 Email: <u>lerman.amir@mayo.edu</u>

Abstract

Background: Previous data have validated the benefit of digital health interventions (DHIs) on weight loss in patients following acute coronary syndrome entering cardiac rehabilitation (CR).

Objective: The primary purpose of this study was to test the hypothesis that increased DHI use, as measured by individual log-ins, is associated with improved weight loss. Secondary analyses evaluated the association between log-ins and activity within the platform and exercise, dietary, and medication adherence.

Methods: We obtained DHI data including active days, total log-ins, tasks completed, educational modules reviewed, medication adherence, and nonmonetary incentive points earned in patients undergoing standard CR following acute coronary syndrome. Linear regression followed by multivariable models were used to evaluate associations between DHI log-ins and weight loss or dietary adherence.

Results: Participants (n=61) were 79% male (48/61) with mean age of 61.0 (SD 9.7) years. We found a significant positive association of total log-ins during CR with weight loss (r^2 =.10, P=.03). Educational modules viewed (r^2 =.11, P=.009) and tasks completed (r^2 =.10, P=.01) were positively significantly associated with weight loss, yet total log-ins were not significantly associated with differences in dietary adherence (r^2 =.05, P=.12) or improvements in minutes of exercise per week (r^2 =.03, P=.36). **Conclusions:** These data extend our previous findings and demonstrate increased DHI log-ins portend improved weight loss

in patients undergoing CR after acute coronary syndrome. DHI adherence can potentially be monitored and used as a tool to selectively encourage patients to adhere to secondary prevention lifestyle modifications.

Trial Registration: ClinicalTrials.gov (NCT01883050); https://clinicaltrials.gov/ct2/show/NCT01883050

(J Med Internet Res 2020;22(2):e13055) doi: 10.2196/13055

KEYWORDS

cardiovascular prevention; secondary prevention; online; digital health interventions

Introduction

Cardiovascular disease (CVD) is the primary cause for morbidity, mortality, and rising health care–associated costs in the United States [1], with 90% of CVD morbidity and mortality

```
http://www.jmir.org/2020/2/e13055/
```

due to preventable risk factors such as poor diet, smoking, and lack of physical activity [2]. Cardiac rehabilitation (CR) is a class IA recommendation by both the American Heart Association and American College of Cardiology after percutaneous coronary intervention (PCI) for acute coronary syndrome [3], and patients with weekly participation in CR following PCI demonstrate a decrease in all-cause mortality [4].

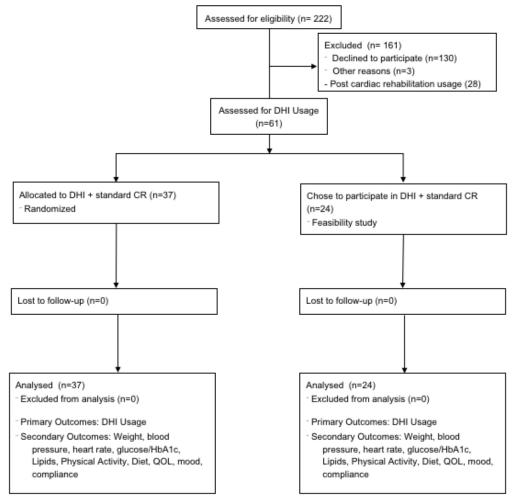
In addition to meta-analytic data demonstrating improved CVD outcomes with digital health intervention (DHI) participation [5], we have demonstrated in a randomized controlled trial (RCT) [6] and a similar-sized feasibility study [7] benefits in intermediate markers of secondary CVD prevention and reductions in rehospitalizations and emergency department visits in patients who are prescribed a DHI for CR. We have also demonstrated a dose-dependent effect of DHI on weight loss and blood pressure in a large cohort of workplace participants seeking primary prevention benefits [8]. It is unclear if weight loss during a DHI RCT occurs in a dose-dependent fashion. Thus, this analysis was designed to evaluate DHI log-in patterns among CR participants assigned to a DHI after PCI and determine if there was an association with weight loss data in these cohorts.

Methods

Patient Selection

Patient data was abstracted from a combination of a feasibility study (n=24) [7] and RCT (n=37) (Figure 1) [6]. Participants were recruited, consented, and enrolled in a prospective fashion after PCI according to an approved Mayo Clinic institutional review board protocol registered at ClinicalTrials.gov [NCT01883050] between August 2013 and February 2015. As described previously [6,7], inclusion criteria included willingness to participate in CR and access to the internet. Reasons for exclusion from the study were primarily due to declining to participate (n=130), other reasons (n=3), and those who had already completed CR (Figure 1). All participants gave written informed consent to participate both in CR and the trial. The study groups consisted of patients entering 3 months of Mayo Clinic CR who agreed to participate in either the feasibility study or RCT. The groups received education on the use of the online and smartphone-based CR program and how to enter their metrics (weight, body mass index, blood pressure, glucose, lipids, diet habits, physical activity, quality of life [QOL], medication adherence, and smoking status) with the help of a study coordinator within 1 week following enrollment.

Figure 1. CONSORT diagram for digital health use substudy of initial feasibility study and randomized trial.



RenderX

JOURNAL OF MEDICAL INTERNET RESEARCH

Digital Health Intervention

The DHI has been previously described [7,9]. Briefly, the DHI involved reporting dietary and exercise habits and reading educational information on patient healthy lifestyles throughout CR. Those with compatible smartphones (iPhone and Android) were assisted in downloading the appropriate app; those without compatible smartphones used the Web-based portal (not optimized for mobile use). Training consisted of study coordinators instructing the patients on the program use in a 30-minute session during the first week of CR. Patients were prescribed a standard phase II CR program as described previously [4,7] for 36 sessions (approximately 12 weeks). Five patients downloaded the app in the fastibility study, and seven patients downloaded the app in the RCT.

Data Obtained: Log-Ins and Outcomes

Baseline and 3-month assessments included standard laboratory blood tests for fasting lipid panels and serum glucose values. These data were obtained from the Mayo Clinic cardiovascular health clinic database by a blinded abstractor and underwent statistical review by a blinded statistician. Furthermore, CR staff collected CR data blinded to the group allocation. Most patients in the study group underwent exercise stress testing at baseline and after 3 months per clinical protocol. The patients' CR providers assessed end points such as blood pressure, height, weight, and the health behavior questionnaires (including diet, physical activity, Dartmouth QOL Index, stress, and smoking status) at baseline and after 3 months in standard fashion. Weight and blood pressure were measured at every CR visit in standard fashion, with weight being assessed with clothes on and shoes off, and blood pressure assessed by BpTRU (BpTRU Medical Devices). Stress scores were answered on a 1 to 10 scale [10], with QOL surveys using the Dartmouth format [11]. Diet scores were calculated by the summation of daily servings of fruits, vegetables, whole grains, and lean proteins with points taken away for daily servings of saturated fats and sweets [7]. Follow-up assessment at 3 months consisted of a replication of the baseline parameters in a similar fashion. All data were confirmed by patient-reported data in the cardiovascular health clinic database; however, only electronic health record data were used for statistical analysis.

Deidentified data were transmitted through Healarium (Healarium Inc) to the investigators for a comprehensive data analysis at the completion of the program. Patient-provided data in the DHI group were collected but not used in the analysis comparing the two groups. Patients who did not initially report for their intake into CR were removed from the analysis as primary and secondary outcomes data could not be assessed and verified.

DHI data were also assembled and transferred in a deidentified manner and included total log-ins, days logged in, educational modules viewed, and tasks completed in total and broken down by subtasks (weight, exercise, blood pressure, glucose, and medications). We also abstracted and analyzed data for nonmonetary-based incentive markers called Healthies, incentive points given to patients after they completed tasks and milestones such as logging in or reaching certain targets for weight, blood pressure, etc. Values for point allotments were prespecified.

Statistics

Continuous variables were summarized as mean and standard deviation; categorical variables as frequency and percentage. Group comparisons were made using Student *t* tests or Pearson chi-square tests, respectively. Simple linear regressions were used to model associations between total log-ins and total days active versus changes in weight loss, blood pressure, glucose, minutes of exercise per week, food scores, QOL, and stress scores and reported as r^2 and root mean squared error (RMSE) values. Multivariable analysis using linear regression was used to create a model to identify independent predictors of weight loss. All tests are 2-sided with a .05 type I error rate. Analyses were conducted using JMP 13.0 (SAS Institute Inc).

Results

Baseline Demographics

Baseline demographics revealed similar baseline statistics between both groups (Table 1) demonstrating a predominantly male (48/61, 79%) cohort with a mean age of 61.0 (SD 9.7) years, mean weight of 95.0 (SD 19.7) kg, and mean weight loss of 5.0 (SD 6.5) kg. Median log-ins was 10 (interquartile range 4-37).



JOURNAL OF MEDICAL INTERNET RESEARCH

Table 1. Baseline demographics of participants.

Widmer et al

Characteristics	RCT ^a n=37	Feasibility n=24	P value
Age in years, mean (SD)	62.5 (10.7)	60.1 (12.4)	.69
Gender, male, n (%)	30 (81)	18 (75)	.43
Working status, n (%)	_	_	.67
Working	21 (57)	12 (50)	_
Retired/disabled	16 (43)	10 (42)	_
Occupation, n (%)	—	_	.68
Professional	12 (34)	5 (21)	_
Skilled labor	13 (37)	11 (46)	_
Unskilled labor	5 (14)	4 (17)	_
White collar	5 (14)	4 (17)	_
Married, n (%)	32 (87)	17 (71)	.29
Education in years, mean (SD)	14.7 (2.1)	14.4 (2.1)	.50
Metabolic syndrome, n (%)	16 (44)	8 (33)	.34
Diabetes, n (%)	11 (32)	6 (26)	.73
Hyperlipidemia, n (%)	33 (89)	22 (96)	.79
Hypertension, n (%)	28 (82)	16 (70)	.29
Family history of CVD ^a , n (%)	26 (70)	14 (55)	.65
Current tobacco, n (%)	1 (3)	3 (14)	.24
Weight (kg), mean (SD)	95.8 (19.8)	93.7 (19.8)	.70
Systolic blood pressure (mm Hg), mean (SD)	118.4 (15.9)	124.3 (14.7)	.16
Glucose (mg/dL), mean (SD)	122.3 (45.9)	123.5 (38.5)	.92

^aRCT: randomized controlled trial.

^bCVD: cardiovascular disease.

Log-Ins and Outcomes

There was a significant association of total log-ins during CR with weight loss (r^2 =.10, RMSE=5.69, P=.03; Figure 2). This same statistically significant association was not seen when total log-ins were regressed against differences in systolic blood pressure (r^2 =.01, RMSE=15.29, P=.48), reductions in total cholesterol (r^2 =.04, RMSE=51.92, P=.16), reductions in low-density lipoprotein cholesterol (r^2 =.06, RMSE=30.76, P=.63), or QOL as assessed by Dartmouth QOL Index (r^2 =.07,

RMSE=4.47, P=.15). Participants who logged their weight more frequently had greater weight loss (r^2 =.10, RMSE=5.57 P=.01), and those who logged dietary habits at a higher rate had improved dietary adherence (r^2 =.42, RMSE=4.07, P=.03). Total log-ins were not significantly associated with differences in dietary adherence (r^2 =.05, RMSE=4.06, P=.12) or improvements in minutes of exercise per week (r^2 =.03, RMSE=87.22, P=.36; Figure 3). A multivariable model adjusting for age, sex, marital status, and work status showed that total log-ins was still significantly associated with weight loss. This model demonstrated that for every log-in users experienced a 0.08 (SD 0.04) kg weight reduction (P=.03). Figure 2. Weight loss (kg) compared with number of log-ins during the 3-month cardiac rehabilitation period (r^2 =.10, P=.03).

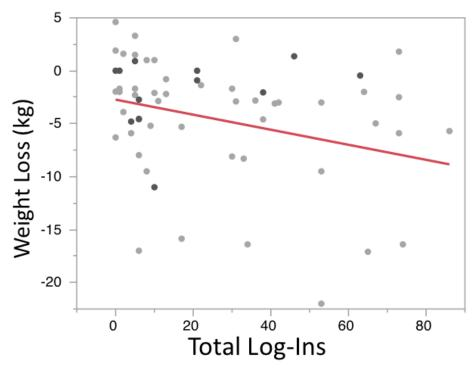
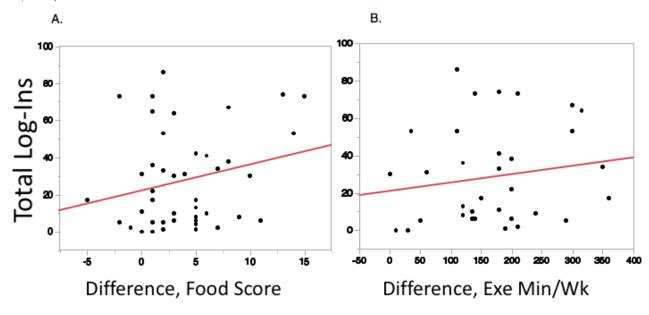


Figure 3. Number of log-ins during 3 months of cardiac rehabilitation compared with (A) diet scores (r^2 =.05, P=.12) and (B) minutes of weekly exercise (r^2 =.03, P=.36).



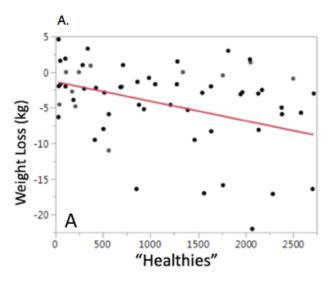
Rewards and Outcomes

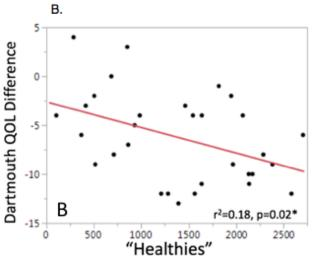
Similarly, there was a significant correlation between Healthies and weight loss (r^2 =.15, RMSE=5.51, P=.006; Figure 4A) and Healthies and improvement in Dartmouth QOL Index (r^2 =.18, RMSE=4.19, P=.02; Figure 4B). These same significant associations were not seen between Healthies and change in systolic blood pressure (r^2 =.03, RMSE=15.15, P=.24), reductions in total cholesterol (r^2 =.05, RMSE=51.69, P=.13), reductions in low-density lipoprotein cholesterol (r^2 =.05, RMSE=46.7, P=.12), differences in blood glucose (r^2 =.002, RMSE=30.84, P=.79), or improvements in food scores (r^2 =.06, RMSE=4.04, P=.12). A multivariable model adjusting for age, sex, marital status, and work status showed that Healthies were also associated with weight loss, and that for every point users earned there was a concomitant 0.003 (SD 0.001) kg weight reduction (P=.008).

RenderX

JOURNAL OF MEDICAL INTERNET RESEARCH

Figure 4. Increased collection of Healthies, nonmonetary point-based incentives, was significantly associated with (A) improved weight loss and (B) improvements in Dartmouth Quality of Life.



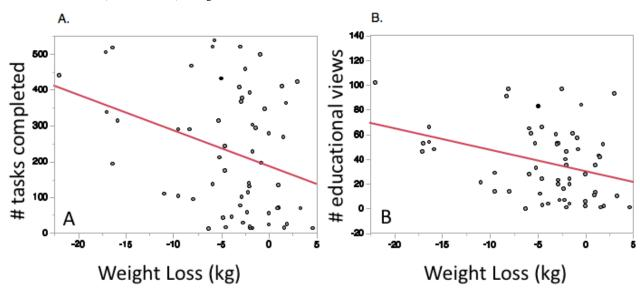


Intraprogram Items and Outcomes

Educational modules viewed (r^2 =.11, RMSE=5.55, P=.009) and number of tasks completed (r^2 =.10, RMSE=5.50, P=.01) were significantly associated with weight loss (Figure 5). There was also a significant association between number of modules

viewed and increase in minutes of exercise per week (r^2 =.19, RMSE=80.04, P=.01) and between improvements in QOL and number of tasks completed (r^2 =.13, RMSE=4.31, P=.04). There were no statistically significant associations among number of modules viewed or tasks completed and changes in blood pressure, cholesterol, or glucose.

Figure 5. Increased weight loss was associated with (A) an increased number of digital health tasks completed (r^2 =.10, P=.01) and (B) the number of passive educational views (r^2 =.11, P=.009) during 3 months of standard cardiac rehabilitation.



Discussion

Principal Findings

In this study, we have demonstrated that there is a significant association between total log-ins and weight loss in patients in CR assigned to a DHI. These data support the notion of a dose-dependent effect of a DHI on weight loss and extend our previous work highlighting the success of a DHI in improving weight loss for both primary and secondary prevention [6-8]. Interestingly, increased log-ins were not associated with improved dietary adherence or increased exercise frequency;

XSL•FO RenderX however, patients who logged weight and dietary information had a significant association with improved weight loss and dietary habits. We also demonstrate that nonmonetary incentive points, labeled Healthies, can be an important driver of improved weight loss and QOL. These data related to DHI log-ins and metrics related to secondary CVD prevention could have an important impact on DHI design toward efficacious behavior change.

http://www.jmir.org/2020/2/e13055/

Digital Health Intervention Log-Ins and Outcomes

Despite the growing prevalence of digital/mobile health tools in health care with more than 100,000 medically related apps available for download, there are sparse data to show an overall benefit let alone promise of a dose-dependent effect of DHIs. There are data supporting the notions that increased follow-up frequency improves weight loss in a bariatric surgery population [12] and increased telephone contact after discharge can have a positive impact on patient engagement [13]. While these pieces of information are not surprising based on our prior work in primary prevention [8], the dose-dependent effect is one possible explanation for the neutral findings of the South Asian Heart Risk Assessment (SAHARA) trial. This promising and well-executed combination of precision and digital medicine had a positive initial feasibility component [14] that did not carry over to the RCT [15]. In fact, the RCT was entirely neutral showing no difference in the digital arm compared with the control arm in an educated Western population found to be at high risk for CVD based on genetic screening. One notable difference in the two components of the study, aside from randomization, was the reduction in digital contacts from nearly 4 times per week (mean of 2.6 log-ins and at least one weekly reminder) in the feasibility trial to 2 per week in the RCT. There is almost certainly an optimal number of digital touches to maximize the adjunctive effect of digital health on CVD prevention, which also likely varies with each individual modality and patient population. This should be an important lesson in designing future DHIs and carefully considered in future research endeavors.

Engagement and Weight Loss

Our study is congruent with prior subanalyses showing that improved DHI use equates with improved target attainment and intentions toward behavior change [16,17]. Our study evaluated weight loss on a population in which nearly 40% had metabolic syndrome (Table 1)—clearly a target rich sample in need of weight loss. Clinically speaking, these data demonstrate that for approximately every 10 log-ins, participants lost approximately 1 kg in the absence of increased dietary or exercise adherence (Figures 2 and 3). This is a potentially powerful weight loss intervention in a group with a large majority being overweight and plurality having metabolic syndrome. Interestingly, increased log-ins did not correlate with improved dietary adherence or minutes of exercise performed per week (Figure 3). Moreover, we showed that increased weight loss was seen with both increased number of active tasks performed and passive educational modules performed. So while there might not be a specific component responsible for the weight loss, an interesting piece of data from this study involves tracking the nonmonetary incentives, Healthies. Insurance incentives were an important driver in adherence in our previous

population-based work [8,9], and it could be that this portion of the program encouraged adherence and engagement to support a healthy secondary CVD prevention lifestyle. Further work on the importance of incentives and the extent to which these digital programs should be incentivized is another area ripe for further thought and investigation. We are unable to delineate what specific aspect of logging in with increased frequency led to the improvement in weight loss but believe incentives—even if nonmonetary—may play an important role in engagement and potentially increased QOL.

Limitations

Despite the positive overall message supporting a dose-dependent effect of a DHI on weight loss, there are a few limitations in this study. Notably, this is a willing convenience sample comprising a feasibility/pilot study and the subsequent RCT. However, there were not substantial changes to the protocols among the two sections of the overall project, and the baseline demographics are similar. Another limitation is the lack of standardization on how to quantify use in the digital/mobile community. This has been previously studied in a systematic review which elegantly details that justifications for use are usually lacking in the assessment of DHI adherence [18]. Certainly in this substudy this idea presents a post hoc challenge, and thus we evaluated the most convenient metric, total log-ins, which appeared to match total days active in our statistical analyses. The ability to obtain such multitudinous and granular digital data creates a research dilemma as to what metrics to analyze. This is an understudied area and one that will require clinicians, engineers, informaticists, and behavioralists to carefully study the available data and determine the best way to monitor digital/mobile use. Finally, although we report repeat CVD events in our prior RCT publication, this information was not analyzed with regard to use. First, these small numbers would likely lead to an underpowered sample and no appreciable conclusions. Second, once the patients had a rehospitalization, they likely suspended their CR program and their app use therefore reducing use after the event and giving biased data for the final analysis. Ultimately, hard CVD outcomes and use metrics will need further analysis in a larger, more nuanced randomized trial.

Conclusion

We are able to demonstrate a use-dependent effect of DHIs on secondary prevention with regard to weight loss in patients participating in standard CR. Adherence metrics should be recorded and reported in mobile/digital health trials, and further work should be done to elucidate the most appropriate use metrics in these trials. Furthermore, these data support the notion that increased contact with patients through mobile/digital mechanisms can have additive benefits in terms of improved body weight profiles.

Acknowledgments

We would like to thank the Binational Industrial Research and Development (BIRD) Foundation for their generous support for this project. The BIRD Foundation had no role in the design, execution, or publication of these data.

Conflicts of Interest

None declared.

References

- Go AS, Mozaffarian D, Roger VL, Benjamin EJ, Berry JD, Borden WB, American Heart Association Statistics Committee, Stroke Statistics Subcommittee. Executive summary: heart disease and stroke statistics--2013 update: a report from the American Heart Association. Circulation 2013 Jan 01;127(1):143-152. [doi: <u>10.1161/CIR.0b013e318282ab8f</u>] [Medline: <u>23283859</u>]
- 2. Yusuf S, Hawken S, Ounpuu S, Dans T, Avezum A, Lanas F, INTERHEART Study Investigators. Effect of potentially modifiable risk factors associated with myocardial infarction in 52 countries (the INTERHEART study): case-control study. Lancet 2004;364(9438):937-952. [doi: 10.1016/S0140-6736(04)17018-9] [Medline: 15364185]
- 3. Varnfield M, Karunanithi M, Lee C, Honeyman E, Arnold D, Ding H, et al. Smartphone-based home care model improved use of cardiac rehabilitation in postmyocardial infarction patients: results from a randomised controlled trial. Heart 2014 Nov;100(22):1770-1779 [FREE Full text] [doi: 10.1136/heartjnl-2014-305783] [Medline: 24973083]
- 4. Goel K, Lennon RJ, Tilbury RT, Squires RW, Thomas RJ. Impact of cardiac rehabilitation on mortality and cardiovascular events after percutaneous coronary intervention in the community. Circulation 2011 May 31;123(21):2344-2352 [FREE Full text] [doi: 10.1161/CIRCULATIONAHA.110.983536] [Medline: 21576654]
- Widmer RJ, Collins NM, Collins CS, West CP, Lerman LO, Lerman A. Digital health interventions for the prevention of cardiovascular disease: a systematic review and meta-analysis. Mayo Clin Proc 2015 Apr;90(4):469-480. [doi: 10.1016/j.mayocp.2014.12.026]
- Widmer RJ, Allison TG, Lennon R, Lopez-Jimenez F, Lerman LO, Lerman A. Digital health intervention during cardiac rehabilitation: a randomized controlled trial. Am Heart J 2017 Jun;188:65-72. [doi: <u>10.1016/j.ahj.2017.02.016</u>] [Medline: <u>28577682</u>]
- Widmer RJ, Allison TG, Lerman LO, Lerman A. Digital health intervention as an adjunct to cardiac rehabilitation reduces cardiovascular risk factors and rehospitalizations. J Cardiovasc Transl Res 2015 Jul;8(5):283-292 [FREE Full text] [doi: 10.1007/s12265-015-9629-1] [Medline: 25946990]
- 8. Widmer RJ, Allison TG, Keane B, Dallas A, Bailey KR, Lerman LO, et al. workplace digital health is associated with improved cardiovascular risk factors in a frequency-dependent fashion: a large prospective observational cohort study. PLoS One 2016;11(4):e0152657 [FREE Full text] [doi: 10.1371/journal.pone.0152657] [Medline: 27092940]
- Widmer RJ, Allison TG, Keane B, Dallas A, Lerman LO, Lerman A. Using an online, personalized program reduces cardiovascular risk factor profiles in a motivated, adherent population of participants. Am Heart J 2014 Jan;167(1):93-100. [doi: <u>10.1016/j.ahj.2013.09.019</u>] [Medline: <u>24332147</u>]
- Clark MM, Warren BA, Hagen PT, Johnson BD, Jenkins SM, Werneburg BL, et al. Stress level, health behaviors, and quality of life in employees joining a wellness center. Am J Health Promot 2011;26(1):21-25. [doi: 10.4278/ajhp.090821-QUAN-272] [Medline: 21879939]
- 11. Van Weel C. Functional status in primary care: COOP/WONCA charts. Disabil Rehabil 1993;15(2):96-101. [doi: 10.3109/09638289309165878] [Medline: 8513163]
- Lombardo M, Bellia A, Mattiuzzo F, Franchi A, Ferri C, Elvira P, et al. Frequent follow-up visits reduce weight regain in long-term management after bariatric surgery. Bariat Surg Prac Patient Care 2015 Sep;10(3):119-125. [doi: 10.1089/bari.2015.0021]
- 13. Crocker JB, Crocker JT, Greenwald JL. Telephone follow-up as a primary care intervention for postdischarge outcomes improvement: a systematic review. Am J Med 2012 Sep;125(9):915-921. [doi: <u>10.1016/j.amjmed.2012.01.035</u>] [Medline: <u>22938927</u>]
- 14. Samaan Z, Schulze KM, Middleton C, Irvine J, Joseph P, Mente A, SAHARA Investigators. South Asian Heart Risk Assessment (SAHARA): randomized controlled trial design and pilot study. JMIR Res Protoc 2013 Aug 20;2(2):e33 [FREE Full text] [doi: 10.2196/resprot.2621] [Medline: 23965279]
- Anand SS, Samaan Z, Middleton C, Irvine J, Desai D, Schulze KM, South Asian Heart Risk Assessment Investigators. A digital health intervention to lower cardiovascular risk: a randomized clinical trial. JAMA Cardiol 2016 Aug 01;1(5):601-606. [doi: 10.1001/jamacardio.2016.1035] [Medline: 27438754]
- Mattila E, Orsama A, Ahtinen A, Hopsu L, Leino T, Korhonen I. Personal health technologies in employee health promotion: usage activity, usefulness, and health-related outcomes in a 1-year randomized controlled trial. JMIR Mhealth Uhealth 2013;1(2):e16 [FREE Full text] [doi: 10.2196/mhealth.2557] [Medline: 25098385]
- Carroll JK, Moorhead A, Bond R, LeBlanc WG, Petrella RJ, Fiscella K. Who uses mobile phone health apps and does use matter? A secondary data analytics approach. J Med Internet Res 2017 Apr 19;19(4):e125 [FREE Full text] [doi: 10.2196/jmir.5604] [Medline: 28428170]
- Sieverink F, Kelders SM, van Gemert-Pijnen JE. Clarifying the concept of adherence to ehealth technology: systematic review on when usage becomes adherence. J Med Internet Res 2017 Dec 06;19(12):e402 [FREE Full text] [doi: 10.2196/jmir.8578] [Medline: 29212630]

```
http://www.jmir.org/2020/2/e13055/
```

RenderX

Abbreviations

CVD: cardiovascular disease CR: cardiac rehabilitation DHI: digital health intervention PCI: percutaneous coronary intervention QOL: quality of life RCT: randomized controlled trial RMSE: root mean squared error SAHARA trial: South Asian Heart Risk Assessment

Edited by G Eysenbach; submitted 12.12.18; peer-reviewed by T Kowatsch, J Allen; comments to author 24.01.19; revised version received 19.04.19; accepted 23.04.19; published 26.02.20

Please cite as:

Widmer RJ, Senecal C, Allison TG, Lopez-Jimenez F, Lerman LO, Lerman A Dose-Response Effect of a Digital Health Intervention During Cardiac Rehabilitation: Subanalysis of Randomized Controlled Trial J Med Internet Res 2020;22(2):e13055 URL: http://www.jmir.org/2020/2/e13055/ doi: 10.2196/13055 PMID: 32130116

©R Jay Widmer, Conor Senecal, Thomas G Allison, Francisco Lopez-Jimenez, Lilach O Lerman, Amir Lerman. Originally published in the Journal of Medical Internet Research (http://www.jmir.org), 26.02.2020. This is an open-access article distributed under the terms of the Creative Commons Attribution License (https://creativecommons.org/licenses/by/4.0/), which permits unrestricted use, distribution, and reproduction in any medium, provided the original work, first published in the Journal of Medical Internet Research, is properly cited. The complete bibliographic information, a link to the original publication on http://www.jmir.org/, as well as this copyright and license information must be included.

