Journal of Medical Internet Research

Journal Impact Factor (JIF) (2022): 7.4

Volume 4 (2002), Issue 1 ISSN 1438-8871 Editor in Chief: Gunther Eysenbach, MD, MPH

Contents

Guest Editorial

The WWW of the World Wide Web: Who, What, and Why? (e4) John Powell, Aileen Clarke	. 2
Original Papers	
Web-based Cognitive Behavior Therapy: Analysis of Site Usage and Changes in Depression and Anxiety Scores (e3)	
Helen Christensen, Kathleen Griffiths, Ailsa Korten.	. 5
Survey of Doctors' Experience of Patients Using the Internet (e5)	
Henry Potts, Jeremy Wyatt	14
Reliability of Health Information on the Internet: An Examination of Experts' Ratings (e2)	
Mark Craigie, Brian Loader, Roger Burrows, Steven Muncer.	21
A Framework for the Evaluation of Internet-based Diabetes Management (e1)	
Obsisting Name : Naish and Kinda	01



Guest Editorial

The WWW of the World Wide Web: Who, What, and Why?

John Powell¹, MSc, MRCPsych, MFPHM; Aileen Clarke¹, MD, MRCGP, FFPHM

Health Services Research Unit, London School of Hygiene and Tropical Medicine, Keppel Street, London WC1E 7HT, UK

Corresponding Author:

John Powell, MSc, MRCPsych, MFPHM Health Services Research Unit London School of Hygiene and Tropical Medicine Keppel Street London WC1E 7HT UK

Email: powell@lshtm.ac.uk

(J Med Internet Res 2002;4(1):e4) doi:10.2196/jmir.4.1.e4

Current estimates suggest that 25 million people in the UK have access to the World Wide Web, and 14 million use it regularly [1]. Worldwide over 500 million people have logged on [2]. They have access to over 3 billion Web documents [3], and at least 2% of Web sites are health related [4]. Indeed, accessing health information is one of the commonest reasons for going on-line: surveys show that 50% to 75% of World Wide Web users have used it to look for health information [5,6,7], and those who do so access such information over 3 times a month [5]. In December 2001 the NHS Direct consumer health information Web site (www.nhsdirect.nhs.uk) dealt with 5.2 million hits from 171900 visitors [8].

Physicians are increasingly experiencing patients bringing Internet printouts to the consultation, although estimates of the frequency of this occurrence vary from 1-2% [9], to 58% [10], to over 70% [11]. The low prevalence of Internet-savvy patients of only 1-2% in the study by Potts and Wyatt [9], published in this issue of the Journal of Medical Internet Research, is surprising given the findings from consumer surveys on the frequency of accessing online health information that are cited above. Potts and Wyatt used a cross-sectional survey method asking respondents to retrospectively estimate the number of their patients who had used the Internet for health information in the past month. It is possible that recall bias may have led to an underestimate, but it is also likely that not all patients who consult the Internet reveal this to their doctor. The potential impact of the wide availability of online health information on the practitioner-patient relationship has been debated [12,13]. The Internet is a key influence in changing the balance of (knowledge) power between health care professionals and the public, empowering patients to become more involved in health decision making and contributing deprofessionalization of medicine. Empirical research is beginning to investigate this impact [9,14].

Much of the limited evidence as to who the consumers of Internet health information are and what they are looking for comes from United States market-research surveys and Web-usage statistics, both quantifying the numbers of users and types of information accessed. Women are more likely than men to seek health care information on-line, and the highest proportion of usage is in those between 30 and 64 years old [15]. Use of the Internet for health information declines with age [16,17]. Despite the much-discussed "digital divide" between the higher-income, more-educated "have-nets" and the lower-income, less-educated "have-nots," there is no evidence of differences in health-information seeking by income group once they have on-line access [18,19].

A 1999 Harris Poll of 2000 US adults found that mental health issues dominated the most popular on-line health topics, with depression, bipolar disorder, and anxiety problems accounting for 42% of the use of the Web to find health information [20]. Further work to investigate which health topics are most frequently accessed on-line will be valuable. Most on-line health seekers are looking for a specific answer to a specific health question, and start by submitting a topic to a general search engine [21]. Far fewer users go to health portals or direct to a specific health site, and in general, users do not simply browse for health-related information [22]. Most users research specific health issues that are currently affecting a friend, relative, or themselves, frequently in connection with a visit to their doctor [15]. Few use health sites to communicate with health services, purchase pharmaceuticals, or participate in health-related chat-room discussions [15]. However, the majority of US users report a desire for more on-line interaction with their doctors, including e-mail consultations and reminders [23].

The research in this area is notable for a relative lack of qualitative work exploring the reasons behind on-line information seeking and the attitudes and behavior of health users towards the World Wide Web. Sociological work has led to a better understanding of the process of help-seeking behavior, but this work now needs to be updated to take into account the use of the Internet by patients and caregivers.

Users report valuing the convenience, anonymity, and volume of online information [15]. It is likely that individuals will use the Web at different points in the trajectory of illness and health care. The California Healthcare Foundation has attempted to



categorize 3 types of user - the well; the newly diagnosed; and the chronically ill and their caregivers [24]. The well group carries out episodic searching for information relating to short-term medical conditions, pregnancy, and prevention issues. The newly diagnosed carries out very intensive searching for specific information, valuing the ease of access and broad range of information. The chronically ill and their caregivers carry out regular searching for information related to new treatments, nutrition advice, and alternative therapies. In addition, the latter 2 groups both value and use on-line communities and chat rooms. Several studies have shown the importance of the World Wide Web in providing social support, particularly to groups with chronic health problems such as diabetes patients [25, 26] or individuals with HIV [27].

It is likely that much of what is required from online information will be similar to that required from more-traditional routes: clear, well-presented information, with advice on further sources. However, there may well also be particular advantages that can be gained from the interactivity, personalization, and creative ways of managing knowledge that the Internet provides. For example, preliminary work suggests that the Internet may be an effective means of delivering psychological therapies [28].

In an era of user involvement, consumer empowerment, and the wide dissemination of information on health and health services, it is important that we identify who the consumers of online health information are, what their information needs are, and understand why and how they seek information online. This will enable information to be provided in ways that will have benefits from the worldwide to the individual level, and will inform current debates over the quantity and quality of information provision and issues of privacy and access.

Acknowledgments

Dr Powell is funded by the NHS (South East) Research and Knowledge Management Programme, on a Training Fellowship in Health Services Research.

Conflicts of Interest

Dr Powell has worked with the consumer-health-information site NetDoctor.co.uk and the professional medical site www.Doctors.net.uk.

References

- 1. ; Nielsen/NetRatings Inc. Internet usage statistics for the month of December 2001 (United Kingdom). URL: http://epm.netratings.com/uk/web/NRpublicreports.usagemonthly [accessed 2002 Jan 24]
- 2. ; Nua Internet Surveys. How many online?. 2001 Aug. URL: http://www.nua.com/surveys/how_many_online/index.html [accessed 2002 Jan 24]
- 3. Google offers immediate access to 3 billion Web documents [press release]. Mountain View, Calif: Google Inc; 2001 Dec 11. URL: http://www.google.com/press/pressrel/3billion.html [accessed 2002 Feb 15]
- 4. Kiley R. Editorial Internet Statistics. Health information on the Internet 1999;10:1-2 [FREE Full text]
- 5. Taylor H. The Harris Poll #19: Cyberchondriacs Update. 2001 Apr 18. URL: http://www.harrisinteractive.com/harris_poll/index.asp?PID=229 [accessed 2002 Feb 15]
- 6. Tatsumi H, Mitani H, Haruki Y, Ogushi Y. Internet medical usage in Japan: current situation and issues. J Med Internet Res 2001 Mar 17;3(1):e12 [FREE Full text] [Medline: 21578019]
- 7. Murero M, D'ancona G, Karamanoukian H. Use of the Internet by patients before and after cardiac surgery: telephone survey. J Med Internet Res 2001 Sep 30;3(3):e27 [FREE Full text] [Medline: 21578034] [doi: 10.2196/jmir.3.3.e27]
- 8. ; Kable's Government Computing. New year cheer for NHS Direct. 2002 Jan 4. URL: http://www.kablenet.com/kd.nsf/printview/A33471B29784EDD480256B37003DC0EF?OpenDocument [accessed 2002 Feb 15]
- 9. Potts HWW, Wyatt JC. Survey of doctors' experience of patients using the Internet. J Med Internet Res 2002 Mar 31;4(1):e5 [FREE Full text] [Medline: 21953333] [doi: 10.2196/jmir.4.1.e5]
- 10. Wilson SM. Impact of the internet on primary care staff in Glasgow. J Med Internet Res 1999 Nov 19;1(2):e7 [FREE Full text] [Medline: 21577981] [doi: 10.2196/jmir.1.2.e7]
- 11. Hjortdahl P, Nylenna M, Gerlow AO. Internett og lege-pasient-forholdet fra "takk" til "hvorfor?". Tidsskr Norsk Laegeforening 1999;119:4339-4341.
- 12. Gerber BS, Eiser AR. The patient physician relationship in the Internet age: future prospects and the research agenda. J Med Internet Res 2001 Apr 9;3(2):e15 [FREE Full text] [Medline: 21578022] [doi: 10.2196/jmir.3.2.e15]
- 13. Hardey M. Doctor in the house: the Internet as a source of lay health knowledge and the challenge to expertise. Sociology of Health & Illness 1999;21(6):820-835. [doi: 10.1111/1467-9566.00185]
- 14. Nwosu C, Cox B. The impact of the Internet on doctor-patient relationships. Journal of Medical Informatics 2000;6(3):156-161.
- 15. Fox S, Rainie L; The Pew Internet & American Life Project. The online health care revolution: how the Web helps Americans take better care of themselves. 2000 Nov 26. URL: http://www.pewinternet.org/reports/toc.asp?Report=26 [accessed 2002 Feb 15]



- 16. Smith-barbaro PA, Licciardone JC, Clarke HF, Coleridge ST. Factors associated with intended use of a Web site among family practice patients. J Med Internet Res 2001 May 17;3(2):e17 [FREE Full text] [Medline: 21578024] [doi: 10.2196/jmir.3.2.e17]
- 17. Licciardone JC, Smith-barbaro P, Coleridge ST. Use of the internet as a resource for consumer health information: results of the second osteopathic survey of health care in America (OSTEOSURV-II). J Med Internet Res 2001 Dec 26;3(4):e31 [FREE Full text] [Medline: 21635292] [doi: 10.2196/jmir.3.4.e31]
- 18. Brodie M, Flournoy RE, Altman DE, Blendon RJ, Benson JM, Rosenbaum MD. Health information, the Internet, and the digital divide. Health Aff (Millwood) 2000 Dec;19(6):255-265 [FREE Full text] [Medline: 21033799] [doi: 10.1377/hlthaff.19.6.255]
- 19. Pingree S, Hawkins RP, Gustafson DH, Boberg EW, Bricker E, Wise M, et al. Will the disadvantaged ride the information superhighway? Hopeful answers from a computer-based health crisis system. J of Broadcasting and Electronic Media 1996;40:331-353.
- 20. Taylor H. The Harris Poll #47: Explosive growth of "cyberchondriacs" continues. 1999 Aug 5. URL: http://www.harrisinteractive.com/harris poll/index.asp?PID=117 [accessed 2002 Feb 15]
- 21. Lovich D, Silverstein MB, Lesser R. Vital signs: the impact of e-health on patients and physicians. Boston Consulting Group. 2001 Feb. URL: http://www.bcg.com/publications/files/Summary_Vital_Signs_5_01_report.pdf [accessed 2002 Feb 15]
- 22. Poensgen A, Larsson S. Patients, physicians and the Internet: myth, reality and implications. Boston Consulting Group. 2001 Jan. URL: http://www.bcg.com/publications/files/Patients Physicians and the Internet Jan 01 summary.pdf [accessed 2002 Feb 15]
- 23. ; Cyber Dialogue. Cybercitizen Health 2001. New York: Cyber Dialogue; 2001.
- 24. Kahn J, Wayne JC. Health e-people: the online consumer experience. Oakland, California: California Healthcare Foundation and the Institute for the Future; 2000. URL: http://admin.chcf.org/documents/ehealth/HealthEPeople.pdf [accessed 2002 Feb 15]
- 25. Glasgow RE, Barrera M, Mckay HG, Boles SM. Social support and health among participants in an Internet-based diabetes support program: a multi-dimensional investigation. Diabetes 1998;47:1263.
- 26. Zrebiec JF, Jacobson AM. What attracts patients with diabetes to an internet support group? A 21-month longitudinal website study. Diabet Med 2001 Feb;18(2):154-158. [Medline: 21150039] [doi: 10.1046/j.1464-5491.2001.00443.x]
- 27. Reeves PM. Coping in cyberspace: the impact of Internet use on the ability of HIV-positive individuals to deal with their illness. J Health Commun 2000;5 Suppl(5 Suppl):47-59. [Medline: 20394543] [doi: 10.1080/10810730050019555]
- 28. Christensen H, Griffiths KM, Korten A. Web-based cognitive behavior therapy: analysis of site usage and changes in depression and anxiety scores. J Med Internet Res 2002 Feb 15;4(1):e3 [FREE Full text] [Medline: 21953331] [doi: 10.2196/jmir.4.1.e3]

submitted 04.02.02; peer-reviewed by G Eysenbach; comments to author 04.02.02; accepted 08.02.02; published 18.02.02.

<u>Please cite as:</u> Powell J, Clarke A The WWW of the World Wide Web: Who, What, and Why?

J Med Internet Res 2002;4(1):e4
URL: http://www.jmir.org/2002/1/e4/

doi:<u>10.2196/jmir.4.1.e4</u> PMID:<u>11956036</u>

© John Powell, Aileen Clarke. Originally published in the Journal of Medical Internet Research (http://www.jmir.org), 18.2.2002. Except where otherwise noted, articles published in the Journal of Medical Internet Research are distributed under the terms of the Creative Commons Attribution License (http://www.creativecommons.org/licenses/by/2.0/), which permits unrestricted use, distribution, and reproduction in any medium, provided the original work is properly cited, including full bibliographic details and the URL (see "please cite as" above), and this statement is included.



Original Paper

Web-based Cognitive Behavior Therapy: Analysis of Site Usage and Changes in Depression and Anxiety Scores

Helen Christensen¹, PhD; Kathleen M Griffiths¹, PhD; Ailsa Korten¹, BSc

The Centre for Mental Health Research, The Australian National University, Canberra, Australia

Corresponding Author:

Helen Christensen, PhD Centre for Mental Health Research The Australian National University Canberra ACT 0200 Australia

Phone: 61+ 2 61258409 Fax: 61+ 2 61250733

Email: Christensen@anu.edu.au

Abstract

Background: Cognitive behavior therapy is well recognized as an effective treatment and prevention for depression when delivered face-to-face, via self-help books (bibliotherapy), and through computer administration. The public health impact of cognitive behavior therapy has been limited by cost and the lack of trained practitioners. We have developed a free Internet-based cognitive behavior therapy intervention (MoodGYM, http://moodgym.anu.edu.au) designed to treat and prevent depression in young people, available to all Internet users, and targeted to those who may have no formal contact with professional help services.

Objective: To document site usage, visitor characteristics, and changes in depression and anxiety symptoms among users of MoodGYM, a Web site delivering a cognitive-behavioral-based preventive intervention to the general public.

Methods: All visitors to the MoodGYM site over about 6 months were investigated, including 2909 registrants of whom 1503 had completed at least one online assessment. Outcomes for 71 university students enrolled in an Abnormal Psychology course who visited the site for educational training were included and examined separately. The main outcome measures were (1) site-usage measures including number of sessions, hits and average time on the server, and number of page views; (2) visitor characteristics including age, gender, and initial Goldberg self-report anxiety and depression scores; and (3) symptom change measures based on Goldberg anxiety and depression scores recorded on up to 5 separate occasions.

Results: Over the first almost-6-month period of operation, the server recorded 817284 hits and 17646 separate sessions. Approximately 20% of sessions lasted more than 16 minutes. Registrants who completed at least one assessment reported initial symptoms of depression and anxiety that exceeded those found in population-based surveys and those characterizing a sample of University students. For the Web-based population, both anxiety and depression scores decreased significantly as individuals progressed through the modules.

Conclusions: Web sites are a practical and promising means of delivering cognitive behavioral interventions for preventing depression and anxiety to the general public. However, randomized controlled trials are required to establish the effectiveness of these interventions.

(J Med Internet Res 2002;4(1):e3) doi:10.2196/jmir.4.1.e3

KEYWORDS

Internet; depression; primary prevention; program evaluation

Introduction

It is well recognized that cognitive behavior therapy (CBT) is an effective treatment for depression when delivered face-to-face, via self-help books (bibliotherapy), and through computer administration [1,2,3]. CBT programs have also been shown to be effective in preventing depression [4,5,6]. However, the public health impact of these treatments and programs has been limited by cost and the lack of trained practitioners and programs.

MoodGYM is a free Internet-based CBT intervention designed to treat and prevent depression in young people with access to the Internet (for screenshots see PowerPoint Multimedia Appendix). Where face-to-face treatment or prevention using



CBT is unavailable, the Internet provides an excellent way of disseminating preventive CBT programs. The information is widely accessible, can be updated, is available 24 hours a day, and is self-paced. The interactive and multimedia possibilities afforded by standard Web browsers offer the potential to engage the target population in ways that are not possible using conventional delivery methods. The Internet is able to support software applications that can be tailored to individual needs, and such customized interventions are recognized as important ingredients in successful prevention work [7].

To date, mental health Web sites have been used to provide information [8], to survey mental health [9], to assist in the delivery of anxiety treatment [10], and to provide support [11]. However, they have not been widely used to deliver specific mental health prevention interventions to all Internet users.

We describe the usage of the MoodGYM site and the characteristics and outcomes of the first visitors and registrants to the site over almost a 6-month period. In this paper, we report on 3 aspects:

- site usage information, including the number of users who
 register on the site, the number of sessions recorded, the
 dates and times when modules were completed, and average
 time on the site;
- 2. characteristics of registrants including gender, age, and scores on the Goldberg Anxiety and Depression Scales [12];
- change in anxiety and depression scores experienced by registrants as they progress through the site (because the assessments are repeated, we were able to examine whether psychological distress decreases as a function of module use).

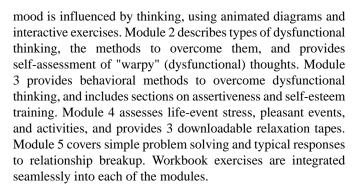
Methods

Participants

Data from all visitors were recorded in the almost-6-month period between the release of the site on April 1, 2001 to the download of data on September 27, 2001. Visitors were individuals who accessed at least one page of the site. Registrants were individuals who entered details about themselves on the site, gave permission for their data to be used in research, and were allocated an individual database record. Registration was required before participants were able to access the site modules. There were 2909 registrants. Of these, 1503 completed one or more online assessments. Also, 71 university students enrolled in an Abnormal Psychology course who visited the site for educational training were included and examined separately. The students gave permission for their server data to be used for research purposes although they were not explicitly aware that their data would be compared directly with data of general public users.

Site Description

The site consists of a set of 5 cognitive behavioral training modules, a personal workbook (containing 29 exercises and assessments) that records and updates each user's responses, an interactive game, and a feedback evaluation form. Module 1 introduces the site "characters" (who model patterns of dysfunctional thinking) and demonstrates the way in which



Each module was designed to take from 30 minutes to 45 minutes to complete, but users can opt to skip sections. Module 1 has approximately 30 "pages" but many of these contain browser-supported interactive features (creating additional pages) and supplementary pop-up windows. Module 3 has over 60 pages, but users are directed to specific sections depending on their scores on earlier tests and thus may not access all pages.

Online assessments include the Goldberg Depression and Anxiety Scales [12]. Each of the Goldberg scales comprises 9 items. These scales are ideal for use on the Internet because they are brief, well accepted, of satisfactory reliability and validity, have been previously used in epidemiological survey research using a handheld computer interface [13], and their use on our site does not breach copyright. The scales are administered prior to each module.

Although users were encouraged to proceed through the assessments and modules in order, they were free to move about within the site at will. Thus, some registrants started with later modules and did not necessarily work through them in order. Data from each registrant was recorded in an SQL (Structured Query Language) database on a stand-alone server.

Web-data Retrieval

Server Web statistics were processed using LiveStats [14] and a computer program tailor written for the current analysis.

Results

Site Usage Statistics

A total of 17646 sessions were recorded from April 1, 2001, through September 27, 2001. Sessions provide an indication of the number of visitors to the site. Since visitors can access the site more than once, the number of sessions is a good but imperfect indicator of the number of visitors. Across the 181 days, the site recorded 817284 hits and 297046 page views. A hit is an initial request to a computer to deliver a file and is a rough indicator of the amount of Web traffic on a site. On average, each session lasted 9.47 minutes. However, many visitors spent less than 1 minute on the site during which time they viewed only 1 or 2 pages. Table 1 shows the breakdown of sessions as a function of the number of pages viewed and the length of time on the site. Approximately 20% of sessions lasted 16 minutes or more, indicating that individuals were interacting with the material for extended periods. Session statistics include return visits so these summary data are likely to underestimate individual exposure time. Web analysis suggests that individuals spend between 0.6 to 6.7 minutes per site on average [15].



Table 1. Page views and time spent per session as a function of percentage of sessions at the MoodGYM site

Page Views Per Session	% of Sessions
	(n = 17646)
1	45.09
2-5	17.94
6-10	8.44
11-20	6.11
21-50	10.82
51-100	7.62
101 or more	3.80
Time (Minutes) Per Session.	% of Sessions
	(n = 17646)
1	48.59
2-5	14.65
6-15	16.84
16-30	10.56
31-45	5.11
46-60	2.10
61 or more	1.96

The number of sessions each day across the 181 days varied from 34 to 359. For those sessions where the visitor's location could be identified, the most common geographical location of the visitor was the US (34.9%) followed by Australia (33.2%), Asia (6.9%) and Europe (1.3%). Apart from some limited media publicity in Australia in May and July, there was no direct marketing of the site.

The mean and median ages of users who supplied age data was 35.5 (SD = 13.0, range = 10 to 80), and 34 respectively. To enable gender-specific information to be returned to the user, gender was a required field. Sixty percent of users were female.

Anxiety and Depression Scores at Module 1

Of the 2909 people who registered, 1503 completed at least 1, and 465 at least 2 of the depression assessments. Some

registrants chose to start with later assessments, so only 1145 people completed the assessment associated with Module 1. A total of 1049 completed at least 1 and 223 at least 2 of the anxiety assessments although only 717 completed the anxiety scale for Module 1.

Scores for the Goldberg Depression Scale and Goldberg Anxiety Scale at Module 1 as a function of gender are shown in Table 2. Also shown are the scores achieved by a representative population sample of 2354 young adults aged 20-24 from the Canberra region [13]. This sample completed the scales anonymously on hand-held computers, but in the presence of interviewers, as part of a large survey of health and well-being.

Table 2. Mean module-1 Goldberg Depression and Anxiety Scale scores, with 95% confidence interval (CI) for the self-selected MoodGYM web-based sample, university students completing MoodGYM as part of their studies, and a population sample of 20-24 year olds who completed the scales as part of a survey of health and well-being

	Score (95% CI)* n†				
	Goldberg Depression Scale		Goldberg Anxiety Scale		
	Males	Females	Males	Females	
Web-based sample	4.83 (4.57-5.09) n = 406	5.22 (5.03-5.41) n = 690	5.27 (4.96-5.57) n = 280	5.78 (5.54-6.02) n = 406	
University students	3.83 (0.95-6.71) n = 6	2.56 (1.88-3.24) n = 43	1.75 (-0.27-3.77) n = 4	3.89 (3.10-4.68) n = 27	
Population survey of 20-24 year olds	2.59 (2.45-2.72) n = 1155	3.18 (3.04-3.32) n = 1230	3.20 (3.05-3.35) n = 1155	4.43 (4.28-4.58) n = 1230	
† n indicates number of peop	ole.				

Analyses of variance indicate that both depression and anxiety scores are significantly higher for females than for males for the Web-based sample (P< .0001 for depression; P= .006 for

anxiety), that there is no significant difference between the population sample and the sample of university students (P= .897 for depression; P= .600 for anxiety) but that the Web-based



sample has significantly higher scores than either the population sample or the university students (P<.0001 for both anxiety and depression; pairwise comparisons using Bonferroni correction) where the critical value (\mathbf{a}) is divided by the number of comparisons (in STATA -7 software [16]). These findings suggest that visitors to the site have much higher levels of anxiety and depression than are present in the Canberra community. The possibility that the higher scores in the registrants result from the use of Web-based questionnaire methods rather than computer administration is unlikely, particularly given that the University student's scores did not differ from the scores of the representative sample.

Change Scores for Anxiety and Depression

First Analysis

Our first analysis assumed that users progressed through the modules in order, but that not all modules were necessarily completed. The analysis included all individuals who had completed at least 2 modules. To predict the depression and anxiety scores, we fitted regression models for repeated-measure data, with random effects for individuals, to the data using the xtreg procedure in STATA-7 software [16]. The xtreg procedure estimates linear regression in panel data where there are complex error structures. It is useful where data are correlated, as in repeated-measures designs. Predictors were gender and module. We made separate analyses for the Web-based population and

the university students, because of complex significant interaction terms.

For the Web-based population, both depression and anxiety scores decreased significantly as individuals progressed through the modules. Depression scores decreased significantly with module, (Beta = -0.67; 95% CI = -0.80 to -0.55; P < .0001), indicating that depression scores fall on average nearly 3 points (2.7; 95% CI = 2.2 to 4.2) if all 5 modules are completed.Females had significantly higher depression scores than males (Beta = 0.62, 95% CI 0.13,1.11, P= .014). Anxiety scores decreased significantly with module, (Beta = -0.82; 95% CI = -1.06 to -0.58; P< .0001), indicating a decrease on average of more than 3 points (3.3; 95% CI = 2.3 to 4.2) over the 5 modules. There was no evidence of nonlinearity and there were no significant differences in anxiety scores for males and females (Beta = 0.53, 95% CI=-0.19 to 1.25; P=.150). Scores for the group of 71 university students who completed the modules as part of their abnormal psychology course were lower than for the Web-based sample and there was no significant change across the modules.

Figure 1 plots the actual trajectories (paths) of those individuals who completed assessments in depression or anxiety for at least 2 of the modules. Figure 1 also shows, in heavier lines, the predicted trajectories for females (upper line) and males (lower line) based on the statistical modeling described above.



Figure 1. Observed and predicted mean trajectories of individuals completing at least two assessments of anxiety and depression

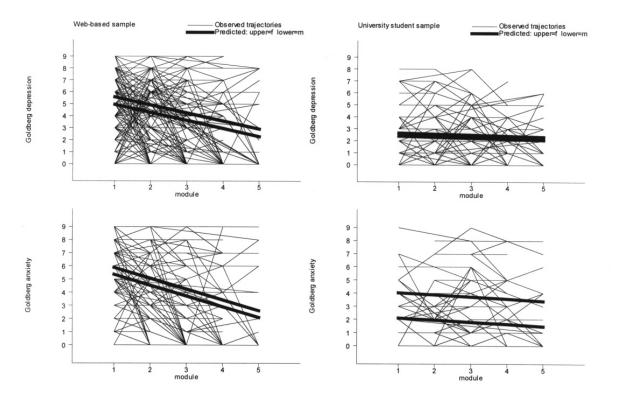


Figure 1: Observed and predicted mean trajectories of individuals completing at least two assessments of anxiety and depression.

Second Analysis

Our second analysis was for individuals with adequate data on the dates and times when modules were completed. The change in scores between the first occasion of measurement and the last occasion, independently of which modules were completed, were compared using repeated-measures ANOVA (Analysis of Variance) from SPSS-10 [17]. Independent variables were gender and time between first and last assessment. Time between assessments was recoded into 3 categories: completed on the same day (n = 869 for depression, n = 644 for anxiety), last assessment completed within one week of the first (n = 31 for depression, n = 18 for anxiety) and last assessment completed at least one week after the first (n = 78 for depression and n = 47 for anxiety). Analyses were made separately for the

Web-based sample and the university students. For the depression scores of the Web-based sample, there was a significant decrease over time (P<.0005) which was more marked for those who spent longer than a day between assessments (P<.0005). Similarly, anxiety scores decreased significantly (P<.0005), and to a large extent for those who had spent more than one day between assessments (P<.0005). Estimated marginal means are shown in Table 3. Due to the small numbers in the sample of university students (not shown), time spent between assessments was dichotomized to 0 or more days (the latter combining the categories of within a week, and over a week or more). For this sample, there was no significant change in depression (P=.852) or anxiety (P=.752) scores for those who spent more than a day between assessments compared to those who spent less than a day.



Table 3. Estimated marginal mean Goldberg Depression and Anxiety Scale scores (with 95% CI) for the MoodGYM web-based sample. Scores for the first and last assessments, by gender and by time between first and last assessments

	Score (95% CI)*	Score (95% CI)*						
	Goldberg Depression So	cale	Goldberg Anxiety Scal	e				
	Males	Females	Males	Females				
Assessments done same day	ý							
First	4.88 (4.62-5.15)	5.35 (5.14-5.56)	5.26 (4.94-5.57)	5.77 (5.52-6.03)				
Last	4.78 (4.50-5.05)	5.24 (5.02-5.46)	5.11 (4.77-5.44)	5.60 (5.33-5.88)				
Assessments done within a week								
First	4.42 (3.03-5.80)	6.33 (5.20-7.46)	5.22 (3.53-6.91)	5.63 (3.84-7.41)				
Last	3.08 (1.63-4.53)	5.06 (3.87-6.24)	4.56 (2.77-6.34)	5.25 (3.35-7.15)				
Assessments done over a week or more								
First	4.67 (3.43-5.90)	6.27 (5.44-7.11)	5.80 (4.20-7.40)	6.63 (5.47-7.79)				
Last	3.93 (2.64-5.23)	5.12 (4.25-6.00)	4.20 (2.50-5.90)	4.89 (3.66-6.13)				
* CI indicates Confidence	Interval							

Discussion

Visitors who register on the MoodGYM Web site have high levels of anxiety and depression symptoms relative to population samples. For community registrants who choose to go through the training program, there is evidence that anxiety and depression symptoms resolve with progress across the modules. However, university students who start the intervention with low symptom levels show no change over the period. To evaluate the plausibility of the intervention and its "dose" effect, we examined change in scores between the first occasion of measurement and the last, independently of which modules were completed. Three periods were observed: less than one day between completing two assessments, last assessment within one week, and last assessment completed at least one week after the first. The findings from these analyses suggest that greater change in symptoms is associated with longer exposure to the site, as indexed by longer periods between completed assessments. However, given the small change that occurred over an interval of less than one day, the data are consistent with recent reports of the effectiveness of one-session cognitive behavior therapy interventions [18,19].

MoodGYM registrants decline on average 3 points over the 5 modules if all modules are completed. More specifically, Table 3 illustrates that users have average starting scores of between 6.33 and 4.42, and average post-intervention scores of between 3.08 and 5.24. The significance of these changes can be determined by both examining the distribution of anxiety and depression scores in appropriate population samples [13] and the highest scores of individuals who are likely to be clinical cases. Given the prevalence of clinical depression is about 7% in Australia [20], those scoring at a level to reach the top 10% range might be regarded as meeting or nearly meeting clinical criteria. For young people (aged 20-24 years) a drop from a score of 6 to 3, indicates a shift from a percentile rank of 79.4

to that of 38.1. For a person aged 40-44, the drop corresponds to a drop of 90.2 to a rank of 63.8. These data suggest substantial shifts down from high (but not clinical) levels for the younger users, and shifts from clinical levels in older adults.

Due to the limitations of the present design, we cannot conclude that the training program was responsible for the changes in mental health symptoms. Randomized controlled trials are necessary to evaluate MoodGYM and other psychological interventions on the Internet relative to both waitlist control conditions and standard treatments. Because such methodology was not employed, it is difficult to know whether the changes were due to depressive symptoms resolving over time [21]. Regression to the mean may also explain the findings. Selection (or self-selection) on the basis of high symptoms at a particular time will result in reversion to more normal levels on a second testing. Moreover, individuals with fewer mental health problems may be differentially inclined to fill in questionnaires in later modules in the site. Nevertheless, the findings from the study demonstrate the feasibility and highlight the potential public health implications of Internet use in mental health. From a public health perspective, the use of the Web in treatment, prevention, and promotion is likely to increase enormously given its potential for providing services for those who do not seek or cannot obtain help from health professionals for reasons of cost, lack of accessibility, or the perceived stigma associated with seeking professional help.

The use of community-collected Web data raises interesting methodological, epidemiological, and statistical issues. It is difficult to identify the population to which samples refer when there is no clear sampling frame or method of sampling and where there is no direct subject contact. Appropriate methods to deal with the vast amount of incomplete and missing data are needed. If we can assume data are missing at random (MAR) [22] if not missing completely at random (MCAR), we need to



collect data to describe the incomplete and missing data that can be incorporated in appropriate methods of analysis (eg, Full Information Maximum Likelihood Methods) [22]. Finally, the suitability of intention to treat analyses in the context of large-scale community Web interventions (where adherence to the training program may be neither desirable nor achievable), requires careful consideration.

To date, mental health Web sites have been found to be useful for screening the public for depression using the Centers for Epidemiological Studies Depression (CES-D) scale [9]. There is some evidence that Web sites may be a useful adjunct to treatment in clinical settings [10,23]. However, to our knowledge there has been no previous published evidence concerning the

impact of a Web-based therapy intervention on the mental health of community users.

MoodGYM illustrates the means by which the Internet might be harnessed to prevent depression, and early results from the site point to the public health potential of mental health Web sites. At the time of writing, MoodGYM was ranked 15th of about 1790 sites in Google's "Mood" subcategory, indicating that it is popular and linked to other "high quality sites" [24]. It may be of practical interest to general practitioners in all countries since it provides a free service that might, like cognitive behavioral bibliotherapy, be used as an adjunct to standard consultation.

Acknowledgments

We thank Professor Anthony Jorm, Ms Jo Medway, Mr Martin Gribben, Ms Claire Kelly, Ms Ruth Parslow, and Ms Betty Kitchener for their assistance in the development and maintenance of MoodGYM. Dr Ross Wilkinson, Department of Psychology, the Australian National University, allowed his students to undertake MoodGYM as part of their abnormal psychology course. The study design was approved by The Australian National University's Human Research Ethics Committee. MoodGYM was funded by a grant from the Australian Capital Territory Department of Health, Housing and Aged Care, 2000 and the Research Infrastructure Block Grants Scheme, The Australian National University, 2000. Data analysis and writing by the chief investigators was funded by Centre Unit Grant No. 973302, 1997-2001, from the National Health and Medical Research Council (Australia).

HC scripted and designed MoodGYM, managed its development, designed the data sets, undertook preliminary data analysis, and wrote the initial draft of the paper. KG codesigned MoodGYM, comanaged its development, reviewed the data analysis and literature reviews, and contributed to and edited the paper. AK undertook the major data analysis, and contributed to and edited the paper.

Conflicts of Interest

None declared.

Multimedia Appendix

Downloadable presentation with screenshots of "MoodGYM" [PowerPoint ppt file, 2,6MB - jmir v4i1e3 app1.ppt]



References

- 1. Gloaguen V, Cottraux J, Cucherat M, Blackburn IM. A meta-analysis of the effects of cognitive therapy in depressed patients. J Affect Disord 1998 Apr;49(1):59-72. [Medline: 98234159] [doi: 10.1016/S0165-0327(97)00199-7]
- 2. Cuijpers P. Bibliotherapy in unipolar depression: a meta-analysis. J Behav Ther Exp Psychiatry 1997 Jun;28(2):139-147. [Medline: 97337269] [doi: 10.1016/S0005-7916(97)00005-0]
- 3. Selmi PM, Klein MH, Greist JH, Sorrell SP, Erdman HP. Computer-administered cognitive-behavioral therapy for depression. Am J Psychiatry 1990 Jan;147(1):51-56. [Medline: 90087136]
- 4. Schulman P, Derubeis RJ, Hollon SD. The prevention of depression and anxiety. Prevention and Treatment [Serial online]. 1999 Dec 21. (Article 8) URL: http://www.journals.apa.org/prevention/volume2/pre0020008a.html [accessed 2001 Dec 12]
- 5. Jaycox LH, Reivich KJ, Gillham J, Seligman ME. Prevention of depressive symptoms in school children. Behav Res Ther 1994 Nov;32(8):801-816. [Medline: 95085543] [doi: 10.1016/0005-7967(94)90160-0]
- 6. Clarke GN, Hawkins W, Murphy M, Sheeber LB, Lewinsohn PM, Seeley JR. Targeted prevention of unipolar depressive disorder in an at-risk sample of high school adolescents: a randomized trial of a group cognitive intervention. J Am Acad Child Adolesc Psychiatry 1995 Mar;34(3):312-321. [Medline: 95204315] [doi: 10.1097/00004583-199503000-00016]
- 7. Sorensen G, Emmons K, Hunt MK, Johnston D. Implications of the results of community intervention trials. Annu Rev Public Health 1998;19(1):379-416. [Medline: 98274559] [doi: 10.1146/annurev.publhealth.19.1.379]



- 8. Griffiths KM, Christensen H. Quality of web based information on treatment of depression: cross sectional survey. BMJ 2000 Dec 16;321(7275):1511-1515 [FREE Full text] [PMC: 11118181] [Medline: 20568134] [doi: 10.1136/bmj.321.7275.1511]
- 9. Houston TK, Cooper LA, Vu HT, Kahn J, Toser J, Ford DE. Screening the public for depression through the Internet. Psychiatr Serv 2001 Mar;52(3):362-367 [FREE Full text] [Medline: 21138075] [doi: 10.1176/appi.ps.52.3.362]
- 10. Richards J, Alvarenga M. Replication and extension of an internet-based program for panic disorder. Cognitive Behaviour Therapy [in press].
- 11. Pleace N, Burrows R, Loader B, Muncher S, Nettleton S. On-line with the friends of Bill W: social support and the Net. Sociological Research Online. 2000. (5) p. U134-U148 URL: http://www.socresonline.org.uk/5/2/pleace.html
- 12. Goldberg D, Bridges K, Duncan-jones P, Grayson D. Detecting anxiety and depression in general medical settings. BMJ 1988 Oct 8;297(6653):897-899. [Medline: 89027366]
- 13. Caldwell TM, Rodgers B, Jorm AF, Christensen H, Jacomb PA, Korten AE, et al. Patterns of association between alcohol consumption and symptoms of depression and anxiety in young adults. Addiction [in press].
- 14. LiveStats 5.0 [computer program]. Quebec, Canada: Media House Software Inc; 1999.
- 15. Rozanski HD, Bollman G, Lipman M. Seize the occasion! The seven-segment system for online marketing. strategy+business. URL: http://www.strategy-business.com/press/article/?art=14906&pg=0 [accessed 2002 Feb 7]
- 16. Stata Statistical Software [computer program]: Release 7.0 College Station, Tex: Stata Corporation; 2001.
- 17. SPSS [computer program]. Chicago, Ill: SPSS Inc.
- 18. Kunik ME, Braun U, Stanley MA, Wristers K, Molinari V, Stoebner D, et al. One session cognitive behavioural therapy for elderly patients with chronic obstructive pulmonary disease. Psychol Med 2001 May;31(4):717-723. [Medline: 21249716] [doi: 10.1017/S0033291701003890]
- 19. Miller WR. Rediscovering fire: small interventions, large effects. Psychol Addict Behav 2000 Mar;14(1):6-18. [Medline: 20282149] [doi: 10.1037//0893-164X.14.1.6]
- 20. McLennan W. National survey of mental health and wellbeing of adults (Catalog number 4327.0).: Australian Bureau of Statistics URL: http://www.abs.gov.au/ausstats/abs@.nsf/0/1DB931E8CD5DF3DACA256888001CBF7E?Open&Highlight=0,4327 [accessed 2002 Feb 12]
- 21. Posternak MA, Miller I. Untreated short-term course of major depression: a meta-analysis of outcomes from studies using wait-list control groups. J Affect Disord 2001 Oct;66(2-3):139-146. [Medline: <u>21463001</u>] [doi: 10.1016/S0165-0327(00)00304-9]
- 22. Lindenberger U, Maier H. Selectivity and generalizability in longitudinal research: on the effects of continuers and dropouts. In: Little TD, Schnabel KU, Baumert J, editors. Modeling Longitudinal and Multilevel Data: Practical Issues, Applied Approaches and Specific Examples. New Jersey: Lawrence Erlbaum Associates; Feb 1, 2000:187-200.
- 23. Zrebiec JF, Jacobson AM. What attracts patients with diabetes to an internet support group? A 21-month longitudinal website study. Diabet Med 2001 Feb;18(2):154-158. [Medline: 21150039] [doi: 10.1046/j.1464-5491.2001.00443.x]
- 24. Google Search Technology. URL: http://www.google.com/technology/ [accessed 2002 Feb 7]

Abbreviations

CBT: Cognitive Behavior Therapy

CI: Confidence Interval **SD:** Standard Deviation

submitted 14.12.01; peer-reviewed by J Powell; comments to author 07.01.02; revised version received 04.02.02; accepted 06.02.02; published 15.02.02.

Please cite as:

Christensen H, Griffiths KM, Korten A

Web-based Cognitive Behavior Therapy: Analysis of Site Usage and Changes in Depression and Anxiety Scores

J Med Internet Res 2002;4(1):e3
URL: http://www.jmir.org/2002/1/e3/

doi:<u>10.2196/jmir.4.1.e3</u> PMID:<u>11956035</u>

© Helen Christensen, Kathleen M Griffiths, Ailsa Korten. Originally published in the Journal of Medical Internet Research (http://www.jmir.org), 15.2.2002. Except where otherwise noted, articles published in the Journal of Medical Internet Research are distributed under the terms of the Creative Commons Attribution License (http://www.creativecommons.org/licenses/by/2.0/),



JOURNAL OF MEDICAL INTERNET RESEARCH

Christensen et al

which permits unrestricted use, distribution, and reproduction in any medium, provided the original work is properly cited, including full bibliographic details and the URL (see "please cite as" above), and this statement is included.



Original Paper

Survey of Doctors' Experience of Patients Using the Internet

Henry W. W Potts¹, PhD; Jeremy C Wyatt², DM, FRCP

Corresponding Author:

Henry W. W Potts, PhD Cancer Research UK London Psychosocial Group Guy's, King's and St Thomas' School of Medicine St Thomas' Hospital London SE1 7EH UK

Email: potts@kcl.ac.uk

Abstract

Background: There have been many studies showing the variable quality of Internet health information and it has often been assumed that patients will blindly follow this and frequently come to harm. There have also been reports of problems for doctors and health services following patient Internet use, but their frequency has not been quantified. However, there have been no large, rigorous surveys of the perceptions of Internet-aware doctors about the actual benefits and harms to their patients of using the Internet.

Objective: To describe Internet-literate doctors' experiences of their patients' use of the Internet and resulting benefits and problems.

Methods: Online survey to a group of 800 Web-using doctors (members of a UK medical Internet service provider, Medix) in September and October 2001.

Results: Responses were received from 748 (94%) doctors, including 375 general practitioners (50%). Respondents estimated that 1%-2% of their patients used the Internet for health information in the past month with no regional variation. Over two thirds of the doctors considered Internet health information to be usually (20%) or sometimes (48%) reliable; this was higher in those recently qualified. Twice as many reported patients experiencing benefits (85%; 95% confidence interval, 80%-90%) than problems (44%; 95% confidence interval, 37%-50%) from the Internet. Patients gaining actual physical benefits from Internet use were reported by 40% of respondents, while 8% reported physical harm. Patients' overall experiences with the Internet were judged excellent 1%, good 29%, neutral 62%, poor 9%, or bad <1%. Turning to the impact of patient Internet use on the doctors themselves, 13% reported no problems, 38% 1 problem, and 49% 2 or more problems. Conversely, 20% reported no benefits for themselves, 49% 1 benefit, and 21% 2 or more benefits.

Conclusions: These doctors reported patient benefits from Internet use much more often than harms, but there were more problems than benefits for the doctors themselves. Reported estimates of patient Internet usage rates were low. Overall, this survey suggests that patients are deriving considerable benefits from using the Internet and that some of the claimed risks seem to have been exaggerated.

(J Med Internet Res 2002;4(1):e5) doi:10.2196/jmir.4.1.e5

KEYWORDS

Internet; information quality; attitude to computers; questionnaires; patient education

Introduction

While predictions have been made [1], little is known about how patient use of the Internet currently affects frontline clinicians. High quality information on the Internet is assumed to be vital for patients. Poor quality information presents obvious risks, including self-mistreatment and misdiagnosis (which can lead in turn to mistreatment or unnecessary worry in the patient),

but the misunderstanding or misinterpretation of high quality information is also a potential problem. Even high quality information used well can challenge clinicians, leading to increased patient demand for their time and services [2]. A common, disheartening scenario is that of the patient entering the doctor's consulting room laden with Internet printouts.

However, increased information can improve the patient's understanding of the patient's condition, self-care, and state of



¹Cancer Research UK London Psychosocial Group, Guy's, King's and St Thomas' School of Medicine, London, UK

²Klinische Informatiekunde (KIK), Academic Medical Centre, Amsterdam, Netherlands

mind [3], or even educate the doctor [2,4]. The right information can avoid unnecessary consultations, yet ensure prompt help-seeking when needed - the rationale behind NHS Direct Online [5] in the UK. The Internet can also act as a medium for social support [6]. It is important to recognize that patients may not want the same kind of information as clinicians. For example, patients may wish to read other's autopathographies [7], narratives about another's experience of illness. Such texts may fare badly under the usual evidence-based criteria, but may provide the personal experience and reassurance desired.

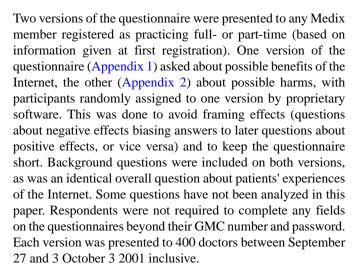
The Internet is not only about exchanging information: it can also provide access to services, such as buying drugs and other health products. It remains unclear how harmful or beneficial such services may be [8]. The activity is currently largely unregulated [9] and the American Medical Association has warned of the dangers of online prescribing [10], which has become a popular route for obtaining sildenafil and, since the events of late 2001 in the US, the anthrax antibiotic, ciprofloxacin [11-14.

To explore the range of benefits and problems that Internet use by patients produces for themselves and for health services, we conducted a survey through an Internet service provider exclusively for UK doctors. Although not a representative sample, as early adopters, such users are likely to be more familiar with the Internet themselves and, thus, more aware of their patients' Internet use. While this cannot be a definitive survey, it explores the range of benefits and problems seen with patient Internet use in order to guide future research.

We did not ask patients about their experiences, but only their doctors. By surveying doctors, we could concentrate on Internet use that has a palpable effect on the patient's health and for the health care system. However, we need to bear in mind that some patient Internet use will be obscure to the clinician. Moreover, respondents' views of patients' experiences will be filtered through their own perceptions. We suspect that doctors' responses to questions about benefits or harms from their patients accessing Internet health information will vary according to their personal attitudes to the Internet and their general willingness to share information with patients. We therefore included questions to explore these suspicions, implemented as questions the trustworthiness of Internet financial advice and views on patient leaflets.

Methods

An anonymous questionnaire was presented via Medix [15], a free Internet service provider and Web portal available exclusively to UK General-Medical-Council -registered practitioners. At the time of the survey, Medix had about 9100 members, approximately 4% of GMC (General Medical Council) registrants. Medix is a commercial venture and carries out regular profit and not-for-profit survey research among members. Financial incentives are offered for responding to questionnaires but not for responding to specific questionnaires. Awards are given to Medix members using an algorithm that takes into account their having done questionnaires during a particular time period.



When Medix members log on to visit the Web site [15], they must give their GMC number and self-assigned password. Proprietary software checks this information and a list of available questionnaires. If the demographics of the member are suitable for an available questionnaire and the member has not already done or refused the questionnaire (either questionnaire in this case), the questionnaire is offered. The member can defer doing the questionnaire, refuse to do it, or do it. If the questionnaire is refused, the member is never asked about that questionnaire again. Responses are stored on a central database and proprietary software ensures, based on the GMC number, that multiple responses are not possible. All responses, rejections, and deferrals are date stamped and time stamped by the server on receipt.

Data were analyzed in SPSS for Windows 10.0.0 (SPSS Inc.). Confidence intervals for medians were calculated in Stata 5.0 (Stata Corporation) by bootstrapping. This involved calculating 999 simulated (bootstrap) samples from the empirical distribution function (see [16]).

Results

Quantitative Results

The questionnaire was answered by 748 doctors (374 for each version), a 94% response rate. Fifteen doctors said they did not see patients and are excluded from further analysis (10 doctors from the positively-framed questionnaire and 5 from the other questionnaire). On the key question of "Overall, how would you describe your patients' experiences with Internet health material?", a Mann-Whitney test showed no significant difference between respondents answering the positively- and negatively-framed versions of the questionnaire (U = 63815, P = .7, n = 719). Thus, responses to identical questions on both versions were combined.

Demographic data on the participants was available (with data missing on 2 doctors): gender (624 men, 107 women), year of qualification (median 1985, inter-quartile range 1979-1992), region (London 78, South East 91, South West 63, West Midlands 60, Eastern 50, Trent 54, North West 90, Northern and Yorkshire 71, Scotland 86, Wales 26, Northern Ireland 24, other 38; other was ignored in analyses by region) and specialty



(general practice 375, medical 144, surgical 84, psychiatry 40, anesthetics and intensive therapy units 35, accident and emergency 17, radiology 15, other 21).

Gender and year of qualification of respondents were checked and found to be similar to the general Medix membership. Compared to all GMC registrants, Medix has a lower proportion of female members (who make up 30% of GMC registrants, where gender is known) and a higher proportion of members who qualified between 1970 and 1999. Medix members match (UK resident) GMC registrants on proportions split by the first letter of their postcode.

Asked to estimate the percentage of their patients accessing Internet health material during the last month (Table 1), the median response was 1%-2%. A 95% bootstrap percentile confidence interval covered the 1%-2% and 3%-5% categories. Doctors' estimates did not vary by region (Kruskal-Wallis chi-squared(10) = 6.2, P= .8), but did by specialty (Kruskal-Wallis chi-squared(7) = 32.0, P<.001), with general practitioners GPs (general practitioners) estimating the lowest figures (median 1%-2%) and surgeons the highest (median 3%-5%).

Table 1. Proportion of patients estimated to have accessed Internet health material in the last month - responses to question shown

Category	Number	% of those who gave an estimate
<1%	143	22%
1%-2%	191	30%
3%-5%	195	30%
6%-10%	83	13%
>10%	36	6%
Unsure	82	
Non-response	3	

Participants were asked what they think of the general quality of health information on the Internet. Responses were: 89, don't know; 128 $usually\ reliable$ (20% of those who gave a judgement); 306, $sometimes\ reliable$ (48%); 184, $sometimes\ unreliable$ (29%); 24, $usually\ unreliable$ (4%). The median was $sometimes\ reliable$ (bootstrap confidence interval lies within that category). These data did not vary by region (Kruskal-Wallis chi-squared(10) = 8.1, P= .6) or specialty (Kruskal-Wallis chi-squared(7) = 8.2, P= .3). More-recently-qualified doctors rated information as more reliable (Spearman's correlation with year of qualification, r_S = 0.14, P< .001, n = 641).

Asked on the same scale about the general quality of financial information on the Internet, many more (272) responded *don't know*. For those who made a judgement, 36% rated financial information as unreliable versus 32% rating health information as unreliable. On a Wilcoxon test, respondents were significantly more trusting of health information than of financial information (z= 2.97, P= .003, n = 431). We also asked for respondents' judgement of the value of patient-information leaflets, such as those from Cancer BACUP [17]. Only 32 answered *not sure*. Of those who made a judgement, 90% rated them as *very useful* or *sometimes useful* rather than *neutral*, *sometimes harmful* or

often harmful. The rating of Internet-health-information quality was significantly correlated with both that for Internet financial information quality (r_S = 0.16, P< .001) and the value of health information leaflets (r_S = 0.11, P= .004). The ratings of Internet financial-information and health-information leaflets were not significantly correlated (r_S = 0.02, P= .6).

Asked whether patients had experienced problems or benefits from using the Internet, many doctors answered not sure. However, among those who responded, there were many more reports of patients experiencing benefits than problems (Table 2). When prompted with specific examples, more respondents selected actual problems and benefits than on the earlier question (Table 3). Of the respondents: 184 (50%) did not report any problems for their patients and 108 (29%) reported 2 or more problems; 97 (27%) did not report any benefits for their patients and 186 (51%) reported 2 or more benefits. The problems and benefits were matched to allow comparison. Overall, benefits outweigh problems, although different aspects emerge on each list. The Internet was seen as being valuable for informing, advising, and providing support for patients about their condition. However, becoming misinformed about one's condition was also the most-selected problem.

Table 2. Proportion of patients estimated to have had health problems or benefits from Internet use - responses to questions shown

Problems	Number	% (95% CI)	Benefits	Number	% (95% CI)
Yes	92	44% (37%-50%)	Yes	160	85% (80%-90%)
No	119	56%	No	28	15%
Not sure	158		Not sure	180	
Non-response	0		3		



Table 3. Perceived health problems or benefits for patients from Internet use - responses to questions shown

	Number	%	95% CI
Ordering dangerous or ineffective drugs or other health products	45	12%	9-16%
Getting misleading second opinions from (purported) practitioners	63	17%	13%-21%
Getting misleading risk estimates	46	13%	9%-16%
Getting misleading advice from patient support sites	68	18%	15%-23%
Seeking appropriate medical help later	20	5%	3%-8%
Becoming misinformed about their condition	94	26%	21%-30%
Spending a pathological amount of time on the Internet - "Internet addiction"	41	11%	8%-15%
Other	29	8%	5%-11%

Table 4. Perceived physical harm or benefit to patients from internet use - responses to questions shown

Harm	Number	%	Benefit	Number	%	
No	176	92%	No	65	61%	
Slight injury or pain	4	2%	Slight benefit	23	22%	
Mild injury or pain	6	3%	Mild benefit	14	13%	
Serious injury	5	3%	Dramatic benefit	5	5%	
Not sure	175		Not sure	256		
Non-response	3		Non-response	1		

There was again considerable uncertainty in responses to the questions on physical harm or benefit arising from Internet use, more so for the question about physical benefits (Table 4). Of those who gave an answer, only 8% reported actual harm having

occurred, whereas 40% reported benefits. The common benefits from the Internet, like improved patient self-confidence, may seem less dramatic than the potential hazards, yet at every level of severity, benefits were more frequently reported.

Table 5. Perceived health problems or benefits for doctors and the health service from internet use - responses to questions shown

	Number	%	95% CI
Patients are less able to cope with their symptoms or disease	38	10%	7%-14%
Longer consultations	236	64%	59%-69%
Patients are less confident about self-care	34	9%	6%-13%
Patients not seeking medical help when it was needed	23	6%	4%-9%
Patients are coming in later for necessary investigation or treatment	9	2%	1%-5%
More unnecessary investigations	162	44%	39%-49%
More unnecessary treatments	81	22%	18%-27%
Other	50	14%	10%-17%

Participants were asked to describe overall their patients' experiences with Internet health material. The responses were: 5, *excellent*(1%); 204, *good*(28%); 452, *neutral*(62%); 66, *poor*(9%); and 1, *bad*(0%). The median response was neutral

(bootstrap confidence interval lies within that category). The doctors' overall rating of patients' experiences with Internet health material was significantly correlated with their rating of Internet health information quality. However, the correlation



was not especially large (r_s = 0.30, P< .001, n = 718). These data did not significantly vary by region (Kruskal-Wallis chi-squared(10) = 7.7, P= .7) or by specialty (Kruskal-Wallis chi-squared(7) = 13.0, P= .07).

Asked about problems for themselves and for the health service (Table 5), 47 (13%) did not report any problems for themselves and the health service and 181 (49%) reported 2 or more problems. 74 (20%) did not report any benefits and 113 (21%) reported 2 or more benefits.

Qualitative Results

Respondents could give free-text responses under the Other heading for the questions on specific problems or benefits. They were also able to comment on the questionnaire as a whole. Certain themes emerged. Respondents recognized the value of the Internet in providing information, which could lead to more productive consultations. However, these also tended to be longer, a luxury not always available. Problems were often not with the information per se, but for the patient (and the clinician) to be able to sift through and evaluate the information.

Particular problems raised were patients' desire for new, generally-unavailable treatments: a cult of the new, engendered by our technophile society? Many other problems focused on alternative therapies. Respondents commented about how patients can put too much faith in the Internet and that this can undermine faith in the doctor, although it could also back up the doctor and improve confidence, a result seen in other research [18].

The Internet has no geographical boundaries, but it does have linguistic ones and US sites dominate the English-speaking Internet. UK patients, unused to the nature of the US health care system, may be especially vulnerable to the direct advertising of health care services. Concern was expressed in our survey that, unlike US patients, UK patients may be less likely to bear in mind commercial biases in information presented. Other problems concerning the unsuitability of advice written from within the US context were also reported.

Two particular diseases were mentioned often in connection with problems: multiple sclerosis and chronic fatigue syndrome. It is not surprising that chronic, debilitating diseases with limited treatment options, often affecting a young population, should be highlighted. The Internet's value when dealing with rare diseases was also highlighted. The ability of the Internet to bring together, from all around the world, patients with rare diseases and experts on rare diseases is significant [4.

In terms of serious health problems from using the Internet, 3 actual deaths were described: an accidental overdose of Viagra ordered over the Internet, and 2 delayed presentations of cancers after the patients had tried remedies found on the Internet. A fourth comment was ambiguous about whether a fatality occurred from a purposeful overdose performed based on

information on how to do it from the Internet, a concern raised previously [19-20].

Discussion

Overall, our survey paints a fairly-rosy picture of patient Internet use, although it is notable that respondents are only aware of a surprisingly-small proportion of their patients using the Internet for health material. Many more benefits than problems for patients were reported. Information, advice, and social support were frequently-identified benefits of the Internet for the patient, although becoming misinformed was also the most commonly-reported problem for patients. Reports of problems and benefits for the doctor and the health service were more mixed. Confirming past research [2], over half our doctors reported longer consultations as a problem for the health service, while nearly half named unnecessary investigations. Improved coping and self-care were identified as the main benefits to the health service.

Debate rages about the frequency of adverse effects from Internet use [19,21,22]. Five of our respondents reported cases of serious injury, with comments describing 3 or possibly 4 deaths resulting from Internet use. With no time frame placed on the question, this represents the experience over many years of several hundred doctors, so we feel it represents a quite-low rate of severe events.

A survey of primary care staff in Glasgow [2 found that those under 40 were more likely to refer to the Internet for drug information. In this study, we found that more-recently qualified doctors considered health information on the Internet more reliable. It is not surprising that a younger generation of clinical staff is more comfortable using the Internet. Many respondents pointed out that their clientele were socially deprived and without net access. We must not overlook that the Internet may also exacerbate existing socioeconomic inequalities of health and that it may be less relevant to some groups [23].

Clearly, both benefits and problems exist with patients' use of the Internet. It is reassuring that these doctors see more benefits for patients, but that is not a reason to be complacent about the problems. Poor-quality information matters less if patients can effectively judge it so. High-quality information is less useful if patients are overwhelmed with its volume. The relationship between the quality of information on the Internet and patient experiences is not straightforward. There is plenty of scope for more detailed research in this area.

Many respondents felt unable to answer some of the questions. Of 732 respondents, 82 said they were unsure how many of their patients had been accessing Internet health information, while 89 said they did not know what the quality of health information on the Internet is like. While current research may help with the latter, with the former we note that patient Internet use can be obscure.

Acknowledgments

JW conceived the study, which was designed by JW and HP. The data was analyzed by HP, who also wrote the first draft. Both authors contributed to writing the paper.



HP was supported on an Engineering and Physical Sciences Research Council project grant. JW was supported by the Higher Education Funding Council for England, Engineering and Physical Sciences Research Council, National Health Service Research & Development, and a grant from the British United Provident Association to set up the UCL Knowledge Management Centre.

Medix had no role in the writing of the paper (beyond providing details of the survey methodology). Thanks to Prof. Mike Smith and Medix for data collection; and to Helen King for comments.

Conflicts of Interest

JW holds a small fraction of the equity of Medix.

Multimedia Appendix 1

Questionnaire that asked about possible benefits of the Internet: [12K, HTML - jmir v4i1e5 app1.htm]

Multimedia Appendix 2

Questionnaire that asked about possible harms of the Internet: [12K, HTML - imir v4i1e5 app2.htm]

References

- 1. Eysenbach G, Sa ER, Diepgen TL. Cybermedicine. Interview by Clare Thompson. BMJ 1999 Nov 13;319(7220):1294 [FREE Full text] [Medline: 20025693]
- 2. Wilson SM. Impact of the internet on primary care staff in Glasgow. J Med Internet Res 1999 Nov 19;1(2):e7 [FREE Full text] [Medline: 21577981] [doi: 10.2196/jmir.1.2.e7]
- 3. Wyatt JC. Information for patients. J R Soc Med 2000 Sep;93(9):467-471. [Medline: 20540616]
- 4. Dearlove OR, Sharples A, Stone C. Internet is useful for information on rare conditions. BMJ 1997 Aug 23;315(7106):491 [FREE Full text] [Medline: 97430585]
- 5. NHS Direct Online. URL: http://www.nhsdirect.nhs.uk/ [accessed 2002 Jan 28]
- 6. Valaitis R, Ciliska D. Electronic Social Support Groups to Improve Health. Toronto, Ontario: PHRED Program, Public Health Branch, Ontario Ministry of Health; 2000.
- 7. Aronson JK. Autopathography: the patient's tale. BMJ 2000 Dec 23;321(7276):1599-1602 [FREE Full text] [Medline: 20573736] [doi: 10.1136/bmj.321.7276.1599]
- 8. Eysenbach G. Online prescriptions of pharmaceuticals: where is the evidence for harm or for benefit? A call for papers--and for reflection. J Med Internet Res 2001 Jan 31;3(1):e1 [FREE Full text] [Medline: 21578008]
- 9. Rigby M, Forsström J, Roberts R, Wyatt J. Verifying quality and safety in health informatics services. BMJ 2001 Sep 8;323(7312):552-556 [FREE Full text] [Medline: 21430719] [doi: 10.1136/bmj.323.7312.552]
- 10. ; American Medical Association. AMA testimony on the risks and benefits of on-line Pharmacies. 1999. URL: http://www.ama-assn.org/ama/pub/article/4023-4136.html [accessed 2001 Oct 5]
- 11. Jackson T. Website of the week: bioterrorism. BMJ 2001;323(7318):942 [FREE Full text] [doi: 10.1136/bmj.323.7318.942]
- 12. Appleby J. Web sites market antibiotic to treat anthrax. USA TODAY. 2001. URL: http://www.usatoday.com/life/cyber/tech/2001/10/11/web-sites-anthrax-drug.htm [accessed 2001 Oct 12]
- 13. Feder B, Lyons JS. Web sales of anthrax antibiotic raise alarms. SiliconValley.com. 2001. URL: http://www.siliconvalley.com/docs/hottopics/attack/cipro101201.htm [accessed 2001 Oct 12]
- 14. Scheeres J. Mad Rush on Web for Anthrax Drug. Wired News. 2001. URL: http://www.wired.com/news/conflict/0,2100,47429,00.html [accessed 2002 Mar 1]
- 15. Medix UK. URL: http://www.medix-uk.com/ [accessed 2002 February 25]
- 16. Davison AC, Hinkley DV. Bootstrap Methods and Their Application (Cambridge Series in Statistical and Probabilistic Mathematics, No 1). Cambridge, England: Cambridge University Press; Oct 28, 1997.
- 17. CancerBACUP. URL: http://www.cancerbacup.org.uk/ [accessed 2002 Jan 28]
- 18. Hardey M. Doctor in the house: the Internet as a source of lay health knowledge and the challenge to expertise. Sociology of Health and Illness 1999;21(6):820-835. [doi: 10.1111/1467-9566.00185]
- 19. Smith R. Almost no evidence exists that the internet harms health. BMJ 2001 Sep 22;323(7314):651 [FREE Full text] [Medline: 21450248] [doi: 10.1136/bmj.323.7314.651]
- 20. Dobson R. Internet sites may encourage suicide. BMJ 1999 Aug 7;319(7206):337 [FREE Full text] [Medline: 99365177]
- 21. Kiley R. Does the internet harm health? Some evidence exists that the internet does harm health. BMJ 2002 Jan 26;324(7331):238-239. [Medline: <u>21667928</u>] [doi: <u>10.1136/bmj.324.7331.238a</u>]
- 22. Eysenbach G, Köhler C. Does the internet harm health? Database of adverse events related to the internet has been set up. BMJ 2002 Jan 26;324(7331):239. [Medline: <u>21819806</u>] [doi: <u>10.1136/bmj.324.7331.239</u>]



Varnam R. A patient who changed my practice. That's very nice, but will it get me pregnant. BMJ 2001;323(7318):895 [FREE Full text] [doi: 10.1136/bmj.323.7318.895]

Abbreviations

GMC: General Medical Council

submitted 29.01.02; peer-reviewed by J Licciardone, R Kiley; comments to author 08.02.02; accepted 15.03.02; published 31.03.02.

<u>Please cite as:</u>

Potts HWW, Wyatt JC

Survey of Doctors' Experience of Patients Using the Internet

J Med Internet Res 2002;4(1):e5 URL: http://www.jmir.org/2002/1/e5/

doi:<u>10.2196/jmir.4.1.e5</u> PMID:<u>11956037</u>

© Henry W. W Potts, Jeremy C Wyatt. Originally published in the Journal of Medical Internet Research (http://www.jmir.org), 31.3.2002. Except where otherwise noted, articles published in the Journal of Medical Internet Research are distributed under the terms of the Creative Commons Attribution License (http://www.creativecommons.org/licenses/by/2.0/), which permits unrestricted use, distribution, and reproduction in any medium, provided the original work is properly cited, including full bibliographic details and the URL (see "please cite as" above), and this statement is included.



Original Paper

Reliability of Health Information on the Internet: An Examination of Experts' Ratings

Mark Craigie¹; Brian Loader²; Roger Burrows³; Steven Muncer¹

Corresponding Author:

Steven Muncer
Department of Applied Psychology
University of Durham
Stockton Campus
Ebsworth Building
University Boulevard
Thornaby, Stockton-on-Tees TS17 6BH

Email: muncer@durham.ac.uk

Abstract

Background: The use of medical experts in rating the content of health-related sites on the Internet has flourished in recent years. In this research, it has been common practice to use a single medical expert to rate the content of the Web sites. In many cases, the expert has rated the Internet health information as poor, and even potentially dangerous. However, one problem with this approach is that there is no guarantee that other medical experts will rate the sites in a similar manner.

Objectives: The aim was to assess the reliability of medical experts' judgments of threads in an Internet newsgroup related to a common disease. A secondary aim was to show the limitations of commonly-used statistics for measuring reliability (eg, kappa).

Method: The participants in this study were 5 medical doctors, who worked in a specialist unit dedicated to the treatment of the disease. They each rated the information contained in newsgroup threads using a 6-point scale designed by the experts themselves. Their ratings were analyzed for reliability using a number of statistics: Cohen's kappa, gamma, Kendall's W, and Cronbach's alpha.

Results: Reliability was absent for ratings of questions, and low for ratings of responses. The various measures of reliability used gave conflicting results. No measure produced high reliability.

Conclusions: The medical experts showed a low agreement when rating the postings from the newsgroup. Hence, it is important to test inter-rater reliability in research assessing the accuracy and quality of health-related information on the Internet. A discussion of the different measures of agreement that could be used reveals that the choice of statistic can be problematic. It is therefore important to consider the assumptions underlying a measure of reliability before using it. Often, more than one measure will be needed for "triangulation" purposes.

(J Med Internet Res 2002;4(1):e2) doi:10.2196/jmir.4.1.e2

KEYWORDS

Newsgroup; Internet; rating information; reliability; reproducibility of results; statistics; quality control

Introduction

The importance of the Internet for contemporary public health has been acknowledged for some time. People have used the Internet for many years to access health-related information. Pallen points out that, although health professionals originally assumed that health-related Internet sites would be something used by themselves for research, consultation with colleagues,

continuing education, and library work, this concept has been extended and modified [1]. Now the importance of the Internet as a source for health information for the layperson is increasingly acknowledged [2,3].

The Graphics, Visualization & Usability Center at Georgia Institute of Technology estimated that 27% of female Internet users and 15% of male Internet users use the Internet to get medical information on a regular basis [4]. These figures have



¹Department of Applied Psychology, University of Durham, Stockton Campus, UK

²Centre for Informatics Research and Applications, University of Teesside, UK

³Centre for Housing Policy, University of York, UK

now mushroomed to 63% of women on-line and 46% of men on-line [5]. The growth rate in lay use of Internet health sites is rapid: a Harris Interactive study estimated that, from April 1999 to September 1999, the number of Internet users in America accessing health information increased from 60 million to 70 million [6]. Given this large-and-growing audience, the quality of medical information on the Internet has become an increasingly-important concern, as expressed in Eysenbach and Diepgen and the associated commentaries [7]. This is particularly true given that approximately half of the Internet users surveyed in the Fox et al [5] study said that they had acted upon information gleaned from the Internet to change their health behavior, including, if they were ill, changing aspects of their treatment and care. Such information may be a matter of life and death [8]. There have been warnings that a lot of the information on the Internet is either harmful or misleading [9]. Studies that have evaluated the information on the Internet have often found it to be incomplete and sometimes dangerous [2,7,10,11]. The concerns of lay users of the Internet reflect the concerns of medical professionals: 86% of Internet users are concerned about the reliability of the health information available on the Internet [5]. Despite these concerns, however, 52% of people who regularly use health sites on the Internet consider the information on those sites to be credible, particularly people with low levels of formal education [5]. In addition, most Internet users gain access to health sites by Internet search rather than recommendation by a professional [5]. It is therefore important to have a solid empirical basis for selecting the criteria for rating medical sites on the Internet, whether it is lay users or medical professionals doing the rating.

Leaving aside the question of whether a reliance on medical opinion will "dismiss the input of non medical readers" [12], we would argue that a greater problem is that some of the studies using medical raters suffer from an overreliance on one medical opinion. For example, no statistics are given about the agreement between medical raters and Sandvik [11] explicitly acknowledges this weakness of his study: "A stronger design would be to include judgements from several experts to allow assessment of judge's reliability." The present study attempts to overcome this weakness by asking more than one medical expert to categorize the information given on a well-used newsgroup dealing with a chronic illness. The illness has a relatively-high prevalence and is one seen regularly in both primary care and more-specialized medical services. It is an illness for which misleading information would be harmful and potentially fatal. The categories used were designed by our experts and reflected the current importance of evidence-based medicine.

Methods

Participants

The 5 medical experts who participated were all doctors experienced in the treatment of the chronic illness chosen. They worked together in the same specialist unit and all had at least 5 years experience in treatment of the chosen illness.

Materials

The material to be categorized came from a newsgroup used mainly by nonprofessional medical sufferers of the illness. Overall, there were 61 threads (series of connected messages), selected from a week's posting because they contained medically-related information, to be examined by at least one medical expert; however a random sample of 18 threads was assessed by all 5 experts. These 18 threads form the basis of this report.

Each thread consisted of a start message; usually in the form of a question; and a number of responses. Both the start message and the responses were rated using a coding scheme devised by the medical experts. For start messages, there was a 6-part scheme: A = excellent; B = less good but with some details; C = poor with little detail; D = vague; E = misleading or irrelevant; F = incomprehensible. The responses were also coded according to a 6-part scheme: A = evidence based, excellent; B = accepted wisdom; C = personal opinion; D = misleading, irrelevant; E = false; F = possibly dangerous.

Statistical Analysis

There are 3 main ways (kappa, gamma, and Kendall's W) to analyze the agreement of judges rating the threads from the Internet. Perhaps the most familiar to medical researchers and practitioners is Cohen's kappa. We present the version of kappa described in Siegel & Castellan [13] in which a single kappa statistic reflects the agreements across all 5 judges; this statistic is equivalent to the average of all kappa statistics calculated pair wise. However, this statistic assumes the data is nominal in measurement. The data we have is ordinal (ie, the scale from A to F has a fixed order) and so Cohen's kappa, although familiar and often used, is inappropriate for this data. We include it only because it is so often used for this type of data in other studies.

There is a choice of the most appropriate statistic to analyze such data. One could use a weighted-kappa procedure, but this statistic is controversial because the values of the weights for each level are arbitrary [14]. The gamma statistic [13] is related to the weighted kappa statistic and so is presented instead for comparison with the unweighted kappa values. This statistic has been computed for all pair-wise combinations of experts, and the Bonferroni adjustment for multiple comparisons has been applied to the significance levels. Perhaps a more-powerful statistic is Kendall's W, which is similar to the unweighted kappa value in that one statistic represents the overall agreement between the 5 experts. Kendall's W is linearly related to the average rank correlations between ratings assigned by the judges to the threads [13], so it ranges from 0 to 1; hence, it is relatively easy to interpret and can be converted to a c^2 statistic to test for significance. It also provides us with a relatively-powerful measure of average agreement among our experts, unlike the average of pair-wise rank correlations.

Results

Start Messages

For the start messages, the kappa statistic was 0.024; this value was not significant (z=0.45, P>.05). It is generally accepted



in medical circles that a kappa of over 0.75 represents excellent agreements and between 0.4 and 0.74 represents fair-to-good reliability [15]. However, distribution and base rate can affect the kappa statistic [16]. In this case, there is poor agreement between the experts using kappa as a measurement of agreement. However, some power is lost treating ordinal data as nominal, although a similar result occurs if the gamma statistic is used. Only 1 of the 10 pair-wise gamma statistics was significant, and this was negative (Table 1), showing significant dis agreement between those 2 experts (gamma = -0.659, P < .01)! The other gamma statistics were all positive and ranged from 0 to 0.475. There is no agreement between raters using this measure. The value of Kendall's W for the ratings of start

messages, however, tells a different story. It reflects a modest, but highly-significant, amount of agreement between judges $(W=0.266, \mathbf{c}^2(4)=19.2, P<.001)$. We suspect that this statistic is due mainly to the single strongly-negative relationship between the ratings of 2 experts. If the agreements of the other experts were weak and randomly distributed, then a single value would dominate the W statistic and so produce a significant result. As W cannot be negative (more than 2 judges cannot all disagree with each other), the result will be a statistic that is misleading. It is therefore important that researchers consider both overall and pair-wise statistics when assessing inter-rater reliability.

Table 1. Gamma Statistics for the Rating of Start Messages

Expert 2	Expert 1				
	1	2	3	4	5
1	1 1	0.000	0.181	0.247	-0.659**
	2 0.000	1	0.345	0.262	0.368
3	3 0.181	0.345	1	.475	0.250
4	4 0.247	0.262	0.475	1	0.409
:	5 -0.659**	0.368	0.250	0.409	1
	*P < .05	**P < .01	***P < .001		

Replies

Overall, the results for the agreement of rating of responses to these start messages were somewhat better. The kappa statistic for these ratings was 0.243 and was significant (z= 5.49, P< .001). Individual agreement between raters, as assessed by the gamma statistic, ranged from a low of 0.311 to a high of 0.730 (Table 2). The majority of gamma values were significant;

however, 3 failed to reach significance (maximum nonsignificant value was 0.431). There is general agreement, but it is not as high as one might hope. The W statistic, however, was extremely low and only just significant (W = 0.037, $\mathbf{c}^2(4) = 10.4$, P < .05). The overall pattern of agreement is not clear, even though individual pairs of experts appear to agree with each other. This strongly suggests that there are a number of different pairings within our expert panel that contradict each other.

Table 2. Gamma Statistics for the Rating of Replies

Expert 2		Expert 1				
		1	2	3	4	5
	1	1	0.431	0.377	.730***	0.602*
	2	0.431	1	0.578***	.621***	0.311
	3	0.377	0.578***	1	.592***	0.504**
	4	0.730***	0.621***	0.592***	1	0.690***
	5	0.602*	0.311	0.504**	.690***	1
		*P < .05	** <i>P</i> < .01	***P < .001		

A more-imaginative approach to the problem of assessing reliability and validity for ratings of this type was suggested by an anonymous reviewer. The first suggestion was to treat the data as interval level rather than ordered categorical, which would allow greater flexibility in analysis. Furthermore, this approach is relatively common in the social sciences and more particularly in psychometric research. The second suggestion was that a simple and effective way of presenting the data would be to give the Spearman rank order correlation for raters. We present these for the ratings of the replies in Table 3. The third

suggestion was that we treat the data like psychometric test data and take each rating as similar to an item on a test instrument. We can then calculate Cronbach's alpha and use this as a measure of reliability. Further we can then use the Spearman-Brown prophecy formula to predict how the reliability of the ratings would increase if we had different numbers of raters. This formula is used in psychometric research to estimate the increases in reliability expected if the number of items is increased.



Table 3. Spearman Rank Order Correlations for Replies

Expert 2		Expert 1				
		1	2	3	4	5
	1	1	0.296*	0.248*	0.519***	0.416***
	2	0.296*	1	0.454***	0.538***	0.233*
	3	0.248*	0.454***	1	0.452***	0.334**
	4	0.519***	0.538***	0.452***	1	0.516***
	5	0.416***	0.233*	0.334**	0.516***	1
		* <i>P</i> < .05	**P < .01	***P < .001		

In this case, the Cronbach's alpha for the 5 doctor's ratings of the replies was 0.78. This reliability, however, would be increased to 0.876 by doubling the number of raters to 10 and to 0.914 if we increase the number of raters to 15. If we only have 2 raters, the reliability is reduced to a very-worrying 0.59.

Increasing Reliability

For medical evidence of this type, we would want to have information that is as reliable as possible; 5 doctors as in our example may be too few. The reliability can be increased by increasing the number of items to be rated as well as by increasing the number of raters. The Spearman-Brown formula is limited to estimating differences in one dimension - in this case, the number of raters. Brown [17] has suggested the use of generalizability theory that can provide answers in more than one dimension; that is, what would happen to reliability if we increase the number of raters and the number of items rated?

Discussion

Overall, the results suggest that there is a fair degree of disagreement between medical experts when they are asked to rate medically-related postings from the Internet. In this case, the experts were using a system that was devised by them, so any possibility of this result being forced on them by a poor or deliberately-misleading category system is negated. We acknowledge that the start-message coding is less important as it deals with questions rather than answers, includes a small sample, and its coding seems by its nature to be less precise, which may explain the very-low levels of agreement. The rating of responses, however, seems to us to use sensible and relatively-transparent categories. The agreement between response ratings is still relatively poor, and certainly not consistent across all the experts.

One particularly interesting finding was the divergence of the different statistics used to measure agreement in the same ratings. It seems that the choice of a statistic to measure the agreement of judges in this sort of research could be problematic. Consideration of the power of a statistic and the use of pair-wise versus overall statistics are the two main issues. In particular, we have shown that it is possible to achieve a reasonably-high level of agreement with an overall test when individual pair-wise statistics show no agreement or significant disagreement (as was the case for start messages). We have also shown that overall statistics can conflict with pair-wise statistics when there are subgroups within the raters who agree with each other, but disagree with the other subgroups. This was the case with the replies: the overall level of agreement was very low, but individual pair-wise statistics showed high agreement between pairs of raters. The selection of a homogeneous group of experts (such as ours) did not seem to eliminate this problem.

The anonymous reviewer's suggestion for adopting psychometric techniques to look at the reliability of the raters is interesting, and we believe could be a valuable procedure for the future. Both factor analysis and latent structure analysis [18] could also be usefully employed with this sort of data but would require larger samples than we have here.

These results call into question the numerous studies that have claimed to show that the information on the Internet is of poor quality, and suggest that future studies should employ more than one rater. That one expert fails to agree with the Internet is perhaps less important than that several experts disagree with each other. It is possible that training or other resources might increase agreement between experts, and future research could consider this. Any measure producing a greater agreement between raters of Internet sites could have great benefits to medical and nonmedical users of the Internet alike.

Acknowledgments

The research findings were drawn from a project that is being funded by the Economic and Social Research Council (award number L132251029) under the auspices of its Virtual Society? Programme. Full details of the project can be found on the project Web site at http://www.york.ac.uk/res/vcc.

Conflicts of Interest

There are no conflicts of interest for any of the authors.



References

- 1. Pallen M. Introducing the Internet. BMJ 1995 Nov 25;311(7017):1422-1424 [FREE Full text] [Medline: 96084883]
- 2. Impicciatore P, Pandolfini C, Casella N, Bonati M. Reliability of health information for the public on the World Wide Web: systematic survey of advice on managing fever in children at home. BMJ 1997 Jun 28;314(7098):1875-1879 [FREE Full text] [Medline: 97367429]
- 3. Widman LE, Tong DA. Requests for medical advice from patients and families to health care providers who publish on the World Wide Web. Arch Intern Med 1997 Jan 27;157(2):209-212. [Medline: 97163143] [doi: 10.1001/archinte.157.2.209]
- 4. ; Graphics, Visualization & Usability Center at Georgia Institute of Technology. GVU's 10th WWW user survey. 1998 Oct. URL: http://www.cc.gatech.edu/gvu/user_surveys/survey-1998-10/graphs/use/q109.htm [accessed 2001 Jul 12]
- 5. Fox S, Rainie L, Horrigan J, Lenhart A, Spooner T, Burke M, et al. The online health care revolution: How the web helps Americans take better care of themselves. URL: http://www.pewinternet.org/reports/toc.asp?Report=26 [accessed 2001 Oct 18]
- 6. Taylor H. Explosive growth of "cyberchondriacs" continues. URL: http://www.harrisinteractive.com/harris poll/index. asp?PID=117 [accessed 2002 Jan 14]
- 7. Eysenbach G, Diepgen TL. Towards quality management of medical information on the internet: evaluation, labelling, and filtering of information. BMJ 1998 Nov 28;317(7171):1496-1500 [FREE Full text] [Medline: 99051215]
- 8. Weisbord SD, Soule JB, Kimmel PL. Poison on line--acute renal failure caused by oil of wormwood purchased through the Internet. N Engl J Med 1997 Sep 18;337(12):825-827 [FREE Full text] [Medline: 97429739] [doi: 10.1056/NEJM199709183371205]
- 9. Gustafson DH, Robinson TN, Ansley D, Adler L, Brennan PF. Consumers and evaluation of interactive health communication applications. The Science Panel on Interactive Communication and Health. Am J Prev Med 1999 Jan;16(1):23-29. [Medline: 99111922]
- 10. Eysenbach G, Sa ER, Diepgen TL. Cybermedicine. Interview by Clare Thompson. BMJ 1999 Nov 13;319(7220):1294 [FREE Full text] [Medline: 20025693]
- 11. Sandvik H. Health information and interaction on the internet: a survey of female urinary incontinence. BMJ 1999 Jul 3;319(7201):29-32 [FREE Full text] [PMC: 10390457] [Medline: 99321601]
- 12. Whatling P. Having non-medical readers of papers on internet will enhance peer review. BMJ 1999 Apr 24;318(7191):1144-1145. [Medline: 99233918]
- 13. Siegel S, Castellan NJ Jr. Nonparametric Statistics for the Behavioral Sciences, 2nd edition. New York: McGraw-Hill Humanities/Social Sciences/Languages; Jan 1, 1988.
- 14. Maclure M, Willett WC. Misinterpretation and misuse of the kappa statistic. Am J Epidemiol 1987 Aug;126(2):161-169. [Medline: 87267519]
- 15. Landis JR, Koch GG. The measurement of observer agreement for categorical data. Biometrics 1977 Mar;33(1):159-174. [Medline: 77135196]
- 16. Byrt T, Bishop J, Carlin JB. Bias, prevalence and kappa. J Clin Epidemiol 1993 May;46(5):423-429. [Medline: 93274301] [doi: 10.1016/0895-4356(93)90018-V]
- 17. Brown JD. (1999). Relative importance of persons, items, subtests and languages to TOEFL test variance. Language Testing 1999;16(2):216-237. [doi: 10.1191/026553299674908889]
- 18. Uebersax , JS . (1993). Statistical modeling of expert ratings on medical treatment appropriateness. American Statistical Association 1993;88:421-427. Journal of the American Statistical Association 1993(88):421-427.

submitted 17.07.01; peer-reviewed by B Meaney, J Uebersax; comments to author 20.09.01; revised version received 06.12.01; accepted 17.12.01; published 17.01.02.

Please cite as:

Craigie M, Loader B, Burrows R, Muncer S

Reliability of Health Information on the Internet: An Examination of Experts' Ratings

J Med Internet Res 2002;4(1):e2

URL: http://www.jmir.org/2002/1/e2/

doi:10.2196/jmir.4.1.e2

PMID: 11956034

© Mark Craigie, Brian Loader, Roger Burrows, Steven Muncer. Originally published in the Journal of Medical Internet Research (http://www.jmir.org), 17.1.2002. Except where otherwise noted, articles published in the Journal of Medical Internet Research are distributed under the terms of the Creative Commons Attribution License (http://www.creativecommons.org/licenses/by/2.0/), which permits unrestricted use, distribution, and reproduction in any medium, provided the original work is properly cited, including full bibliographic details and the URL (see "please cite as" above), and this statement is included.



Original Paper

A Framework for the Evaluation of Internet-based Diabetes Management

Christian P Mazzi¹, MBA; Michael Kidd², MD

Corresponding Author:

Christian P Mazzi, MBAProfessor and Head Faculty of Medicine The University of Sydney 70A Fullers Rd. Chatswood NSW 2067 Australia

Phone: +61 0404 149326 Email: cmazzi@gmp.usyd.edu.au

Abstract

Background: While still in its infancy, Internet-based diabetes management shows great promise for growth. However, the following aspects must be considered: what are the key metrics for the evaluation of a diabetes management site? how should these sites grow in the future and what services should they offer?

Objectives: To examine the needs of the patient and the health care professional in an Internet-based diabetes management solution and how these needs are translated into services offered.

Methods: An evaluation framework was constructed based on a literature review that identified the requirements for an Internet-based diabetes management solution. The requirements were grouped into 5 categories: Monitoring, Information, Personalization, Communication, and Technology. Two of the market leaders (myDiabetes and LifeMasters) were selected and were evaluated with the framework. The Web sites were evaluated independently by 5 raters using the evaluation framework. All evaluations were performed from November 1, 2001 through December 15, 2001.

Results: The agreement level between raters ranged from 60% to 100%. The multi-rater reliability (kappa) was 0.75 for myDiabetes and 0.65 for LifeMasters, indicating substantial agreement. The results of the evaluations indicate that LifeMasters is a more-complete solution than myDiabetes in all dimensions except Information, where both sites were equivalent. LifeMasters satisfied 32 evaluation criteria while myDiabetes satisfied 24 evaluation criteria, out of a possible 40 in the framework.

Conclusions: The framework is based on the recognition that the management of diabetes via the Internet is based on several integrated dimensions: Monitoring, Information, Personalization, Communication, and Technology. A successful diabetes management system should efficiently integrate all dimensions. The evaluation found that LifeMasters is successful in integrating the health care professional in the management of diabetes and that MyDiabetes is quite effective in providing a communication channel for community creation (however, communication with the health care professional is lacking).

(J Med Internet Res 2002;4(1):e1) doi:10.2196/jmir.4.1.e1

KEYWORDS

Diabetes; Internet; evaluation; therapy; chronic disease management

Introduction

Management of patients with chronic conditions is a long-standing challenge for health care organizations. These conditions include diabetes, chronic heart failure (CHF), chronic obstructive pulmonary disease (COPD), Asthma, HIV/AIDS, and cancer. Patients are required to adopt lifelong exercise, diet, and drug regimens to maintain optimal health and avoid the

complications of the disease. These complications can arise suddenly and be life threatening; therefore, patients with chronic diseases must be monitored constantly [1].

In recent years, Internet-based home telemonitoring systems have become available [2]. These sites leverage the Internet to record, measure, monitor, manage, and deliver health care. These information-technology solutions are creating a link between patient and caregiver that enables patients to supply a



¹Faculty of Medicine, The University of Sydney, Chatswood NSW 2067, Australia

²Department of General Practice, The University of Sydney, Balmain 2041, Sydney, Australia

steady stream of valuable health information to caregivers. For example, diabetics can report their blood glucose readings, thus creating a history of their glucose control, which caregivers can use to evaluate the impact of a therapy (eg, short acting insulin) or the need for a different one [1]. Conversely, caregivers have the ability to provide their patients with crucial information and feedback on the management of their disease. For example, patients can be notified about screening appointments for the complications of diabetes. Therefore, patients benefit from an improved control and understanding of the disease; the ability to self-monitor from home reduces the burden of the disease. These solutions have resulted in dramatic improvements in disease management as measured by hospitalizations [1] and in an overall reduction in costs [3]. Further, patients report higher levels of satisfaction and better control of their conditions [4].

Diabetes is a chronic disease that affects 30 million people worldwide [5] and is the seventh leading cause of death in the United States [6]. The total annual economic cost of diabetes in 1997 was estimated to be US \$98 billion. That includes US \$44 billion in direct medical and treatment costs and US \$54 billion for indirect costs attributed to disability and humanity [7] and a significant intrusion in the life of an individual. In managing diabetes, success is measured by positive change in prognostic indicators and outcomes. Below is a list of measurement criteria used in diabetes management [8,9,10].

- Greater patient self-efficacy
- Greater satisfaction with care, continuity, provider, quality of health outcome
- Decreased HbA _{1c}and blood glucose levels
- Improved diet and body weight control
- · Lowered cholesterol
- Lowered perception of diabetes intrusiveness
- Improved quality of life
- Less depression
- Decreased incidence of diabetic complications.

Primarily, diabetes must be managed by the patient because it requires adherence to stringent dietary, physical, and medical regimes [8]. Internet-based diabetes management systems have the potential of reducing the burden of disease both to the patient and to the health care system. A recent study found that a high proportion of patients are willing to use Internet resources in the management of their disease [9]. The driving forces behind the proliferation of technology for disease management is the patients' demands to get real-time help, get real-time information, and keep in contact with their physician [1]. Not surprisingly, several diabetes-specific sites have recently appeared [10], including myDiabetes, Health Hero Network, LifeChart, LifeMasters, and Medifor.

The purpose of this paper is to review the patient's and the health care professional's needs in an Internet-based diabetes management solution and to examine how these needs are addressed in practice. An evaluation framework was constructed by grouping the requirements of an Internet-based diabetes management solution into 5 categories: Monitoring, Information, Personalization, Communication, and Technology. Two of the

market leaders (myDiabetes and LifeMasters) were selected and evaluated to illustrate the use of the framework.

Methods

A literature search was conducted on medical databases (Medline, Pre-Medline, EMBASE, Cochrane, and PubMed) and a nonmedical database (Expanded Academic ASAP). The articles were identified by *diabetes*, *chronic disease*, *internet*, and *technology*. The searches were based on the following *AND* combinations of these keywords.

- diabetes AND internet
- diabetes AND technology
- chronic disease AND internet
- chronic disease AND technology

The exact search methodology differed among databases due to differences in their user interfaces. The methodology for each database is summarized in Table 1.

The abstracts of the articles retrieved by the searches were screened for relevance by the authors. The relevant articles were reviewed in order to compile a comprehensive list of requirements for an Internet-based diabetes management solution. These requirements were identified on the following basis:

- No interdependence between requirements
- Requirements can be assessed as present or not present
- Equal implementation effort required to satisfy the requirements.

The implementation effort was quantified by the number of Use Cases as defined by the Universal Modeling Language (UML) [11,12]. The number of Use Cases ranged from 1 to 3 for each requirement. For example, the requirement defined as *User defined parameter-Patient* allows patients to define which health parameter they wish to monitor. This functionality requires 3 Use Cases: *Identify User,Retrieve Parameters*, and *Save Parameters*.

The requirements for Internet-based diabetes management were compiled into the criteria of an evaluation framework. The evaluation criteria were grouped into 5 categories: Monitoring, Information, Personalization, Communication, and Technology. The evaluation framework is presented in Table 2 and the evaluation criteria are discussed in detail in the "Evaluation Criteria" section of the "Results" section.

To illustrate the use of the evaluation framework, we have applied it to 2 existing Internet-based diabetes management systems: my Diabetes (www.myDiabetes.com) and LifeMasters (www.lifemasters.com). These 2 sites were selected because they were first movers in the arena of Internet-based diabetes management. MyDiabetes.com was one of the first sites going live in July 1999, shortly followed by LifeMasters.com in October 1999.

The sites were evaluated from November 1, 2001 through December 15, 2001. The evaluations were performed by 5 independent evaluators who were not aware of each other's ratings. All evaluators are computer literate and are familiar



with the use of the Internet. The evaluators included a physician, 3 diabetic patients, and one author [CM]. All the evaluators registered separately with both sites (registration was free). Each evaluator was given a detailed description of the evaluation criteria, as described in the "Results" section, and Table 2, which describes the framework. The evaluators were also given an evaluation form to fill out (effectively Table 3 without results). For each criterion, the evaluators rated the sites as *Yes* if the criterion was satisfied or *No* if it was not satisfied. The evaluations were not supervised.

Figure 1 and Figure 2 are screen shots of the entry forms for the daily glucose measurements forms at myDiabetes and LifeMasters respectively. This basic function of diabetes monitoring requires the user to input his or her blood glucose levels and the time of the readings. The data is stored, effectively creating a log of the glucose control of the patient. LifeMasters records glucose levels based on relative times such as *Bedtime* and asks for symptoms of high and low blood glucose as well as diabetic complications. Mydiabetes records the exact time of the blood glucose measurement but does not screen for any symptoms; this is done in another section of the site.

Table 1. Search methodologies for databases

Database	Search Methodology
Medline (1966 to October week 5, 2001)	AND 1. diabetes 2. chronic disease 3. internet 4. technology 5. 1 and 3 6. 1 and 4 7. 2 and 3 8. 2 and 4
	The 4 terms were searched separately by entering the search string, exploding the subject, and selecting all subheadings. The search results were combined using the AND condition. The search history is described below: diabetes chronic disease internet technology 1 and 3 1 and 4 2 and 3 2 and 4
Cochrane and Pre-Medline	AND 1. diabetes 2. chronic disease 3. internet 4. technology 5. 1 and 3 6. 1 and 4 7. 2 and 3 8. 2 and 4
	The 4 terms were searched separately. The search results were combined using the AND condition. The search history is described below: diabetes chronic disease internet technology 1 and 3 1 and 4 2 and 3 2 and 4
EMBASE (via ScienceDirect), Expanded Academic ASAP, PubMed	 AND All Fields All Years diabetes AND internet diabetes AND technology chronic disease AND internet chronic disease AND technology
	The terms were searched in combination using the AND condition. The terms were searched in All Fields and for All Years indexed. diabetes AND internet diabetes AND technology chronic disease AND internet chronic disease AND technology

 $\textbf{Figure 1.} \ \ \textbf{The myDiabetes entry form for the daily glucose measurements}$



Figure 2. The LifeMasters entry form for the daily glucose measurements





Table 2. Evaluation framework

Evaluation Criteria	Description
Monitoring	
User defined parameters	
Health care worker	Health care professionals can specify the parameters to monitor
Patient	Patients can specify the parameters to monitor
User defined parameter ranges	
Health care worker	Health care professionals can specify the normal ranges for monitored parameters
Patient	normal ranges for monitored parameters
Automated data collection	Vital data can be downloaded directly from the measurement device (eg, Glucometer)
Alert algorithms to avoid false alarms	
Entry validation	Validation that patient data is not the result of mistyping (eg, Realistic glucose levels)
Screening of symptoms	Determine if changes in vital data is associated to symptoms indicative of an emergency
Patient involvement in alert	Involving the patient in the decision to notify a health care professional
Multidisciplinary approach	
Multiple aspects of disease management monitored	The monitoring is based on a multidisciplinary approach to diabetes
Physical	Monitoring of physical parameters (blood glucose, weight, blood pressure, etc.)
Social	Monitoring of the social aspects of diabetes (stigma, dieting, etc.)
Psychological	Monitoring of psychological aspects of diabetes (depression, loss of motivation, etc.)
Patient access to multiple specialists	Allowing for communication to multiple experts (dietitians, endocrinologists, etc.)
Proactive outreach	
Notification to patients	medications, health care appointments, etc
Notifications to health care professionals	are reminded of screening test and visits
Feedback	
Retrieve and review medical information	Patients can retrieve their medical data to monitor their progress (tabular or graphical format)
Regular Feedback	control of diabetes is administered and stored
Information	
Quality of information	site should conform to an accepted level of standards
Pull	
Navigation	Navigation should be based on a logical categorization of data
Search	Search Functionality availability
Push	
Notifications	The system should notify its users of newly available information of interest based on their profile (eg. New research)
Newsletter subscription	Users can subscribe to a specific newsletter that is delivered via e-mail of Web browser
Personalization	
Assessment and feedback	diabetes should be assessed using standard evaluation tools
Collaborative goal setting	management should be clearly specified
Identification of barriers and supports	Using questionnaires to determine each patient's barrier and the appropriate support measures
Follow-up support	Re-iteration of support measures
Construction of personalized management plan	Tailored management plan as a central feature of the site (can be represented as schedules)
Modification of management plan	The ability for users to modify their plans



Evaluation Criteria	Description	
Communication		
Health professional- patient		
Synchronous	A channel for one-to-one synchronous communication (eg, videoconferencing)	
Asynchronous	A channel for one-to-one asynchronous communication (eg, secure email)	
Indirect	Technical representation of the health care professional	
Community creation		
Chat rooms	Synchronous many-to-many communication channels	
Newsgroups / Forums	Asynchronous many-to-many communication channels	
Expert moderation	Communication channels are based on the dialogue with an expert	
Technology		
Security		
Authentication	Identification of users (usually username/password)	
Encryption	Data transmission security level (eg, 128-bit)	
Usability and user-acceptance	Evaluation of usability and user-acceptance (achieved with questionnaires, usage monitoring etc.)	
Reliability and availability	Service should be available at all times	
Open architecture	on open standard technologies	

Statistical Analysis

Cohen's multi-rater kappa [13,14] was used to evaluate the agreement between raters for the evaluation framework as a whole. The multi-rater kappa was calculated with SPSS statistical software using the mkappasc procedure.

Results

Evaluation Criteria

In this section, we describe in detail the evaluation criteria presented in Table 2.

Monitoring

Successful patient monitoring is reliant on efficiently extracting the relevant information from a patient without excessive intrusiveness to both patient and health care professional. Several parameters can be monitored; some examples are blood glucose, weight, blood pressure, diet, foot care, smoking, and nutrition [4,15,16]. Health care professionals should be able to designate which parameters they want to monitor and specify the ranges for each patient. The health care professional should be able to indicate which course of action the system should take if the readings are outside the ranges (eg, notification, triage).

Patients should also be able to designate parameters in an effort to improve self-management and goal setting (addressed in the "Personalization" section of "Evaluation Criteria") [17]; these, however, should be in addition to - and clearly differentiated from - the parameters specified by the health care professional. Patient-designated parameters should not be shared with the health care professional unless the patient desires that they be shared.

The degree of intrusiveness is a fundamental consideration when designing a diabetes management system. A major problem with many disease-management programs using information technology is that they try to collect too much data too often [1]. The desire to collect as much data as possible must be balanced with the disruption it may cause in a patient's life [4]. Successful strategies to reduce intrusiveness are based on automatic data gathering such as Glucometers that transmit glucose readings via the Internet and the use of simplified questionnaires for triage and screening. Intrusiveness to the health care provider is also an important consideration. If systems were designed to send alerts each time a patient's blood sugar readings are outside the normal parameters, the result would be many false alarms. Therefore, systems must have processes in place designed to not overwhelm health care professionals. These processes include entry validation, screening with the use of questionnaires, and patient involvement in the decision to launch an alert [1].

Effective patient monitoring is not limited to the collection of health data, it also requires a multidisciplinary approach, proactive outreach, and feedback.

Multidisciplinary Approach

The management of diabetes spans multiple medical specialties as evidenced by the use of multidisciplinary diabetes management teams. For example, an endocrinologist will manage medications and glucose levels, a dietitian will design an appropriate diet, and a psychologist will manage the mental aspect of dealing with diabetes. Internet-based diabetes management programs should be based on a multidisciplinary teamwork. This element consistently appears in successful chronic-disease management systems [18]. Patients should have the ability to interact with multiple specialists to manage each facet of their disease and the Internet can provide a



communication channel to enhance this interaction. Successful evaluation tools have been created to effectively measure diabetes management outcomes along multiple dimensions (medical, social, psychological, etc.). Some examples of these tools are the Diabetes Quality of Life Measure (DQOL) developed for use in the Diabetes Control and Complications Trial (DCCT) [19] and the SF-36 [20].

Proactive Outreach

Proactive outreach and patient tracking are critical success factors for an Internet-based diabetes management system. Proactive outreach consists of notifications sent to patients to take their medication, visit the health care professional, or simply exercise once a day. The benefit of a proactive approach is well documented in the management of other chronic diseases such as chronic heart failure, where increased compliance and monitoring have resulted in a decrease in the number of hospitalizations for cardiovascular diagnoses and hospital days were reduced from 0.6 to 0.2 (P = .09) per patient per year [21]. Proactive outreach also applies to health care professionals. Reminders to physicians of routine testing for patients can be implemented in an Internet-based diabetes management system. A study determined that the use of a diabetes management system increases the likelihood of physicians ordering lipid-profile testing (19%) and retinal exams for their patients [22].

Feedback

The role of the patient has become central in the management of chronic disease; therefore, monitoring must integrate the patient [22]. A crucial aspect of patient integration is feedback. Patients must have the ability to review their medical data at anytime. On-line graphical tools can allow patients to visualize their medical information in much the same way a physician would. Feedback also provides a valuable motivational tool that improves compliance [1] and system usage, both of which are linked to an improved outcome in diabetes management [23].

Information

The Internet has always served as a source of health information; 70 million of the 110 million American Internet users have searched the Web for health information in the past year. Currently they can choose from 20,000 health care sites with 1,500 more coming on-line each month [24]. A successful Internet-based diabetes management system should be a source of quality information for the patients who use it. The quality of information on the Internet is a source of great debate. The low barriers to publication on the Internet result in the presence of vast amounts of low-quality and inaccurate information. This misinformation or information that is out of date has the potential of misleading and even harming patients. Consequently, independent agencies such as the Health on the Net Foundation [25] were created to certify the content of medical information on the Internet. Information delivery is based on 2 models: pull and push.

Pull Model

The pull model relies on the patient retrieving the information he or she seeks. Two pathways are provided to this end. The patient can retrieve documents by navigating through the Web site or can retrieve information with a search engine.

Navigation requires a clearly-defined information structure. This is effectively implemented with a hierarchical structure that users can follow to retrieve information of increasing level of detail. Navigation should be facilitated by a clear on-screen indication of the user's location in the information hierarchy.

Search engines allow users to search for documents based on keywords. Search engine technology is capable of cataloguing documents based on several criteria. In its simplest form, documents will be catalogued based on their text. Therefore, a search will yield all the documents containing the word that was searched for. However, a successful implementation of a search engine will categorize documents based on several criteria such as topic, author, date, and relevance. Users can then use these criteria to refine their searches.

Push Model

The push model involves presenting the information to the patient who has opted to receive it. Relevant information could include new research or newly-released drugs for patients who have specified an interest. Interest can be formally expressed by the patient or can be inferred by the system in an effort to personalize the service (see the "Personalization" section of "Evaluation Criteria").

Information delivery in the push model can be implemented in several ways. Patients can be presented with the relevant information upon logging into the system. Alternatively, technologies such as mobile phones and pagers can be used for delivery. A successful Internet-based management system will implement both models of information delivery.

Personalization

Self-management Plan

The management of any chronic disease must be personalized to the individuals, as they are ultimately responsible for its success. Consequently, an Internet-based diabetes management system must allow patients to tailor the intervention to their specific needs. Patients benefit from a proactive approach to their management (in which they are not told what to do) and gain a valuable insight into the management options that may be available to them [17]. Patient involvement and contribution to disease management has demonstrated improved results and compliance [26].

The comprehensive management of diabetes can be based on several models. It is not the purpose of this paper to discuss these management models but rather their successful implementation as Internet-based diabetes management systems. One such model [17] (multilevel social-ecological model for self-management and support for behavior change) was implemented as a physical-activity intervention study [17]. This model is based on the creation of a *personal action plan* that is the result of both the patient's and health professional's requirements [27]. The creation of a personal action plan can be expressed as these self-management action steps: assessment and feedback, collaborative goal setting, identification of barriers and supports, individualized problem solving, follow-up support,



and construction of a personal action plan. Glasgow and Bull have identified the strengths and limitations of interactive technologies such as the Internet for Self-Management Action Steps [17]. Nonetheless, a successful implementation of an Internet-based diabetes management system should provide the patient with the ability to navigate through each action step towards the creation of a personal action plan or the equivalent (depending on the disease-management model used).

Language and Ethnicity

Piette et al [28] demonstrated that an Automated Telephone Disease Management (ATDM) system produced positive results with an ethnically-diverse diabetic-patient population. Internet-based diabetes systems can reach different ethnicities by offering their services in multiple languages. In some groups where language may be a barrier to medical care, such systems may provide substantial benefits.

Inevitably, this opens the discussion of Internet demographics splitting patients between *haves* and *have-nots*. This is particularly relevant for type II Diabetes where some minority groups are disproportionately affected and have limited access to the Internet. However, the report from the National Telecommunications and Information Administration indicates a rapid change in Internet demographics that is reflective of the general population of the United States [29].

Communication

Communication Between Health Professional and Patient

Most efforts in health care technology focus on assisting the doctor in diagnosing and treating a disease. This approach tends to omit a key component of the health care cycle: the patient. The new trend in medicine favors the inclusion of the patient as an integral part of the healing process. A review of 22 studies by Stewart et al [30] indicated a positive effect of communication on actual patient health outcome such as pain, recovery from symptom, anxiety, functional status, and physiologic measures of blood pressure and blood glucose.

An Internet-based diabetes management system must be a channel of communication between patients and their health care providers. The communication system can follow 3 models: synchronous, asynchronous, and indirect. Synchronous communication allows the patient and health care provider to communicate directly by using teleconferencing videoconferencing. Traditionally, these services were in the realm of telemedicine [31] where specific technical equipment was installed to allow the communication to happen. However, the advent of multimedia on the Internet does allow for real-time voice-based and image-based communication. Although at its first steps, synchronous communication can be a valuable part of an Internet-based diabetes management system. Equally, the asynchronous communication model is a crucial part of a management system. Simple solutions such as secure text communication between patient and health care provider can be of great benefit in the management of diabetes. A study at the University of Pittsburgh describes a model of asynchronous communication between doctors and patients that reduced some of the differences in communication in terms of expectations,

vocabulary used, and other factors [32]. This study was based on a communication system that allowed patients to familiarize themselves with the relevant domain terms at their own pace. The system also allowed physicians to request more information of patients while providing contextual information. This allowed patients to understand the underlying reasons for the questions.

Lastly, the indirect communication model is based on the concept of representation of the health care professional by technology. Such solutions have been implemented using software agents, a form of artificial intelligence that interacts with its environment and reacts to changes. In this case, the agent can interact with the patient and carry out a basic dialogue - and functions as information search and triage [33]. While still experimental, the use of indirect communication in Internet-based diabetes care shows great potential.

Community Creation

Community creation is based on a many-to-many communication channel compared with the one-to-one communication that occurs between health care professional and patient. Community support is a fundamental aspect of self-management of disease. Diabetes patients benefit from discussing topics that concern management of the disease, anxiety as to what the future holds, and interpersonal and social relationships.

The Internet can enable the creation of communities based on the same models of synchronous and asynchronous communication models. One study followed a diabetes chat room for 21 months and found that 79% of all respondents rated participation in the chat as having a positive effect on coping with diabetes [34]. Another study established a chat room for adolescents affected by diabetes and moderated by a diabetologist [35]. The results indicated a decrease in HbA _{1c}and an improved capacity for self-management. Anonymity undoubtedly favors a greater freedom of expression of individual problems. Community creation and maintenance should be an integral part of any Internet-based management systems. The implementation can be as synchronous chat rooms or as newsgroups where users communicate asynchronously by posting their comments. Further, experts can moderate chat rooms.

Technology

The complex network of human and machine relations involved in managing diabetes via an Internet-based system has strong implications for the design of such a service.

Security

One of the main concerns with any medical informatics solution is security and privacy of the data. The success of any Internet-based diabetes management system is reliant on the user's trust that the user's data is secure, private, and confidential. This is possible with the recent availability of strong cryptographic tools used for 2 main purposes: authentication and encryption [23].

Authentication

Identification of users is a crucial step in gaining access to the system. Users are granted access to data based on their security



profile. For example, only the treating physician can modify a specific patient's blood glucose ranges. Therefore, authentication is both the identification of a user (usually with a combination of username and password) and the enforcement of the security profile. Naturally, user identification is required for more-advanced functions like personalization as mentioned earlier.

Encryption

All data transmitted between a patient and the system must be secure. Several encryption algorithms exist, with different strengths and speeds. Generally speaking, most Web servers can establish secure communication links using Netscape's Secure Socket Layer (SSL), which is de facto the Internet standard. Recently, 128-bit encryption has been made available worldwide. Any transmission of patient data should be encrypted at the highest level.

Usability and User Acceptance

Testing usability and user acceptance is a critical part of any computerized system and should be a continuous process during the life of the system. Typically, evaluation instruments have consisted of on-line questionnaires, on-line commenting (e-mail), telephone interviews, video-based testing, and tracking of system usage [36].

Many physicians believe that the key success factor in managing diabetes is simplicity [1]. Consequently, the implementation of an Internet-based diabetes management system should strive towards simplicity for both patient and health care professional. Internet technologies can be a great supplement but if the implementation is not user-friendly, it can become a real barrier [1]. Although the technology has enormous potential, developers should not lose sight of the real purpose of these systems: to collect small amounts of data rapidly and efficiently. Therefore, an Internet-based diabetes management system will only be successful if implemented with a simple user interface used to collect the minimum amount of data from the patient (thus reducing its intrusiveness).

Reliability and Availability

One of the great advantages of the Internet is that it allows users to access systems anytime and from almost anywhere. This results in a need for systems to always be operational, that is, without downtime. Zero downtime (or close to it) requires fault-tolerant systems. Several technical solutions exist both at the software and hardware level. It is outside the scope of this paper to examine all the solutions; however, it is reasonable to expect an Internet-based diabetes management system to not require downtime for maintenance and to have a fault-tolerant hosting environment.

Open Platform

Open technologies are based on nonproprietary standards; therefore, a system can be built using technologies from multiple vendors. This is particularly useful for future expansions or medications to accommodate for increased scalability and functionality requirements. An Internet-based diabetes management system should be based on an open platform, particularly for data exchange. Open standards for data representation such as the eXtensible Markup Language (XML) are being adopted by multiple industries. Consequently, a system built using XML will be able to interface with multiple systems and devices. The same system could deliver its services via multiple devices (Internet, mobile phone, handheld computer, etc.) effectively making the Internet open platform the standard.

Evaluation of 2 Existing Services

To illustrate the use of the evaluation framework, we have applied it to 2 existing Internet-based diabetes management systems: my Diabetes (www.myDiabetes.com) and LifeMasters (www.lifemasters.com).

To produce an overall evaluation, a criterion was considered satisfactory if the majority of the raters evaluated it positively (Yes rating). The results of the evaluations were numerically converted by assigning a value of 1 to all positive (Yes) ratings and a value of 0 to all negative (No) ratings. The results of all the evaluations are compiled in Table 3. The agreement level is reported for each individual criterion. This was calculated by dividing the number of ratings consistent with the overall rating (the majority) by the number of raters. For example, if a criterion was rated satisfactory or unsatisfactory by 4 out of the 5 raters, the criterion has an agreement level of 80% (4/5).

The technology criteria registered the lowest agreement (60%-80%). The different levels of technical expertise of the evaluators may explain this difference. The Personalization criteria also showed lower levels of agreement between evaluators. This is due to the different interpretations of the criteria between evaluators. Personalization remains a difficult dimension to quantify and evaluate. The quality-of-information agreement levels were also low (60%-80%). Both sites displayed the HON code logo and stated that they subscribed to the HONCode principles. However, neither site was HON registered, although - as of December 14, 2001 - LifeMasters was under review process.

The multi-rater kappa for myDiabetes was 0.75 and for LifeMasters was 0.65, indicating a substantial level of agreement as defined by Landis and Koch [37]. There was an important difference between the kappa of MyDiabetes and the kappa of LifeMasters. Further testing is required to clarify the reasons for the difference.



 Table 3. Evaluation Examples

Evaluation Criteria	myDiabetes.com (Agreement Level)	LifeMasters.com (Agreement Level)
Monitoring		
User defined parameters		
Health care worker	No (100%)	Yes (100%)
Patient	Yes (100%)	Yes (100%)
User defined parameter ranges		
Health care worker	No (100%)	Yes (100%)
Patient	Yes (100%)	Yes (100%)
Automated data collection	No (100%)	No (100%)
Alert algorithms to avoid false alarms		
Entry validation	Yes (80%)	Yes (100%)
Screening of symptoms	Yes (100%)	Yes (100%)
Patient involvement in alert	No (100%)	No (100%)
Multidisciplinary approach		
Multiple aspects of disease management moni- tored		
Physical	Yes (100%)	Yes (100%)
Social	Yes (100%). Uses DQOL*	Yes (80%). Uses SF-36
Psychological	Yes (100%). Uses DQOL	Yes (80%). Uses SF-36
Patient access to multiple specialists	No (100%)	Yes (80%)
Proactive outreach		
Notification to patients	Yes (100%)	Yes (100%)
Notifications to health care professionals	No (100%)	Yes (100%)
Feedback		
Retrieve and review medical information	Yes (100%)	Yes (100%)
Regular feedback	Yes (80%)	Yes (80%)
Information		
Quality of information	Yes (80%). Uses HON	Yes (60%). Uses HON
Pull		
Navigation	Yes (80%). Categorized	Yes (80%). Categorized
Search	Yes (100%)	Yes (100%)
Push		
Notifications	Yes (100%)	Yes (100%)
Newsletter subscription	No (100%)	No (100%)
Personalization		
Assessment and feedback	Yes (80%)	Yes (100%)
Collaborative goal setting	No (100%)	No (80%)
Identification of barriers and supports	No (100%)	Yes (80%)
Follow-up support	No (100%)	Yes (80%)
Construction of personalized management plan	Yes (80%)	Yes (80%)
Modification of management plan	Yes (100%)	Yes (100%)
Web site personalization	Yes (100%)	Yes (100%)
Language and ethnicity	No (100%)	No (100%)

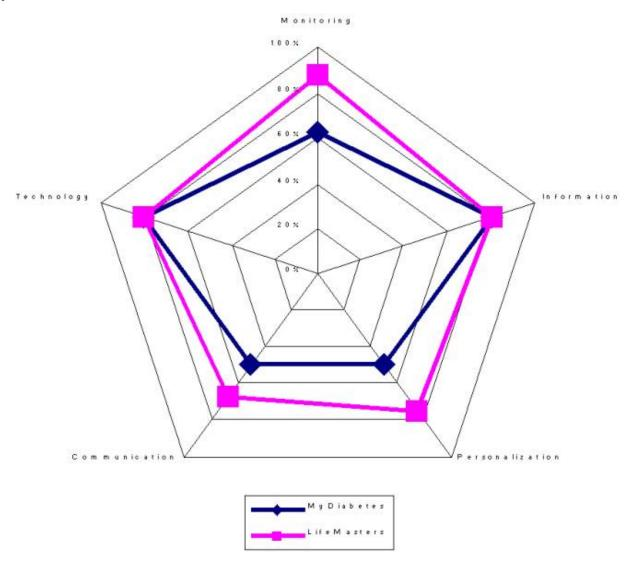


Evaluation Criteria	myDiabetes.com (Agreement Level)	LifeMasters.com (Agreement Level)
Communication		
Health professional - patient		
Synchronous	No (100%)	Yes (80%)
Asynchronous	No (100%)	Yes (80%)
Indirect	No (100%)	No (100%)
Community creation		
Chat rooms	Yes (100%)	No (100%)
Newsgroups / Forums	Yes (100%)	Yes (100%)
Expert moderation	Yes (80%)	Yes (80%)
Technology		
Security		
Authentication	Yes (100%). User and Password	Yes (100%). User and Password
Encryption	Yes (100%). 128-bit	Yes (100%). 128-bit
Usability and user acceptance	Yes (60%). Tested with forums	No (80%). Not actively tested
Reliability and availability	Netscape compatible	Netscape compatible
Open architecture	No (60%). IIS and ASP	No (60%). IIS and ASP
Total Positive Results	25 out of 40	32 out of 40

^{*} DQOL = Diabetes Quality of Life Measure



Figure 3. Evaluation of myDiabetes.com and LifeMasters.com. The value of each axis is normalized by conversion to a percentage of the maximum score



Graphical Representation

We believe that a graphical representation of the evaluation results is particularly useful for comparing 2 systems and for determining in which direction the systems should expand their services. To this purpose, a radar graph with the 5 axes representing the 5 dimensions of Monitoring, Information, Personalization, Communication, and Technology is a useful representation. The value of each axis is normalized by conversion to a percentage of the maximum score. The evaluation of myDiabetes.com and LifeMasters.com is represented in Figure 3.

The results of the evaluation indicate that LifeMasters is a more-complete solution than myDiabetes in all dimensions except Information, where both sites were equivalent. This is primarily due to LifeMaster's inclusion of the health care professional in the disease-management cycle. On the other hand, myDiabetes is uniquely interfaced with the patient and is quite good in providing a communication channel for community creation, however, communication with health care professional is lacking, hence the lower score than LifeMasters.

Discussion

The Internet will undoubtedly change the way we deliver health care services. Chronic disease management, which accounts for 60% of the U.S. medical care costs [38], is a desirable target for the efficiencies of the Internet. Chronic-disease management on the Internet is estimated to have a market potential of US \$700 billion [24]. Already we are seeing several Internet-based chronic-disease-management sites arising; however, there is little evidence as to how these solutions are answering the needs of the consumer (the patient).

Consumer health informatics research greatly contributes to the health care sector by attempting to systematize and codify consumer's needs, values, and preferences and by trying to build and evaluate information systems that interact directly with consumers and patients [39]. In this paper, we have attempted to catalogue the critical success factors for an Internet-based diabetes management system based on the available literature and the authors' experience. The result is a first step towards a comprehensive evaluation framework. The framework is based on the recognition that the management of diabetes via the



Internet is based on several integrated dimensions, namely, Monitoring, Information, Personalization, Communication, and Technology. A successful diabetes management system should efficiently integrate all dimensions. Therefore, the framework provides a model for evaluation and, more importantly, for strategic growth planning for existing sites. For example, a site that is deficient in the communication dimension may enhance its offerings by adding a synchronous chat room.

This paper reports an initial evaluation of 2 sites. The results indicate a high-level inter-rater agreement as measured by Cohen's multi-rater kappa. However, this is based on a small sample of evaluations (5). Future research should focus on validation of the framework by consistency between larger samples of raters and on correlation with the success of the multiple sites available today. Key metrics for success include the number of enrolled patients; length of time managed; clinical, economic, and quality-of-life outcomes; and patient-satisfaction measures [24].

Conflicts of Interest

None declared.

References

- 1. Gillespie G. Deploying an I.T. cure for chronic diseases. Health Data Manag 2000 Jul;8(7):68-70, 72, 74. [Medline: 20478803]
- 2. Cai J, Johnson S, Hripcsak G. Generic data modeling for home telemonitoring of chronically ill patients. Proc AMIA Symp 2000:116-120 [FREE Full text] [Medline: 21027330]
- 3. Darves B. Web-enabled disease management program saves big bucks. Apr 17, 200. URL: http://www.lifemasters.com/corporate/abou/newsWebMdApril2001.asp [accessed 2001 Oct 25]
- 4. Hagland M. Managing diseases by managing IT. Health Manag Technol 1998 Jun;19(7):18-20, 22, 24-5. [Medline: 98335478]
- 5. Kumar P, Clark M, editors. Clinical Medicine. London: W B Saunders Co; Dec 1, 1998:978-998.
- 6. Cotran R, Kumar V, Collins T. Robbins Pathologic Basis of Disease. Phildelphia: W. B. Saunders; 1998.
- 7. ; American Diabetes Association. Direct and indirect costs of diabetes. URL: http://www.diabetes.org/main/info/facts/impact/default2.jsp [accessed 2001 Aug 30]
- 8. Tattersall RB. In: Gale EAM, editor. Diabetes: Clinical Management. Edinburgh: Churchill Livingstone; May 1, 1990.
- 9. Feil EG, Glasgow RE, Boles S, Mckay HG. Who participates in Internet-based self-management programs? A study among novice computer users in a primary care setting. Diabetes Educ 2000 Oct;26(5):806-811. [Medline: 21021526]
- 10. Mckenna MK. E-Health and the practicing physician. Medscape TechMed [serial on-line]. 2001. URL: http://www.medscape.com/medscape/TechMed/journal/2001/v01.n01/mtm0709.02.mcke/mtm0709.02.mcke-01.html [accessed 2001 Aug 30]
- 11. Jacobson I, Griss M, Jonsson P. Software Reuse: Architecture, Process and Organization for Business Success. Reading, MA: Addison-Wesley Professional; May 22, 1997.
- 12. Jacobson I, Booch G, Rumbaugh J. The Unified Software Development Process. Philadelphia: Addison-Wesley Professional; Feb 4, 1999.
- 13. Carletta J. Assessing agreement on classification tasks: the Kappa statistic. Computational Linguistics 1996;22(2):249-254 [FREE Full text]
- 14. Siegel S, Castellan NJ. Nonparametric Statistics for The Behavioral Sciences, 2nd edition. New York: McGraw-Hill Humanities/Social Sciences/Languages; Jan 1, 1988.
- 15. Piette JD, Weinberger M, Kraemer FB, Mcphee SJ. Impact of automated calls with nurse follow-up on diabetes treatment outcomes in a Department of Veterans Affairs Health Care System: a randomized controlled trial. Diabetes Care 2001 Feb;24(2):202-208 [FREE Full text] [Medline: 21081568]
- 16. Mckay HG, Feil EG, Glasgow RE, Brown JE. Feasibility and use of an Internet support service for diabetes self-management. Diabetes Educ 1998 Apr;24(2):174-179. [Medline: 98216194]
- 17. Mckay HG, King D, Eakin EG, Seeley JR, Glasgow RE. The diabetes network internet-based physical activity intervention: a randomized pilot study. Diabetes Care 2001 Aug;24(8):1328-1334 [FREE Full text] [Medline: 21365601]
- 18. Boulton AJ. Why bother educating the multi-disciplinary team and the patient--the example of prevention of lower extremity amputation in diabetes. Patient Educ Couns 1995 Sep;26(1-3):183-188. [Medline: 96037481] [doi: 10.1016/0738-3991(95)00746-M]
- 19. ; The Diabetes Control and Complications Trial Research Group. The effect of intensive treatment of diabetes on the development and progression of long-term complications in insulin-dependent diabetes mellitus. N Engl J Med 1993 Sep 30;329(14):977-986 [FREE Full text] [Medline: 93376052] [doi: 10.1056/NEJM199309303291401]
- 20. Ware JE, Sherbourne CD. The MOS 36-item short-form health survey (SF-36). I. Conceptual framework and item selection. Med Care 1992 Jun;30(6):473-483. [Medline: 92278120]



- 21. Shah NB, Der E, Ruggerio C, Heidenreich PA, Massie BM. Prevention of hospitalizations for heart failure with an interactive home monitoring program. LifeMasters . URL: http://www.lifemasters.com/Corporate/clin/carticle.asp#art2 [accessed 2002 Jan 5]
- 22. Baker AM, Lafata JE, Ward RE, Whitehouse F, Divine G. A Web-based diabetes care management support system. Jt Comm J Qual Improv 2001 Apr;27(4):179-190. [Medline: 21190149]
- 23. Zechman D. Realizing your resources. Implementing an enterprise-wide patient monitoring system begins with making the most of what you have. Healthc Inform 2000 Aug;17(8):69-70. [Medline: 20533887]
- 24. Bernard S, Wisnicki HJ. How health information on the Internet is evolving. Ophthalmology Times 2000 Dec 1;25(23):10-14.
- 25. ; Health on the Net Foundation. Home page. URL: http://www.hon.ch [accessed 2001 Oct 29]
- 26. Deber RB, Kraetschmer N, Irvine J. What role do patients wish to play in treatment decision making? Arch Intern Med 1996 Jul 8;156(13):1414-1420. [Medline: 96268174] [doi: 10.1001/archinte.156.13.1414]
- 27. Glasgow RE, Eakin EG. Medical office-based interventions. In: Snoek FJ, Skinner TC, editors. Psychology in Diabetes Care. New York: John Wiley & Sons; 2000:141-168.
- 28. Piette JD, Weinberger M, Mcphee SJ. The effect of automated calls with telephone nurse follow-up on patient-centered outcomes of diabetes care: a randomized, controlled trial. Med Care 2000 Feb;38(2):218-230. [Medline: 20123091] [doi: 10.1097/00005650-200002000-00011]
- 29. ; National Telecommunications and Information Administration. Falling through the net, toward digital inclusion. 2000 Oct. URL: http://www.ntia.doc.gov/ntiahome/fttn00/contents00.html [accessed 2001 Aug 30]
- 30. Stewart M, Brown JB, Boon H, Galajda J, Meredith L, Sangster M. Evidence on patient-doctor communication. Cancer Prev Control 1999 Feb;3(1):25-30. [Medline: 99403997]
- 31. ; American Telemedicine Association. ATA Adopts Telehomecare Clinical Guidelines. URL: http://www.atmeda.org/news/list.html [accessed 2001 Aug 27]
- 32. Buchanan BG, Carenini G, Mittal VO, Moore JD. Designing computer-based frameworks that facilitate doctor--patient collaboration. Artif Intell Med 1998 Feb;12(2):169-191. [Medline: 98179045] [doi: 10.1016/S0933-3657(97)00049-3]
- 33. Mazzi C, Ganguly P, Kidd M. Healthcare applications based on software agents. Medinfo 2001;10(Pt 1):136-140. [Medline: 21490508]
- 34. Zrebiec JF, Jacobson AM. What attracts patients with diabetes to an internet support group? A 21-month longitudinal website study. Diabet Med 2001 Feb;18(2):154-158. [Medline: 21150039] [doi: 10.1046/j.1464-5491.2001.00443.x]
- 35. Iafusco D, Ingenito N, Prisco F. The chatline as a communication and educational tool in adolescents with insulin-dependent diabetes: preliminary observations. Diabetes Care 2000 Dec;23(12):1853 [FREE Full text] [Medline: 21012155]
- 36. Mandl KD, Kohane IS, Brandt AM. Electronic patient-physician communication: problems and promise. Ann Intern Med 1998 Sep 15;129(6):495-500 [FREE Full text] [Medline: 98396847]
- 37. Landis JR, Koch GG. The measurement of observer agreement for categorical data. Biometrics 1977 Mar;33(1):159-174. [Medline: 77135196]
- 38. Kendall DM, Bergenstal RM. Comprehensive management of patients with type 2 diabetes: establishing priorities of care. Am J Manag Care 2001 Aug;7(10 Suppl):S327-S343. [Medline: <u>11519398</u>]
- 39. Eysenbach G. Consumer health informatics. BMJ 2000 Jun 24;320(7251):1713-1716 [FREE Full text] [Medline: 20323060] [doi: 10.1136/bmj.320.7251.1713]

Abbreviations

DQOL: Diabetes Quality of Life Measure **XML:** eXtensible Markup Language

submitted 11.11.01; peer-reviewed by J Mack; comments to author 03.12.01; revised version received 17.12.01; accepted 17.12.01; published 10.01.02.

Please cite as:

Mazzi CP, Kidd M

A Framework for the Evaluation of Internet-based Diabetes Management

J Med Internet Res 2002;4(1):e1

URL: http://www.jmir.org/2002/1/e1/

doi:10.2196/jmir.4.1.e1

PMID: 11956033

© Christian P Mazzi, Michael Kidd. Originally published in the Journal of Medical Internet Research (http://www.jmir.org), 10.1.2002. Except where otherwise noted, articles published in the Journal of Medical Internet Research are distributed under



JOURNAL OF MEDICAL INTERNET RESEARCH

Mazzi & Kidd

the terms of the Creative Commons Attribution License (http://www.creativecommons.org/licenses/by/2.0/), which permits unrestricted use, distribution, and reproduction in any medium, provided the original work is properly cited, including full bibliographic details and the URL (see "please cite as" above), and this statement is included.



Publisher: JMIR Publications 130 Queens Quay East. Toronto, ON, M5A 3Y5 Phone: (+1) 416-583-2040

Email: support@jmir.org



